APPROPRIATIONS REQUEST FOR OPERATIONS

For the Year Ending June 30, 2007



Office of Financial Services

TABLE OF CONTENTS

| Transmittal Letter | Page 1 |
|---|-----------|
| Program Expenditure Summary | |
| Unrestricted Current Funds-Education & General-Form 1 - System | 3 |
| Unrestricted Current Funds-Education & General-Form 1 - West Plains | 4 |
| Unrestricted Education and General by Academic Program - Form 1-A | 5-9 |
| Program Revenue Summary | |
| Restricted and Unrestricted Current Fund - Form 2 | 11 |
| Personal Services Detail - Form 3 | |
| Institutional Summary | 13 |
| Instruction | 14 |
| Research | 15 |
| Public Service | 16 |
| Academic Support | 17 |
| Student Services | 18 |
| Institutional Support | 19 |
| Operation and Maintenance of Plant | 20 |
| Unrestricted Education and General | |
| Core Budget Request Analysis - Form 4 | 21-31 |
| New Decision Item Analysis - Form 5 | |
| 1. Equitable Per-Student Funding | 33-37 |
| 2. Restoration of Excess Cuts to Higher Education - | |
| Fiscal Year 2002 and 2003 | 39-41 |
| 3. Maintenance of Current Programs - Cost to Continue | 43-45 |



August 28, 2005

Missouri State University is pleased to submit our Appropriations Request for Operations for Fiscal Year 2007. These funds will support the University's long-range plan, *Countdown to the SMSU Centennial, A Long-Range Vision and Six-Year Plan (2000-2006)*.

Our request for appropriation is provided in the form required by the Coordinating Board of Higher Education. To summarize our request, in addition to our FY 2006 core appropriation of \$80,295,971, we are requesting an appropriation of additional state revenues totaling \$14,258,330. A synopsis of the justification of our request is, as follows:

Decision Item 01: Equitable Per Student Funding

We request equitable distribution of state support for higher education per full time equivalent (FTE) student funding among Missouri's comparable four-year higher education institutions.

Missouri State University is currently funded \$529 less per FTE student than the mean of comparable four-year higher education institutions in Missouri. Receiving \$529 more for each of our 15,182 FTE students would result in an increase of \$8 million for Missouri State University. We request you phase in this increase equally over a three year period.

Decision Item 02: Restoration of Excess Cuts to Higher

Education - FY 2003 & 2004

Fewer resources resulted in reduced appropriations to State agencies and institutions of higher education in FY 2003 and 2004. Higher education institutions, which receive 12.66% of General Revenue and Lottery Funds, absorbed 68.2% of the funding reductions. Although FY2006's budget exceeds FY2002's, budget, Higher Education only received restoration of \$23 million of the \$140 million in cuts. We request restoration of higher education funding at the previous level before other allocations are made. We are requesting that you restore these funds over a three year period.

Decision Item 03: Cost to Continue

For Missouri State to continue to provide the same or improved quality of services to our students, we need funds to address increases in the costs of personnel, fringe benefits, supplies, services, equipment and so forth. Conservatively, we have estimated that costs will increase 3 percent for salaries and operating expense, and 6 percent for scholarships. Our equipment request is calculated as 3 percent of replacement value.

Each of our requests contains a basis of support, documentation and calculations. We believe our request is reasonable and reflects a commitment necessary to improve and advance the State of Missouri by developing educated persons.

\$4,317,557

\$2,677,093

\$7,263,680

| | Institution: | Missouri State U | niversity-Systen | n | | | | | | | |
|-----|--|-------------------|------------------|------------------------|----------------------|------------------------|--------------|------------------------|----------------------|------------------------|--------------|
| | | Dr. Michael T. Ni | etzel | | | | | | | | |
| | | President | | | | | | | | | |
| | Phone #: | 417-836-8500 | A 11/2 1 | | | | | | | | |
| | | Audited | Audited | FY 2005 Estimat | | Estimated | Estimated | | ted Unrestricted | Projected | Projected |
| | | Unrestricted | Restricted | Education a | | Unrestricted | Restricted | | and General | Unrestricted | Restricted |
| | EDUCATION AND GENERAL EXPENDITURES | Expenditures | Expenditures | | g Funds | Expenditures | Expenditures | | ng Funds | Expenditures | Expenditures |
| | (EXCLUDE EXPENDITURES ON AUXILIARIES) | FY 2004 | FY 2004 | Personal Service | Expense & Equip. | FY 2005 | FY 2005 | Personal Service | Expense & Equip. | FY 2006 | FY 2006 |
| _ | GENERAL INSTRUCTION | | | | | | | | | | |
| | On-campus instruction for credit | | | 62,902,192 | 12,696,138 | 75,598,330 | | 68,429,631 | | 79,404,674 | |
| | Community Education | | | 621,545 | 875,626 | 1,497,171 | | 761,208 | , , | 1,870,198 | |
| 1.4 | Off-campus instruction for credit | | | 96,868 | 215,555 | 312,423 | | 110,454 | | 395,338 | |
| | TOTAL INSTRUCTION | 71,860,127 | 484,089 | 63,620,605 | 13,787,319 | 77,407,924 | 579,552 | 69,301,293 | 12,368,917 | 81,670,210 | 579,552 |
| | RESEARCH | | | | | | | | | | |
| | Institutes and Research Centers | | | 1,724,751 | 545,988 | 2,270,739 | | 2,049,631 | - 1 | 2,487,187 | |
| 2.2 | Individual or Project Research | | | 382,135 | 184,864 | 566,999 | | 390,420 | | 670,054 | |
| | TOTAL RESEARCH | 2,697,893 | 3,640,092 | 2,106,886 | 730,852 | 2,837,738 | 6,240,084 | 2,440,051 | 717,190 | 3,157,241 | 6,240,083 |
| | PUBLIC SERVICE | | | 0.077.111 | 0.000 | 0.000 577 | | 0.075.151 | 0.000 | 0.000 5 15 | |
| | Community Services | | | 3,277,414 | 3,388,841 | 6,666,255 | | 3,372,461 | 3,236,581 | 6,609,042 | |
| 3.3 | Cooperative Extension Services | 5 400 555 | 1 700 000 | 0.077.000 | 0.000.011 | 0 | 4 070 010 | 0.070 (0) | 0.000 -0.1 | 0 | 1.070.010 |
| | TOTAL PUBLIC SERVICE | 5,403,338 | 1,792,686 | 3,277,414 | 3,388,841 | 6,666,255 | 1,972,813 | 3,372,461 | 3,236,581 | 6,609,042 | 1,972,813 |
| | | | | | 0.045.655 | E 153 555 | | 0.554.555 | 0.010.555 | F 70 / 075 | |
| | Libraries | | | 3,211,910 | 2,245,685 | 5,457,595 | | 3,551,418 | , , | 5,764,956 | |
| | Museums and Galleries | | | 0 | 150 | 150 | | 0 | 150 | 150 | |
| | Educational Media Services | | | 373,481 | 76,721 | 450,202 | | 416,692 | | 472,724 | |
| | Ancillary Support | | | 3,009,797 | 3,266,029 | 6,275,826 | | 2,900,573 | | 4,372,060 | |
| 4.0 | Academic Admin. & Personnel Development | 00.000.045 | 405 740 | 8,741,672 | 1,680,426 | 10,422,098 | 050.004 | 9,719,848 | | 11,837,904 | 050.004 |
| | TOTAL ACADEMIC SUPPORT | 20,209,615 | 135,712 | 15,336,860 | 7,269,011 | 22,605,871 | 253,384 | 16,588,531 | 5,859,263 | 22,447,794 | 253,384 |
| | STUDENT SERVICE | | | 000.004 | 444457 | 054.440 | | 000.040 | 400 775 | 4 05 4 007 | |
| | Student Service Administration | | | 839,991 | 114,157 | 954,148 | | 890,612 | , - | 1,054,387 | |
| | Social and Cultural Development | | | 254,548 | 816,497 | 1,071,045 | | 382,078 | | 1,241,524 | |
| | Counseling and Career Guidance | | | 987,218 | 371,051 | 1,358,269 | | 1,095,790 | 352,575 | 1,448,365 | |
| | Financial Aid Administration Student Health Services | | | 1,177,362 2,018,867 | 177,917 2,351,760 | 1,355,279 4,370,627 | - | 1,282,762 2,200,869 | 255,503 1,790,043 | 1,538,265 3,990,912 | |
| | Intercollegiate Athletics | | | 2,018,867 | 2,351,760 389,953 | 4,370,627 | | 2,200,869 | 328,568 | 679,945 | |
| | Student Admissions and Records | | | 2.113.244 | 685,995 | 2,799,239 | - | 2,332,367 | 748.497 | 3,080,864 | |
| э. | TOTAL STUDENT SERVICE | 12,381,061 | 267,819 | , -, | 4,907,330 | 12,643,273 | 525,495 | | | 13,034,262 | 525,495 |
| | INSTITUTIONAL SUPPORT | 12,301,001 | 207,019 | 7,735,943 | 4,907,330 | 12,043,273 | 525,495 | 0,000,000 | 4,490,407 | 13,034,202 | 525,495 |
| | Executive Management | | | 2,526,481 | 1,008,622 | 3,535,103 | | 1,704,320 | 942,572 | 2,646,892 | |
| | Fiscal Operations | | | 1,968,956 | 1,616,617 | 3,585,573 | | 2,195,563 | , | 2,040,092 | |
| | General Admin. & Logistical Services | | | 7,879,478 | 1,010,017 | 9,037,665 | | 2,195,563 | | 2,956,936 | |
| | Public Relations and Development | | | 2,288,944 | 697,347 | 2,986,291 | | 2,457,289 | | 3,112,210 | |
| 0. | TOTAL INSTITUTIONAL SUPPORT | 15,607,110 | 208,181 | 14,663,859 | 4,480,773 | 19,144,632 | 405,161 | 15,153,728 | , | 20,677,057 | 405,161 |
| | OPERATION AND MAINTENANCE OF PLANT | 13,007,110 | 200,101 | 14,003,039 | 4,400,773 | 13,144,032 | 405,101 | 10,100,720 | 5,525,329 | 20,011,051 | 405,101 |
| | General Physical Plant | | | 6,176,911 | 3,167,879 | 9,344,790 | | 6,757,562 | 4,460,008 | 11,217,570 | |
| | Fuel and Utilities | | | 25.802 | 3,107,879 | 3,480,789 | | 42.462 | | 3,398,323 | |
| | Maintenance and Repair | | | 104,953 | 2,642,805 | 2,747,758 | | 113,414 | - / / | 4,592,916 | |
| 1. | TOTAL OPERATION AND MAINTENANCE OF PLANT | 17,056,438 | -12.164 | , | 9,265,671 | 15,573,337 | 29,845 | 6,913,438 | , , | 19,208,809 | 29,845 |
| | SCHOLARSHIPS AND FELLOWSHIPS | 11,000,400 | 12,104 | 0,007,000 | 5,205,071 | 10,010,001 | 23,043 | 0,010,400 | 12,200,071 | 10,200,009 | 20,040 |
| | Scholarships | | | 164,658 | 12,274,535 | 12,439,193 | | 167,841 | 13,686,947 | 13,854,788 | |
| | Fellowships | | | 0,000 | 12,21 7,000 | 12,100,100 | | 107,041 | 10,000,047 | 10,001,700 | |
| 0.1 | TOTAL SCHOLARSHIPS/FELLOWSHIPS | 11,797,082 | 19,539,909 | • | 12,274,535 | 12,439,193 | 19,080,937 | 167,841 | 13,686,947 | 13,854,788 | 19,080,938 |
| | TRANSFERS | 11,101,002 | 10,000,000 | 10 1,000 | 12,21 7,000 | 12,100,100 | 10,000,007 | 107,041 | 10,000,041 | 10,00 1,700 | 10,000,000 |
| | Mandatory Transfers (decrease)/increase | | | 0 | 635,925 | 635,925 | | 0 | 44,602 | 44,602 | |
| | Nonmandatory Transfers (decrease)/increase | | | 0 | | 3,951,595 | | 0 | , | 3,977,557 | |
| 0.1 | TOTAL TRANSFERS | 4,597,735 | 0 | 0 | 4,587,520 | 4,587,520 | 0 | 0 | , , | 4,022,159 | 0 |
| - | TOTAL E&G EXPENDITURES AND TRANSFERS | ,, | 26,056,324 | - | , , | | | • | , , | , , | 29,087,271 |
| | TOTAL LOO LATENDITORES AND TRANSFERS | 101,010,400 | 20,030,324 | 113,213,091 | 00,091,052 | 175,905,745 | 23,007,271 | 122,413,190 | 02,200,104 | 104,001,302 | 23,007,271 |

| Name: | Missouri State U Dr. Michael T. Nie President 417-836-8500 | | | | | | | | | |
|---|---|--|--|-------------|--|--|-------------------------|---|--|--|
| EDUCATION AND GENERAL EXPENDITURES (EXCLUDE EXPENDITURES ON AUXILIARIES) | Audited Unrestricted Expenditures FY 2004 | Audited Restricted Expenditures FY 2004 | FY 2005 Estimat Education a Operatin Personal Service | ind General | Estimated Unrestricted Expenditures FY 2005 | Estimated Restricted Expenditures FY 2005 | Education a Operatir | ted Unrestricted and General ng Funds Expense & Equip. | Projected Unrestricted Expenditures FY 2006 | Projected Restricted Expenditures FY 2006 |
| 1 GENERAL INSTRUCTION | | | | | | | | | | |
| 1.1 On-campus instruction for credit | | | 2,362,036 | 278,215 | 2,640,251 | | 2,591,669 | | 2,676,068 | |
| 1.3 Community Education | | | | 95 | 95 | | 0 | 95 | 95 | |
| 1.4 Off-campus instruction for credit | | | | | 0 | | 0 | | 0 | |
| TOTAL INSTRUCTION | 2,538,554 | 0 | 2,362,036 | 278,310 | 2,640,346 | | 2,591,669 | 84,494 | 2,676,163 | 0 |
| 2 RESEARCH | | | | | | | | | | |
| 2.1 Institutes and Research Centers | | | | | 0 | | 0 | 0 | 0 | |
| 2.2 Individual or Project Research | | | | | 0 | | 0 | 0 | 0 | |
| TOTAL RESEARCH 3 PUBLIC SERVICE | | 0 | 0 | 0 | 0 | | 0 | 0 | 0 | 0 |
| 3.2 Community Services | | | 286.775 | 111.421 | 398.196 | | 275.822 | 108.306 | 384,128 | |
| 3.3 Cooperative Extension Services | | | 200,775 | 111,421 | 398,196 | | 2/0,822 | 108,306 | 384,128 | |
| TOTAL PUBLIC SERVICE | 352,066 | 0 | 286,775 | 111,421 | 398,196 | | 275,822 | 108,306 | 384,128 | 0 |
| 4 ACADEMIC SUPPORT | 352,000 | 0 | 200,775 | 111,421 | 390,190 | | 215,822 | 100,300 | 304,120 | 0 |
| 4.1 Libraries | | | 190,560 | 68,910 | 259,470 | | 203,282 | 73,889 | 277,171 | |
| 4.2 Museums and Galleries | | | 100,000 | 00,010 | 200,470 | | 200,202 | 10,000 | 0 | |
| 4.3 Educational Media Services | | | | | 0 | | 0 | 0 | 0 | |
| 4.5 Ancillary Support | | | | | 0 | | 0 | - | 0 | |
| 4.6 Academic Admin. & Personnel Development | | | 482,057 | 84,575 | 566,632 | | 653,646 | 111,301 | 764.947 | |
| TOTAL ACADEMIC SUPPORT | 641,118 | 0 | 672,617 | 153,485 | 826,102 | | 856,928 | 185,190 | 1,042,118 | 0 |
| 5 STUDENT SERVICE | 011,110 | | 012,011 | 100,100 | 020,102 | | 000,020 | 100,100 | 1,0 12,1 10 | • |
| 5.1 Student Service Administration | | | 109,124 | 8.344 | 117,468 | | 113,382 | 8,173 | 121,555 | |
| 5.2 Social and Cultural Development | | | | 11,071 | 11.071 | | 0 | 11,071 | 11.071 | |
| 5.3 Counseling and Career Guidance | | | 27,319 | 40,878 | 68,197 | | 53,144 | 42,987 | 96,131 | |
| 5.4 Financial Aid Administration | | | 126,719 | 10,643 | 137,362 | | 141,178 | 17,133 | 158,311 | |
| 5.5 Student Health Services | | | , | , | 0 | | 0 | 0 | 0 | |
| 5.6 Intercollegiate Athletics | | | 256,213 | 329,909 | 586,122 | | 262,876 | 268,523 | 531,399 | • |
| 5.7 Student Admissions and Records | | | 265,369 | 43,989 | 309,358 | | 281,304 | | 327,839 | • |
| TOTAL STUDENT SERVICE | 1,146,467 | 0 | / | 444,834 | 1,229,578 | | 851,884 | 394,422 | 1,246,306 | 0 |
| 6 INSTITUTIONAL SUPPORT | | | | | | | | | | |
| 6.1 Executive Management | | | 233,787 | 41,757 | 275,544 | | 244,003 | 136,361 | 380,364 | |
| 6.2 Fiscal Operations | | | | | 0 | | 0 | 0 | 0 | |
| 6.3 General Admin. & Logistical Services | | | 630,343 | 280,432 | 910,775 | | 776,360 | 398,381 | 1,174,741 | |
| 6.5 Public Relations and Development | | | 264,739 | 75,577 | 340,316 | | 308,935 | 75,497 | 384,432 | |
| TOTAL INSTITUTIONAL SUPPORT | 1,331,841 | 173,273 | 1,128,869 | 397,766 | 1,526,635 | 132,421 | 1,329,298 | 610,239 | 1,939,537 | 132,421 |
| 7 OPERATION AND MAINTENANCE OF PLANT | | | | | | | | | | |
| 7.1 General Physical Plant | | | 349,212 | 134,462 | 483,674 | | 363,467 | 146,870 | 510,337 | |
| 7.2 Fuel and Utilities | | | 0 | 163,482 | 163,482 | | 0 | 195,000 | 195,000 | |
| 7.3 Maintenance and Repair | | | 7,340 | 193,085 | 200,425 | | 7,340 | 226,200 | 233,540 | |
| TOTAL OPERATION AND MAINTENANCE OF PLANT | 874,789 | 0 | 356,552 | 491,029 | 847,581 | | 370,807 | 568,070 | 938,877 | 0 |
| 8 SCHOLARSHIPS AND FELLOWSHIPS | | | | | | | | | | |
| 8.1 Scholarships | | | 0 | 385,362 | 385,362 | | 0 | 414,760 | 414,760 | |
| 8.2 Fellowships | | | 0 | | 0 | | | | 0 | |
| TOTAL SCHOLARSHIPS/FELLOWSHIPS | 85,252 | 2,443,434 | 0 | 385,362 | 385,362 | 2,269,974 | 0 | 414,760 | 414,760 | 2,269,974 |
| 9 TRANSFERS | | | | | | | | | | |
| 9.1 Mandatory Transfers (decrease)/increase | | | | | 0 | | 0 | 0 | 0 | |
| 9.2 Nonmandatory Transfers (decrease)/increase | | | | | 0 | | 0 | | -49,620 | |
| TOTAL TRANSFERS | | 0 | - | 0 | 0 | | 0 | -49,620 | -49,620 | 0 |
| TOTAL E&G EXPENDITURES AND TRANSFERS | 6,970,088 | 2,616,707 | 5,591,593 | 2,262,207 | 7,853,800 | 2,402,395 | 6,276,408 | 2,315,861 | 8,592,269 | 2,402,395 |

| | stitution: Missouri State University me: Dr. Michael T. Nietzel | | | |
|--|--|--|--|--|
| Titl | le: President | | | |
| Ph | one #: 417-836-8500 | | | |
| | STRUCTIONAL COST CENTER ¹ XCLUDE EXPEND. ON AUXILIARIES) | Audited Unrestricted Expenditures FY 2004 | Estimated Unrestricted Expenditures FY 2005 | Projected Unrestricted Expenditures FY 2006 |
| | GE OF ARTS & LETTERS: | 112004 | 112005 | 112000 |
| | RT & DESIGN | 2,261,422 | 2,177,670 | 2,174,658 |
| | ECTRONIC ARTS | 74,647 | 125,873 | 150,000 |
| | DMMUNICATIONS | 1,598,277 | 1,604,079 | 1,497,344 |
| | EDIA, JOURNALISM AND FILM | 1,169,987 | 1,235,434 | 1,219,221 |
| | IGLISH | 2,950,853 | 2,559,231 | 2,807,246 |
| | IGLISH COMPUTER LABORATORY | 19,233 | 16,341 | 9,173 |
| | DDERN AND CLASSICAL LANGUAGES | 1,321,863 | 1,312,413 | 1,305,044 |
| | JSIC | 2,233,639 | 2,310,661 | 2,202,672 |
| | JSICAL THEATRE | 31,981 | 28,802 | 31,125 |
| | JSIC PERFORMANCE GRANTS | -3,187 | 60,717 | 42,063 |
| | EATRE & DANCE | 1,423,725 | 1,347,254 | 1,379,986 |
| | DM - MSAS GRADUATE FUND | 3,598 | 1,879 | .,, |
| | TS & LETTERS-COMPUTER USAGE | 80,278 | 48,284 | 7,073 |
| | RTS & LTRS - DEPARTMENTAL TVL | -5,000 | | 54,100 |
| | RTS & LTRS-EQUIP MAINT & REP | 19,820 | 119,521 | 3,970 |
| | RTS & LETTERS - PER COURSE | | - | 258,746 |
| | RTS & LTRS - SUMMER SESSION | 2,395 | 368,449 | 393,895 |
| | RFORMING ARTS INSTITUTE | 8,416 | 5,869 | 5,869 |
| | RT - GRAPHIC DESIGN SALES | 678 | - , | - , |
| | RT - JEWELRY SALES | 2,030 | | |
| | RT - PHOTOGRAPHY SALES | 9,276 | | |
| | RT - SCULPTURE SALES | -, - | | |
| | DM - COMMUNICATION AREA | 5,706 | 609 | 609 |
| | JSICAL THEATRE-NYC TRIP | 5 | | |
| CO | DLLEGE OF ARTS & LETTERS TOTAL | 13,209,642 | 13,323,086 | 13,542,794 |
| COLLEG | GE OF BUSINESS ADMINISTRATION: | | | |
| | COUNTING | 1,965,400 | 1,848,605 | 2,250,512 |
| | DMPUTER INFORMATION SYSTEMS | 2,473,875 | 2,256,074 | 2,226,584 |
| | S - EXECUTIVE MASTERS | 2,110,010 | 5,915 | 2,220,001 |
| | VANCE & GENERAL BUSINESS | 1,703,718 | 1,550,772 | 2,008,269 |
| | ANAGEMENT | 2,166,291 | 2,184,193 | 2,406,335 |
| | DBA-ENTERTAINMENT MANAGEMENT | | 7 | _,, |
| | DBA-HEALTH CARE ADMIN | -2,400 | 25 | |
| | ARKETING | 2,064,264 | 1,991,104 | 2,289,204 |
| | DUSTRIAL MANAGEMENT | 881,624 | 720,305 | 912,099 |
| | CSB ACCREDITATION | 70,896 | 76,373 | 2,775 |
| | IS ADMIN-COMPUTER USAGE FEE | 10,000 | 21 | 2,110 |
| | IS ADM - DEPARTMENTAL TRAVEL | -1,592 | 440 | 52,610 |
| _ | IS ADM-EQUIP MAINT & REPAIR | 1,694 | 11,052 | 52,010 |
| | IS ADM - PER COURSE | 1,00 P | 8,971 | 74,072 |
| | IS ADM - SUMMER SESSION | 24,235 | 293,182 | 304,435 |
| | CT-EUROPEAN STUDY TOUR | _ 1,200 | 0 | 0 |
| | DBA-ST JOHNS EXECUTIVE MBA | 51,041 | 43,550 | 43,550 |
| 1 | | 275,342 | 254,629 | 254,629 |
| | S - EXECUTIVE MASTERS | | · · · · · · · · · · · · · · · · · · · | |
| CIS | S - EXECUTIVE MASTERS B - NEW YORK STUDY TRIP | 1.522 | 291 | 291 |
| CIS FG | B - NEW YORK STUDY TRIP | 1,522 | 291 121.039 | 291 |
| CIS FG LNI | | 1,522 11,675,910 | 291 121,039 11,366,548 | 12,825,365 |
| CIS FG LNI CO | B - NEW YORK STUDY TRIP U BUS COMPLETION PRGM DLEGE OF BUSINESS ADMINISTRATION TOTAL | | 121,039 | |
| CIS FG LNI CO COLLEG | B - NEW YORK STUDY TRIP U BUS COMPLETION PRGM DLLEGE OF BUSINESS ADMINISTRATION TOTAL GE OF EDUCATION: | 11,675,910 | 121,039 11,366,548 | 12,825,365 |
| CIS FG LNI CO COLLEG ED | B - NEW YORK STUDY TRIP U BUS COMPLETION PRGM DLLEGE OF BUSINESS ADMINISTRATION TOTAL GE OF EDUCATION: DUCATIONAL ADMINISTRATION | 11,675,910 888,954 | 121,039 11,366,548 806,808 | 12,825,365 759,889 |
| CIS FG LNI CO CO ED COLLEG | B - NEW YORK STUDY TRIP U BUS COMPLETION PRGM DLLEGE OF BUSINESS ADMINISTRATION TOTAL GE OF EDUCATION: | 11,675,910 | 121,039 11,366,548 | 12,825,365 |

| Institution: Missouri State University Name: Dr. Michael T. Nietzel Title: President | | | |
|--|--|--|--|
| Phone #: 417-836-8500 | | | |
| INSTRUCTIONAL COST CENTER ¹ No. (EXCLUDE EXPEND. ON AUXILIARIES) | Audited Unrestricted Expenditures FY 2004 | Estimated Unrestricted Expenditures FY 2005 | Projected Unrestricted Expenditures FY 2006 |
| ED ADVISEMENT | 95,340 | 103,405 | 98,044 |
| EDUCATION FIELD EXPERIENCES | 843,171 | 850,963 | 723,527 |
| EDUCATION CERTIFICATION | 5,312 | 5,711 | 2,200 |
| EARLY CHILDHOOD & FAM DEV PROG | 205,884 | 540,487 | 570,007 |
| EDUCATION PROGRAM-WEST PLAINS | 200,953 | 154,625 | 197,563 |
| EDUCATION - COMPUTER USAGE FEE | 52,697 | 39,757 | · · · |
| EDUCATION-DEPARTMENTAL TRAVEL | 10,758 | - | 28,141 |
| EDUC-EQUIP MAINT & REPAIR | 14,571 | 39,309 | |
| EDUCATION - PER COURSE | | - | 174,658 |
| EDUCATION - START UP FUNDS | 53,045 | 8,185 | 3,998 |
| EDUCATION - SUMMER SESSION | 10,928 | 332,594 | 367,346 |
| ACCESS WORKSHOP & TRAINING | 4,898 | 9,565 | 9,565 |
| PROJECT ACCESS ACADEMIC CREDIT | 9,750 | 63,430 | 63,430 |
| COE - BLINDNESS SKILLS WKSHOP | 4,015 | 1,500 | 1,500 |
| COE - PARENTS AS TEACHERS | 2 | - | - |
| COLLEGE OF EDUCATION TOTAL | 5,528,029 | 5,635,002 | 5,723,446 |
| | | | |
| COLLEGE OF HEALTH & HUMAN SERVICES: | | | |
| BIOMEDICAL SCIENCES | 1,206,890 | 1,257,333 | 1,268,635 |
| COMMUNICATION SCI & DISORDERS | 1,851,889 | 1,715,020 | 1,825,994 |
| CONSUMER & FAMILY STUDIES | 1,130,972 | | |
| GERONTOLOGY | 176,327 | 114,911 | 144,732 |
| HEALTH, PHYS EDUC & RECREATION | 1,881,247 | 1,737,270 | 1,964,896 |
| HOSPITALITY & RESTAURANT ADMIN | 37,086 | | 004.000 |
| | 902,524 | 852,565 | 961,232 |
| PHYSICIAN ASSISTANT STUDIES | 461,069 | 506,737 | 588,983 |
| | 748,936 | 867,978 | 919,171 |
| | 2,457,543 | 2,367,355 | 2,388,345 |
| RECREATION & LEISURE STUDIES SOCIAL WORK | <u>13,065</u> 1,200,313 | 16,524 992,830 | 14,250 1,155,510 |
| SPORTS MED/ATHLETIC TRAINING | 245,366 | 228,248 | 273,512 |
| HLTH & HUM SVCS-COMPUTER USAGE | 61,945 | 59,707 | 273,312 |
| HLTH & HUM SERV-DEPART TRAVEL | 01,945 | 59,707 | 42,300 |
| HHS-EQUIPMENT MAINT & REPAIR | 31,803 | 6.322 | 42,300 |
| HLTH & HUM SVCS - PER COURSE | 01,000 | 3,443 | 174,658 |
| HLTH & HUM SERV-START UP FUND | | 0,110 | 21,500 |
| HLTH & HUM SERV-SUMMER SESSION | 12,006 | 267,653 | 289,188 |
| HOSP & REST FIELD TRIPS/SP PRJ | 1,724 | 431 | 431 |
| HOSP & REST-CARRIES RESTAURANT | 4,793 | 101 | 101 |
| SAILING | 1,900 | 1,978 | 1,978 |
| SWK - PRACTICUM INSURANCE | 3,558 | 3,485 | 3,485 |
| COLLEGE OF HEALTH & HUMAN SERVICES TOTAL | 12,430,953 | 10,999,790 | 12,038,801 |
| | | | |
| COLLEGE OF HUMANITIES & PUBLIC AFFAIRS: | | | |
| AFRICAN AMERICAN STUDIES | 29,265 | 39,024 | 1,000 |
| DEFENSE AND STRATEGIC STUDIES | 294,374 | 266,179 | |
| ECONOMICS | 893,328 | 843,558 | 981,311 |
| GENDER STUDIES | 24 | 285 | 1,000 |
| HISTORY | 1,712,738 | 1,569,367 | 1,677,592 |
| MILITARY SCIENCE | 72,331 | 61,823 | 64,077 |
| PHILOSOPHY | 614,590 | 627,977 | 641,496 |
| POLITICAL SCIENCE | 1,529,118 | 1,352,254 | 1,373,668 |
| RELIGIOUS STUDIES | 943,953 | 987,187 | 893,762 |
| SOCIOLOGY & ANTHROPOLOGY | 1,575,048 | 1,549,665 | 1,581,294 |
| HUM & PUB AFF-COMPUTER USAGE | 9,896 | 11,242 | |

| Institution: Missouri State University Name: Dr. Michael T. Nietzel | | | |
|--|---|---|---|
| Title: President | | | |
| Phone #: 417-836-8500 INSTRUCTIONAL COST CENTER ¹ | Audited Unrestricted Expenditures | Estimated Unrestricted Expenditures | Projected Unrestricted Expenditures |
| (EXCLUDE EXPEND. ON AUXILIARIES) | FY 2004 | FY 2005 | FY 2006 |
| HUM & PUB AFF-DEPARTMENTAL TVL | 0 | - | 34,206 |
| HUM & PUB AFF-EQUIP MAIN & REP | 565 | 20,883 | - , |
| HUM & PUB AFF - PER COURSE | -7,177 | - | 125,017 |
| HUM & PUB AFF - START UP FUNDS | | | 4,250 |
| HUM & PUB AFF - SUMMER SESSION | 2,577 | 105,157 | 121,402 |
| MILITARY SCIENCE POSTAGE | 1,428 | 810 | 810 |
| DEFENSE AND STRATEGIC STUDIES | | 57,080 | 644,368 |
| COLLEGE OF HUMANITIES & PUBLIC AFFAIRS TOTAL | 7,672,059 | 7,492,490 | 8,145,254 |
| | | | |
| EGE OF NATURAL & APPLIED SCIENCES: | 4 075 054 | 1.005.0.10 | 4 00 4 00 4 |
| AGRICULTURE | 1,375,254 | 1,295,942 | 1,364,834 |
| BIOLOGY | 1,919,462 | 1,802,090 | 1,815,102 |
| | 1,717,542 | 1,527,244 | 1,571,811 |
| COMPUTER SCIENCE APPLIED CONSUMER SCIENCES | 864,681 | 781,610 1,003,844 | 779,092 |
| HOSPITALITY & RESTAURANT ADMIN | | | |
| | 25,034 | 37,812 15,618 | 38,966 25,719 |
| GEOGRAPHY, GEOLOGY & PLANNING | 1,931,683 | 1,741,676 | 1,773,950 |
| MATHEMATICS | 2,595,947 | 2,378,057 | 2,595,815 |
| PHYSICS ASTRONOMY & MAT SCI | 1,523,557 | 1,351,401 | 1,417,218 |
| VOCATIONAL PROGRAM - CNAS | 1,541 | 1.701 | 1,736 |
| NATL & APP SCI-DEPARTMTL TRAV | 1,011 | 1,701 | 68,500 |
| NATL & APP SCI-EQP MAINT & REP | 94,140 | 54,018 | 56,000 |
| NAT & APPL SCI - PER COURSE | 01,110 | - | 76,545 |
| NATL & APP SCI-SUMMER SESSION | 32,933 | 339,463 | 351,389 |
| CFS-FIELD TRIPS/SPEC PROJECTS | . , | 632 | 632 |
| BIO - LEOPOLD PROJECT | 3,932 | 1,337 | 1,337 |
| HOSP & REST-CARRIES RESTAURANT | | 6,593 | 6,593 |
| HOSP & REST FIELD TRIPS/SP PRJ | | 5,655 | 5,655 |
| GEO - SPRING FIELD TRIP | 3,007 | 3,872 | 3,872 |
| GLG - FIELD CAMP | 9 | - | |
| MTH - LEARNING SOFTWARE | 500 | 100 | 100 |
| MTH - DUAL CREDIT PROGRAM | 3,923 | (6,862) | (6,862) |
| AGRI - HORSE & EQUITATION FEES | 2,206 | 6,631 | 6,631 |
| COLLEGE OF NATURAL & APPLIED SCIENCES TOTAL | 12,095,351 | 12,348,433 | 12,966,638 |
| | | | |
| ARY SCIENCE: LIBRARY SCIENCE | 34,895 | | |
| LIBRARY SCIENCE TOTAL | 34,895 | - | - |
| | 34,695 | - | - |
| ESSIONAL & CONTINUING EDUCATION: | | <u> </u> | |
| FACULTY ROLES & REWARDS | 184,828 | 170,216 | 195,391 |
| ACADEMIC EQUIPMENT | 48,423 | 52,181 | 787,734 |
| ACADEMIC PER COURSE | -866 | 1,232 | 36,951 |
| WRITING CENTER | 62,965 | 42,454 | |
| COMPUTER USAGE | 350,859 | 363,835 | 1,968,355 |
| COMPUTER USAGE FEE - ITMS | 60,881 | 68,070 | |
| SERVICE LEARNING | 146,057 | 151,029 | 199,408 |
| ACADEMIC RESERVE | -240,666 | (452,287) | |
| CE-ISI PARTNERSHIP | 49,140 | 46,499 | 41,100 |
| CE-INTERNET BASED INSTRUCTION | 503,671 | 692,924 | 279,314 |
| CE-EVENING COLLEGE INSTRUCTION | 1,141,221 | 1,135,285 | 1,248,192 |
| CE-MEDIA COURSE INSTRUCTION | 311,584 | 245,636 | 169,650 |
| CE-ON CAMPUS COURSES | 297,562 | 216,226 | 575,026 |
| CE-INTERACTIVE VIDEO | 141,819 | 88,271 | 125,313 |

| | Name: Dr. Michael T. Nietzel | | | |
|---------|---|---|---|---|
| | Title: President | | | |
| | Phone #: 417-836-8500 | Audited Unrestricted Expenditures | Estimated Unrestricted Expenditures | Projected Unrestricted Expenditures |
| No. | (EXCLUDE EXPEND. ON AUXILIARIES) | FY 2004 | FY 2005 | FY 2006 |
| | CE-TRSF TO OTHER UNITS | 400.004 | 190,347 | |
| | DALIAN CAMPUS INSTRUCTION SCUF - CLASSROOM TECHNOLOGIES | 489,321 | 360,403 244,204 | 221.000 |
| | PROFESSIONAL & CONTINUING EDUCATION TOTAL | 55,610 3,602,407 | 3,616,527 | 221,000 5,847,434 |
| | PROPESSIONAL & CONTINUING EDUCATION TOTAL | 3,002,407 | 3,010,327 | 5,647,454 |
| о отн | I ER INSTRUCTION RELATED EXPENDITURES: | | | |
| <u></u> | STUDENT SUCCESS | 121,639 | 127,625 | 150,367 |
| | INTERNATIONAL STUDIES PROGRAM | 114,903 | 103,951 | 98,021 |
| | PRECOLLEGE ACADEMY AWARD | -2,437 | 26,985 | 29,743 |
| | PRECOLLEGE ACADEMY | 14,830 | 11,365 | 7,368 |
| | COLLEGIATE RDG & LEARNING PROG | 171,295 | 173,376 | 176,160 |
| | WRITING CENTER | , | | 88,728 |
| | UNIV COLLEGE-SUMMER SESSION | 941 | 72 | 1,202 |
| | UNIV COLL-PER COURSE & GRANTS | 263,128 | 133,712 | 352,133 |
| | FACULTY/STAFF DEV-INTL TRAVEL | , | | 25,000 |
| | ONE TIME BAND COSTS | | | 37,540 |
| | UC-MISC FOREIGN STUDY | 13,022 | 76,247 | 76,247 |
| , | UC-BLAISE/PASCAL FRNC EXCHANGE | 300 | 407 | 407 |
| | UC-MAGELLAN EXCHANGE | -5,839 | 20,362 | 20,362 |
| | UC-ISIC (INTL STDT ID CARD) | 7,079 | 6,270 | 6,270 |
| | UC-MEXICO PRGM STUDY AWAY | | 30 | 30 |
| | UC-MOCON (MISSOURI CONSORTIUM) | 11,686 | 15,590 | 15,590 |
| | UC-JAMAICA ANT STUDY AWAY | 36 | (873) | (873) |
| | UC-ISEP INTERNATIONAL EXCHANGE | 13,041 | 124,604 | 124,604 |
| | UC-NATIONAL STUDENT EXCHANGE | 1,277 | 18,148 | 18,148 |
| | UC-SPAIN PRGM STUDY AWAY | 97,424 | 92,622 | 92,622 |
| | UC-QUEBEC PRGM STUDY AWAY | 23,203 | 2,765 | 2,765 |
| | UC-FRANCE CFS STUDY AWAY | 21,927 | (178) | (178) |
| | UC-PLS PRGM STUDY AWAY | | 100 | 100 |
| | UC-DENMARK GRY STUDY AWAY | 11,331 | 1,098 | 1,098 |
| | UC-CHINA GRY STUDY AWAY | 9,449 | 21,413 | 21,413 |
| | UC-INDIA PRGM EXCHANGE | 844 | 75 | 75 |
| | UC-TAIWAN EXCHANGE | | 75 | 75 |
| | GRADUATE ASST-FEE WAIVERS | 207,435 | 2,800,426 | 2,878,200 |
| | LIB-LIBRARY TECH & NETWORKING | 24,766 | 115,054 | |
| | COMPUTER SERV-LIB TECH & NETWK | 3,027 | 55,587 | |
| | COMP SVCS-CAMPUS USER SUPPORT | 573 | - | |
| | COMM SVCS-LIB TECH & NETWORK | 68,875 | 161,719 | |
| | LIBRARY TECH & COMP NETWORKING | 98,274 | 180,924 | 550,000 |
| | | 68,528 | 175,022 | 1 100 00 1 |
| | WP INSTRUCT - ARTS & SCIENCES | 947,928 | 1,003,552 | 1,422,094 |
| | | 299,966 | 403,429 | 100.000 |
| | W P ACADEMIC SUPPORT CTR/DEV | 158,471 | 159,584 | 168,662 |
| | WP SUMMER SESSION-ARTS & SCI WEST PLAINS - SUMMER / TECH | <u>98,879</u> 39,250 | 92,914 33,946 | 131,362 |
| | | | | 462.072 |
| | WP PER COURSE - ARTS & SCIENCE WEST PLAINS-PER COURSE/TECH | <u>348,205</u> 139,371 | 351,175 121,342 | 463,972 |
| | WEST PLAINS PER COURSE/TECH | 304,637 | 276,214 | 346,641 |
| | WEST PLAINS NORSING WEST PLAINS - CONT ED / TECH | 304,637 | 31,154 | 340,041 |
| | WP - ACAD EQUIP / ARTS & SCI | 6,970 | 17,119 | 20,000 |
| | WP - ACAD EQUIP / ARTS & SCI | 1,293 | 17,119 | 20,000 |
| | WEST PLAINS - COMPUTER USAGE | 52,663 | 87,549 | 126,327 |
| | INCOLLENDAGE | 52,003 | 07,049 | 120,327 |
| | | 6 070 | (20 007) | (20.007) |
| | WP-LIBRARY TECHNOLOGY WP - GRIZZ NET | 6,079 9,812 | (20,987) (47,379) | (20,987) (47,379) |

| Institution: Missouri State University | | | |
|---|--------------|--------------|--------------|
| Name: Dr. Michael T. Nietzel | | | |
| Title: President | | | |
| Phone #: 417-836-8500 | | | |
| | Audited | Estimated | Projected |
| | Unrestricted | Unrestricted | Unrestricted |
| INSTRUCTIONAL COST CENTER ¹ | Expenditures | Expenditures | Expenditures |
| No. (EXCLUDE EXPEND. ON AUXILIARIES) | FY 2004 | FY 2005 | FY 2006 |
| WP-MATERIAL USAGE | 1,215 | - | |
| WP-READING CLASS COURSE FEE | 2,259 | 6,000 | 6,000 |
| WP-STUDENT ACTIVITIES FEES | 3,386 | 4,607 | 4,607 |
| WP - STUDENT ACTIVITIES TRIPS | 47,425 | 43 | 43 |
| WP-NURSING LAB FEES | 1,000 | 2,696 | 2,696 |
| WP - NURSING MALPRACTICE INSUR | 909 | 975 | 975 |
| WP - HEALTH SERVICES FEE | 38,205 | 37,155 | 37,155 |
| WP - PUBLIC AFFAIRS GRANT | | 4,385 | 4,385 |
| WP-CRIMINAL BACKGROUND CHECK | 690 | 845 | 845 |
| WP - NURSING DRUG TESTING | | 2,128 | 2,128 |
| LNU/MISSOURI STATE BRANCH | 84,579 | 1 | 156,587 |
| CONT ED-CHINA OUTREACH PROG | -273,093 | 88,823 | |
| DIST LEARNING-RESEARCH & DEV | | | 300,000 |
| | | | |
| OTHER INSTRUCTION RELATED EXPENDITURES TOTA | L 3,710,598 | 7,117,588 | 7,899,724 |
| ACCRUED PAYABLES | | 3,698,866 | 415,220 |
| SUBTOTAL ON-CAMPUS INSTRUCTION COSTS | 69,959,844 | 75,598,329 | 79,404,674 |
| | | | |
| 10 COMMUNITY EDUCATION: | | | |
| MANAGEMENT DEVELOPMENT INST | 679,183 | 729,480 | 729,480 |
| CONT EDUC-NON CREDIT PROGRAM | 0 | | |
| CE-ENGLISH LANGUAGE INSTITUTE | 278,620 | 275,853 | 341,936 |
| CE-COMPUTER INSTITUTE | 231,803 | 253,623 | 264,983 |
| CE-HEALTH & HUMAN SERVICES | 186,664 | 135,671 | 197,327 |
| CE-SPECIAL PROJECTS | -13,848 | (90) | 18,552 |
| CE-SUMMER YOUTH PROGRAMS | 85,726 | 73,297 | 100,619 |
| WP - RCET | 0 | 95 | 95 |
| ACCRUED PAYABLES | | 29,242 | 217,207 |
| COMMUNITY EDUCATION TOTAL | 1,448,147 | 1,497,170 | 1,870,198 |
| 11 OFF-CAMPUS EDUCATION FOR CREDIT: | | | |
| CE-OFF CAMPUS COURSES | 195,499 | 113,566 | 128,654 |
| CE-DUAL CREDIT PROGRAM | 256,637 | 198,857 | 266,684 |
| OFF-CAMPUS EDUCATION FOR CREDIT TOTAL | 452,136 | 312,423 | 395,338 |
| | | | |
| TOTAL INSTRUCTION | 71,860,127 | 77,407,923 | 81,670,211 |

¹ Please identify all instructional cost centers and indicate the amount of total expenditures for each. Exclude expenditures on Auxiliarie

| Institution: | Missouri State U | niversity | | | | |
|--|--------------------|------------|--------------|------------|--------------|------------|
| | Dr. Michael T. Nie | - | | | | |
| Title: | President | | | | | |
| Phone #: | 417-836-8500 | | | | | |
| | Audited | Audited | Estimated | Estimated | Projected | Projected |
| EDUCATION AND GENERAL RESTRICTED | Unrestricted | Restricted | Unrestricted | Restricted | Unrestricted | Restricted |
| AND UNRESTRICTED REVENUES | Revenue | Revenue | Revenue | Revenue | Revenue | Revenue |
| (EXCLUDE EXPENDITURES ON AUXILIARIES) | FY 2004 | FY 2004 | FY 2005 | FY 2005 | FY 2006 | FY 2006 |
| | | | | | | |
| Student Education Fees (Excluding Off-Campus Credit) | 73,515,336 | | 83,807,967 | | 87,724,450 | |
| Student Education Fees (Off-Campus Credit) | 777,833 | | 844,271 | | 946,046 | |
| SUBTOTAL OF TUITION AND FEES | 74,293,169 | 0 | 84,652,238 | 0 | 88,670,496 | 0 |
| Federal Appropriations | | | | | | |
| Federal Grants and Contracts | 1,761,935 | 18,426,310 | 2,217,265 | 21,793,286 | 2,327,768 | 21,793,286 |
| Federal Vocational Reimbursement | | | | | | |
| SUBTOTAL OF FEDERAL SOURCES | 1,761,935 | 18,426,310 | 2,217,265 | 21,793,286 | 2,327,768 | 21,793,286 |
| State Grants and Contracts | 78,104 | 2,624,192 | 162,926 | 3,187,865 | 29,370 | 3,187,865 |
| State Vocational Reimbursement | | | | | | |
| SUBTOTAL OF STATE GRANTS/REIMBURSEMENT | 78,104 | 2,624,192 | 162,926 | 3,187,865 | 29,370 | 3,187,865 |
| Local Tax Revenue | | | | | | |
| Local Grants and Contracts | | | | | | |
| Recovery of Indirect Costs | | | | | | |
| Private Gifts, Grants and Contracts | 2,538,300 | 5,868,949 | 3,320,942 | 5,604,145 | 2,431,777 | 5,604,145 |
| Investment Income | 398,014 | | 964,852 | 8,100 | 357,600 | 8,100 |
| Endowment Income | | | | | | |
| Sales & Services of Educational Activities | 8,896,939 | | 10,346,099 | 84,637 | 8,929,837 | 84,637 |
| Intercollegiate Athletic Income | | | | | | |
| Other Sources | 5,614,095 | 3,240 | 7,845,024 | 8,552 | 5,434,182 | 8,552 |
| SUBTOTAL OF TOTAL LOCAL REVENUES/OTHER | 17,447,348 | 5,872,189 | 22,476,917 | 5,705,434 | 17,153,396 | 5,705,434 |
| TRANSFERS FROM OTHER FUNDS | | | | | | |
| State Appropriations for RTEC Distributions | | | | | | |
| State Appropriations (Education & General Operating) | 75,441,324 | | 77,887,091 | | 78,038,892 | |
| SUBTOTAL STATE APPROPRIATIONS | 75,441,324 | 0 | 77,887,091 | 0 | 78,038,892 | 0 |
| TOTAL EDUCATION & GENERAL REVENUE | 169,021,880 | 26,922,692 | 187,396,437 | 30,686,585 | 186,219,922 | 30,686,585 |

| Institution: | Missouri State Univ | ersity | | | | |
|-------------------------------------|-----------------------|----------|--------------|----------|--------------|----------|
| Name: | Dr. Michael T. Nietze | el | | | | |
| Title: | President | | | | | |
| Phone #: | 417-836-8500 | | | | | |
| | Audited | | Estimated | | Projected | |
| | Unrestricted | | Unrestricted | | Unrestricted | |
| PERSONAL SERVICE CATEGORIES | Expenditures | | Expenditures | | Expenditures | |
| (EXCLUDE EXPEND. ON AUXILIARIES) | FY 2004 | FTE | FY 2005 | FTE | FY 2006 | FTE |
| Professors | 19,802,745 | 282.78 | 19,812,806 | 296.33 | 19,877,942 | 291.15 |
| Associate Professors | 8,799,975 | 172.20 | 10,026,188 | 175.00 | 10,096,705 | 186.00 |
| Assistant Professors | 9,510,226 | 224.80 | 9,244,523 | 212.74 | 9,336,197 | 203.00 |
| Instructors | 1,357,818 | 34.00 | 1,226,657 | 34.00 | 1,228,937 | 28.00 |
| Lecturers | 3,644,603 | 51.67 | 3,210,288 | 95.18 | 3,234,119 | 97.43 |
| Other Faculty | 2,714,404 | 257.47 | 3,564,466 | 87.06 | 3,593,518 | 100.46 |
| Executive/Administrative/Managerial | 5,214,830 | 71.38 | 5,944,411 | 69.66 | 5,944,558 | 72.89 |
| Other professional | 12,677,233 | 426.20 | 15,245,456 | 383.45 | 15,324,942 | 386.38 |
| Technical and paraprofessionals | 2,485,316 | 83.10 | 3,197,376 | 85.75 | 3,227,913 | 93.00 |
| Clerical and secretarial | 7,627,950 | 355.25 | 9,276,926 | 405.86 | 9,455,016 | 412.43 |
| Skilled Crafts | 1,551,448 | 52.19 | 1,874,065 | 54.00 | 1,881,382 | 56.00 |
| Service/Maintenance | 2,805,407 | 123.56 | 3,179,044 | 124.50 | 3,293,117 | 124.00 |
| Students | 8,056,649 | 330.60 | 4,382,876 | 326.01 | 4,382,887 | 328.63 |
| Summer Session | 2,026,219 | 0.00 | 3,718,344 | 0.00 | 3,718,355 | 0.00 |
| Staff Benefits | 22,321,186 | 0.00 | 19,145,808 | 0.00 | 27,709,767 | 0.00 |
| TOTAL PERSONAL SERVICES | 110,596,010 | 2,465.20 | 113,049,234 | 2,349.54 | 122,305,356 | 2,379.37 |

| Institution: | Missouri State Univ | ersity | | | | |
|-------------------------------------|----------------------|----------|--------------|----------|--------------|----------|
| Name: | Dr. Michael T. Nietz | el | | | | |
| Title: | President | | | | | |
| Phone #: | 417-836-8500 | | | | | |
| | Audited | | Estimated | | Projected | |
| | Unrestricted | | Unrestricted | | Unrestricted | |
| PERSONAL SERVICE CATEGORIES | Expenditures | | Expenditures | | Expenditures | |
| (EXCLUDE EXPEND. ON AUXILIARIES) | FY 2004 | FTE | FY 2005 | FTE | FY 2006 | FTE |
| Professors | 19,259,690 | 277.23 | 19,437,676 | 291.51 | 19,502,346 | 285.33 |
| Associate Professors | 8,391,001 | 165.00 | 9,402,769 | 164.00 | 9,471,837 | 173.00 |
| Assistant Professors | 8,071,220 | 192.00 | 8,168,278 | 183.74 | 8,253,253 | 177.00 |
| Instructors | 1,060,466 | 24.00 | 1,060,136 | 27.00 | 1,062,065 | 24.00 |
| Lecturers | 3,428,648 | 49.67 | 2,825,209 | 88.01 | 2,849,704 | 86.54 |
| Other Faculty | 2,636,658 | 163.88 | 3,380,568 | 87.06 | 3,387,434 | 97.29 |
| Executive/Administrative/Managerial | 128,241 | 4.00 | 207,213 | 3.74 | 207,215 | 3.00 |
| Other professional | 1,652,296 | 52.17 | 1,836,612 | 54.75 | 1,843,003 | 56.10 |
| Technical and paraprofessionals | 339,207 | 14.45 | 525,284 | 13.00 | 530,458 | 15.00 |
| Clerical and secretarial | 1,672,142 | 78.60 | 2,116,213 | 109.43 | 2,196,627 | 102.40 |
| Skilled Crafts | 0 | 0.00 | 28,022 | 0.00 | 28,224 | 1.00 |
| Service/Maintenance | 71,432 | 2.00 | 58,602 | 2.00 | 58,602 | 2.00 |
| Students | 3,621,179 | 83.20 | 2,069,871 | 143.92 | 2,069,879 | 150.78 |
| Summer Session | 1,602,230 | 0.00 | 3,102,564 | 0.00 | 3,102,572 | 0.00 |
| Staff Benefits | 12,321,389 | 0.00 | 9,401,588 | 0.00 | 14,738,075 | 0.00 |
| TOTAL PERSONAL SERVICES | 64,255,799 | 1,106.20 | 63,620,605 | 1,168.16 | 69,301,293 | 1,173.44 |

| Institution: | Missouri State Univ | ersity | | | | |
|-------------------------------------|----------------------|--------|--------------|-------|--------------|-------|
| | Dr. Michael T. Nietz | el | | | | |
| | President | | | | | |
| Phone #: | 417-836-8500 | | | | | |
| | Audited | | Estimated | | Projected | |
| | Unrestricted | | Unrestricted | | Unrestricted | |
| PERSONAL SERVICE CATEGORIES | Expenditures | | Expenditures | | Expenditures | |
| (EXCLUDE EXPEND. ON AUXILIARIES) | FY 2004 | FTE | FY 2005 | FTE | FY 2006 | FTE |
| Professors | 258,271 | 2.25 | 138,568 | 1.25 | 138,619 | 2.25 |
| Associate Professors | 191,604 | 3.20 | 215,432 | 3.00 | 215,433 | 4.00 |
| Assistant Professors | 192,830 | 3.80 | 112,034 | 4.00 | 112,036 | 3.00 |
| Instructors | 42,702 | 0.00 | 44,427 | 1.00 | 44,427 | 1.00 |
| Lecturers | 4,796 | 0.00 | 0 | 0.00 | 0 | 0.00 |
| Other Faculty | 0 | 16.63 | 0 | 0.00 | 0 | 0.00 |
| Executive/Administrative/Managerial | 0 | 0.50 | 90,000 | 2.00 | 90,000 | 1.00 |
| Other professional | 260,469 | 12.95 | 486,804 | 11.86 | 487,147 | 14.36 |
| Technical and paraprofessionals | 0 | 1.64 | 88,476 | 2.00 | 88,476 | 3.00 |
| Clerical and secretarial | 255,248 | 5.44 | 197,005 | 8.12 | 197,474 | 9.12 |
| Skilled Crafts | 0 | 0.00 | 27,012 | 0.00 | 27,012 | 1.00 |
| Service/Maintenance | 118,988 | 5.00 | 79,096 | 6.00 | 81,300 | 4.00 |
| Students | 359,024 | 19.01 | 218,980 | 15.91 | 218,980 | 16.06 |
| Summer Session | 25,895 | 0.00 | 123,099 | 0.00 | 123,100 | 0.00 |
| Staff Benefits | 415,579 | 0.00 | 285,953 | 0.00 | 616,047 | 0.00 |
| TOTAL PERSONAL SERVICES | 2,125,405 | 70.42 | 2,106,886 | 55.14 | 2,440,051 | 58.79 |

FORM 3: PERSONAL SERVICE - PUBLIC SERVICE

| Name: Title: | Missouri State Univ Dr. Michael T. Nietz President 417-836-8500 Audited | • | Estimated | | Projected | |
|---|---|-------|---|-------|---|-------|
| PERSONAL SERVICE CATEGORIES (EXCLUDE EXPEND. ON AUXILIARIES) | Unrestricted Expenditures FY 2004 | FTE | Unrestricted Expenditures FY 2005 | FTE | Unrestricted Expenditures FY 2006 | FTE |
| Professors | 41,490 | 0.00 | 12,162 | 0.16 | | 0.16 |
| Associate Professors | 0 | 0.00 | 0 | 0.00 | 0 | 0.00 |
| Assistant Professors | 0 | 0.00 | 0 | 0.00 | 0 | 0.00 |
| Instructors | 200 | 0.00 | 0 | 0.00 | 0 | 0.00 |
| Lecturers | 0 | 0.00 | 0 | 0.00 | 0 | 0.00 |
| Other Faculty | 17,745 | 8.77 | 17,343 | 0.00 | 17,344 | 0.17 |
| Executive/Administrative/Managerial | 258,053 | 4.00 | 292,733 | 5.00 | 292,859 | 5.00 |
| Other professional | 1,180,013 | 38.94 | 1,588,190 | 48.43 | 1,610,173 | 49.32 |
| Technical and paraprofessionals | 312,095 | 9.00 | 409,861 | 12.00 | 413,482 | 15.00 |
| Clerical and secretarial | 192,601 | 7.76 | 216,802 | 12.78 | 218,520 | 11.73 |
| Skilled Crafts | 0 | 0.00 | 0 | 0.00 | 0 | 0.00 |
| Service/Maintenance | 11,504 | 0.00 | 27,326 | | , | 1.00 |
| Students | 203,885 | 21.92 | 78,335 | 8.71 | 78,335 | 6.03 |
| Summer Session | 41,173 | 0.00 | 22,724 | 0.00 | , | 0.00 |
| Staff Benefits | 760,441 | 0.00 | 611,938 | 0.00 | 678,766 | 0.00 |
| TOTAL PERSONAL SERVICES | 3,019,201 | 90.39 | 3,277,414 | 88.08 | 3,372,461 | 88.41 |

FORM 3: PERSONAL SERVICE - ACADEMIC SUPPORT

| | Missouri State Univ Dr. Michael T. Nietz | • | | | | |
|-------------------------------------|---|--------|--------------|--------|--------------|--------|
| Title: | President | | | | | |
| Phone #: | 417-836-8500 | | | | | |
| | Audited | | Estimated | | Projected | |
| | Unrestricted | | Unrestricted | | Unrestricted | |
| PERSONAL SERVICE CATEGORIES | Expenditures | | Expenditures | | Expenditures | |
| (EXCLUDE EXPEND. ON AUXILIARIES) | FY 2004 | FTE | FY 2005 | FTE | FY 2006 | FTE |
| Professors | 219,871 | 3.30 | 221,220 | 3.41 | 221,635 | 3.41 |
| Associate Professors | 205,231 | 4.00 | 407,987 | 8.00 | 409,435 | 9.00 |
| Assistant Professors | 1,246,176 | 29.00 | 964,211 | 25.00 | 970,908 | 23.00 |
| Instructors | 254,450 | 10.00 | 122,094 | 6.00 | , | 3.00 |
| Lecturers | 211,160 | 2.00 | 357,539 | 6.56 | 356,873 | 10.28 |
| Other Faculty | 60,001 | 19.57 | 166,555 | | 188,740 | 3.00 |
| Executive/Administrative/Managerial | 2,404,909 | 28.00 | 2,590,836 | 26.95 | 2,590,847 | 30.00 |
| Other professional | 2,490,836 | 86.73 | 3,034,769 | 80.14 | 3,061,761 | 81.90 |
| Technical and paraprofessionals | 647,609 | 18.00 | 762,058 | 20.00 | 768,388 | 20.25 |
| Clerical and secretarial | 2,064,530 | 95.58 | 2,624,817 | 104.83 | 2,680,076 | 112.69 |
| Skilled Crafts | 45,984 | 1.00 | 47,844 | 1.00 | 47,844 | 1.00 |
| Service/Maintenance | 42,803 | 1.00 | 42,518 | 1.00 | 42,518 | 1.00 |
| Students | 1,670,948 | 70.97 | 880,662 | 65.27 | 880,664 | 67.48 |
| Summer Session | 125,323 | 0.00 | 298,922 | 0.00 | ; | 0.00 |
| Staff Benefits | 3,053,486 | 0.00 | 2,814,829 | 0.00 | 3,947,475 | 0.00 |
| TOTAL PERSONAL SERVICES | 14,743,316 | 369.15 | 15,336,861 | 348.16 | 16,588,531 | 366.01 |

FORM 3: PERSONAL SERVICE - STUDENT SERVICES

| Name: Title: | Missouri State Univ Dr. Michael T. Nietz President 417-836-8500 Audited | • | Estimated | | Projected | |
|-------------------------------------|---|--------|--------------|--------|--------------|--------|
| | Unrestricted | | Unrestricted | | Unrestricted | |
| PERSONAL SERVICE CATEGORIES | Expenditures | | Expenditures | | Expenditures | |
| (EXCLUDE EXPEND. ON AUXILIARIES) | FY 2004 | FTE | FY 2005 | FTE | FY 2006 | FTE |
| Professors | 35 | 0.00 | 0 | 0.00 | 0 | 0.00 |
| Associate Professors | 0 | 0.00 | 0 | 0.00 | 0 | 0.00 |
| Assistant Professors | 0 | 0.00 | 0 | 0.00 | | 0.00 |
| Instructors | 0 | 0.00 | 0 | 0.00 | | 0.00 |
| Lecturers | 0 | 0.00 | 27,540 | 0.61 | 27,542 | 0.61 |
| Other Faculty | 0 | 18.27 | | 0.00 | 0 | 0.00 |
| Executive/Administrative/Managerial | 748,566 | 14.88 | 801,521 | 11.97 | 801,523 | 11.97 |
| Other professional | 2,407,487 | 119.39 | 2,970,777 | 69.67 | 2,971,965 | 69.10 |
| Technical and paraprofessionals | 288,673 | 11.75 | 312,268 | | | 10.75 |
| Clerical and secretarial | 1,432,530 | 78.75 | 1,644,537 | 73.46 | 1,662,502 | 72.25 |
| Skilled Crafts | 0 | 0.00 | 0 | 0.00 | 0 | 0.00 |
| Service/Maintenance | 24,491 | 2.00 | 22,650 | | , | 0.00 |
| Students | 934,191 | 72.32 | 571,419 | | 571,419 | 44.02 |
| Summer Session | 74,986 | 0.00 | 53,436 | | | 0.00 |
| Staff Benefits | 1,588,321 | 0.00 | 1,331,795 | 0.00 | 2,108,246 | 0.00 |
| TOTAL PERSONAL SERVICES | 7,499,281 | 317.36 | 7,735,943 | 211.04 | 8,535,854 | 208.70 |

FORM 3: PERSONAL SERVICE - INSTITUTIONAL SUPPORT

| Name: Title: | Missouri State Univ Dr. Michael T. Nietz President 417-836-8500 Audited | • | Estimated | | Projected | |
|-------------------------------------|---|--------|------------------------------|--------|------------------------------|--------|
| PERSONAL SERVICE CATEGORIES | Unrestricted Expenditures | | Unrestricted Expenditures | | Unrestricted Expenditures | |
| (EXCLUDE EXPEND. ON AUXILIARIES) | FY 2004 | FTE | FY 2005 | FTE | FY 2006 | FTE |
| Professors | 23,389 | 0.00 | 3,180 | 0.00 | 3,180 | 0.00 |
| Associate Professors | 12,140 | 0.00 | 0 | 0.00 | 0 | 0.00 |
| Assistant Professors | 0 | 0.00 | 0 | 0.00 | 0 | 0.00 |
| Instructors | 0 | 0.00 | 0 | 0.00 | 0 | 0.00 |
| Lecturers | 0 | 0.00 | 0 | 0.00 | | 0.00 |
| Other Faculty | 0 | 30.35 | 0 | 0.00 | | 0.00 |
| Executive/Administrative/Managerial | 1,548,911 | 19.00 | 1,830,862 | 19.00 | 1,830,868 | 19.92 |
| Other professional | 4,239,937 | 105.02 | 4,872,341 | 107.60 | 4,894,927 | 106.60 |
| Technical and paraprofessionals | 872,843 | 27.26 | 1,072,417 | 27.00 | 1,083,528 | 28.00 |
| Clerical and secretarial | 1,822,562 | 81.12 | 2,190,446 | 83.92 | 2,210,462 | 89.50 |
| Skilled Crafts | 248,913 | 8.19 | 291,360 | 10.00 | 293,364 | 10.00 |
| Service/Maintenance | 367,755 | 15.06 | 437,727 | 15.00 | 507,320 | 16.00 |
| Students | 1,128,742 | 47.02 | 485,543 | 40.60 | 485,544 | 38.00 |
| Summer Session | 152,743 | 0.00 | 115,599 | | | 0.00 |
| Staff Benefits | 2,781,284 | 0.00 | 3,364,384 | 0.00 | 3,728,936 | 0.00 |
| TOTAL PERSONAL SERVICES | 13,199,217 | 333.02 | 14,663,859 | 303.12 | 15,153,728 | 308.02 |

FORM 3: PERSONAL SERVICE - PHYSICAL PLANT

| Name: Title: | Missouri State Univ Dr. Michael T. Nietze President 417-836-8500 | • | | | | |
|-------------------------------------|---|--------|---------------------------|--------|---------------------------|--------|
| | Audited Unrestricted | | Estimated Unrestricted | | Projected Unrestricted | |
| PERSONAL SERVICE CATEGORIES | Expenditures | | Expenditures | | Expenditures | |
| (EXCLUDE EXPEND. ON AUXILIARIES) | FY 2004 | FTE | FY 2005 | FTE | FY 2006 | FTE |
| Professors | 0 | 0.00 | 0 | 0.00 | 0 | 0.00 |
| Associate Professors | 0 | 0.00 | 0 | 0.00 | 0 | 0.00 |
| Assistant Professors | 0 | 0.00 | 0 | 0.00 | 0 | 0.00 |
| Instructors | 0 | 0.00 | 0 | 0.00 | 0 | 0.00 |
| Lecturers | 0 | 0.00 | 0 | 0.00 | 0 | 0.00 |
| Other Faculty | 0 | 0.00 | 0 | 0.00 | 0 | 0.00 |
| Executive/Administrative/Managerial | 126,150 | 1.00 | 131,246 | 1.00 | 131,246 | 2.00 |
| Other professional | 446,195 | 11.00 | 455,963 | 11.00 | 455,966 | 9.00 |
| Technical and paraprofessionals | 24,888 | 1.00 | 27,012 | 1.00 | 27,012 | 1.00 |
| Clerical and secretarial | 188,336 | 8.00 | 287,106 | 13.32 | 289,355 | 14.74 |
| Skilled Crafts | 1,256,551 | 43.00 | 1,479,827 | 43.00 | 1,484,938 | 43.00 |
| Service/Maintenance | 2,168,434 | 98.50 | 2,511,125 | 99.50 | 2,552,631 | 100.00 |
| Students | 138,681 | 16.16 | 78,066 | 7.02 | 78,066 | 6.26 |
| Summer Session | 3,869 | 0.00 | 2,000 | 0.00 | 2,000 | 0.00 |
| Staff Benefits | 1,400,685 | 0.00 | 1,335,321 | 0.00 | 1,892,223 | 0.00 |
| TOTAL PERSONAL SERVICES | 5,753,790 | 178.66 | 6,307,666 | 175.84 | 6,913,438 | 176.00 |

UNRESTRICTED EDUCATION AND GENERAL CORE BUDGET REQUEST ANALYSIS FORM 4

Department: Higher Education

Level 2:Missouri State University System (formerly Southwest Missouri State University)Level 3:Springfield, West Plains and Mountain Grove Campuses

I. UNIVERSITY MISSION

Missouri State University (formally Southwest Missouri State University) is a multi-campus metropolitan university system with a statewide mission in public affairs whose purpose is to develop educated persons while focusing on five themes: professional education, health, business and economic development, creative arts, and science and the environment.

In a campus ceremony on March 17, 2005, the 100th anniversary of Founders' Day, Governor Matt Blunt signed Senate Bill 98, which included changing Southwest Missouri State University's name to Missouri State University.

Missouri State is the second largest university in the state with a total enrollment approaching 21,000.

Missouri State intends to achieve five goals:

- <u>Democratize society</u> higher education will be increasingly crucial to individuals being in 21st century society, and SMS will accomplish this goal by ensuring access to high quality public education for students from diverse backgrounds.
- <u>Incubate new ideas</u> universities will continue to be the source of most new scientific discoveries and technological innovations, and toward that end, SMS will expand its research investments and initiatives.
- <u>Imagine Missouri's future</u> our campus will be an institution where we educate one another about choices concerning priorities and values through open and informed dialogue and scholarly engagement.
- <u>Help make that future</u> our graduates should be well-informed, confident and conscientious leaders, the result of both a breadth of opportunities and a depth of learning that comes from rigorous standards in the classroom, in research, and in extracurricular activities.
- <u>Model ethical behavior</u> to be true to our statewide mission in public affairs, we must be an
 institution known not just for the quality of its outcomes, but also the constant integrity of
 how it does its work, especially when it comes to inclusiveness and social progress.

II. DESCRIPTION

Missouri State System

Missouri State campuses are structured to address the special needs of the urban and rural populations they serve. Missouri State University-Springfield is a selective admissions, graduate level teaching and research institution. Missouri State University-West Plains is an open admissions campus serving seven counties in south central Missouri. Missouri State University - Mountain Grove serves Missouri's fruit industry through operation of the State Fruit Experiment Station. The Missouri State University-Extended Campus provides anytime, anyplace learning opportunities through telecourses, Internet-based instruction and through its interactive video network (BearNet) and subnetworks (GrizzNet and VineNet). In addition, the university operates several special campuses to meet the needs of Missourians and Missouri State students, including a branch campus at Liaoning Normal University in Dalian, China. The university also operates the Bull Shoals Field Station near Forsyth, Baker's Acres and Observatory near Marshfield, the Missouri State Graduate Center in Joplin, and the William H. Darr Agricultural Center in southwest Springfield.

Public Affairs

Missouri State is distinguished by its statewide mission in public affairs, a campus-wide commitment to foster competence and responsibility in the common vocation of citizenship. Integrated throughout the student experience, the public affairs mission seeks to develop citizens of enhanced character, more sensitive to the needs of community, more competent and committed in their ability to contribute to society, and more civil in their habits of thought, speech and action.

Public affairs are manifested across campus in a number of forms. A Citizenship and Service-Learning program allows students to engage in community service and apply academic knowledge to solve real-life problems while earning academic credit. A junior-level Capstone Course immerses students in current public affairs issues, encouraging them to view the public implications of their chosen discipline. The Campus Volunteer Center matches students, faculty and staff with community volunteer opportunities.

Missouri State is the host campus for the Missouri Campus Compact, a statewide coalition of university and college presidents dedicated "to helping students develop the values and skills of civic participation through involvement in public service." A series of speakers have come to campus to address citizenship and other public affairs issues. In addition, Missouri State hosts a Public Affairs Conference, which brings a variety of noteworthy speakers from around the country to the Springfield campus.

History

Missouri State University was founded as the Missouri State Normal School, Fourth District, by legislative action on March 17, 1905. Missouri State first opened its doors in June 1906. The name was changed to Southwest Missouri State Teachers College in 1919, Southwest Missouri

State College in 1946, and Southwest Missouri State University in 1972. Each new name has reflected the changed nature of the institution. After 100 years and four name changes, Missouri State is a comprehensive state university system offering a wide variety of programs and services to its students and the citizens of the state.

MISSOURI STATE UNIVERSITY – Springfield Campus

The main campus of Missouri State University is located in the state's third largest city with a metropolitan service area of approximately 385,000. Its student body is geographically diverse, with students from all of the 114 counties in Missouri, and from 49 states and 80 foreign countries. Since 1986, more than 250 National Merit Finalists have enrolled at Missouri State. The university currently has nearly 450 valedictorians and salutatorians in its student body.

Academic Programs

Missouri State's Springfield Campus offers more that 140 degree programs and options within 44 academic departments. The university is accredited by the North Central Association of Colleges and Secondary Schools as well as by 23 professional associations, including the National Council for Accreditation of Teacher Education (NCATE), National Association of Schools of Music, National Association of Schools for Public Affairs and Administration, the National Collegiate Athletic Association, the American Chemical Society, the Council on Social Work Education, and the American Assembly of Collegiate Schools of Business. The university's academic programs are organized within nine colleges: Arts and Letters, Business Administration, Education, Health and Human Services, Humanities and Public Affairs, Natural and Applied Sciences, Continuing Education and the Extended University, Graduate College and the University College.

The university has a wide variety of international education programs available to students including programs in London, Costa Rica, Chile, Brazil, India and China; and has established a branch campus at Liaoning Normal University in Dalian, China. Missouri State also is a member of the International Student Exchange Consortium, which provides for reciprocal exchanges to programs in more than 30 countries. In addition, Missouri State's College of Continuing Education and the Extended University offers a wide variety of programs, both credit and non-credit, for adult students who are returning to college. Numerous courses tailored to meet the needs of area employers are offered, as well. Missouri State has the largest cooperative program in the state, with more than 1,200 students participating in internships in the public and private sectors.

Academic Excellence

The average ACT score of entering freshmen remains above both the state and national averages. The average ACT score for first-time freshmen was 23.6 in fall 2004 compared to 21.7 in fall 1995. With the planned full implementation of selective admission standards over the next several years, the academic profile of entering freshmen will continue to improve.

Further evidence of academic excellence at Missouri State has been the recognition that student teams have received in regional and national student competitions in a number of areas, including debate, advertising and media, journalism and film. The Honors College at Missouri State offers extraordinary opportunities for outstanding students.

Research

The principal focus of the university is applied research geared to serving the needs of diverse constituencies in the public and private sectors. Faculty are encouraged to pursue their individual and scholarly activities. The university also engages in cooperative research projects coordinated through a variety of research centers. Among these are the Center for Social Sciences and Public Policy Research, which conducts surveys and polls on a variety of issues aimed at meeting community and state concerns; the Center for Resource Planning and Management, which conducts research throughout southwest Missouri focusing on local government planning and health needs; and the Center for Archaeological Research, which conducts studies to discover and identify the artifacts of early civilizations.

Missouri State's Jordan Valley Innovation Center focuses on applied research in biomaterials, nano-technologies, advanced technologies, advanced manufacturing, genomics/proteomics, bio-systems software engineering and bio-medical instrument development. Missouri State is a member of Research Alliance of Missouri (RAM), a statewide coalition of universities and other higher education institutions conducting research in Missouri.

MISSOURI STATE UNIVERSITY – West Plains

The West Plains Campus is a teaching institution of higher education offering two-year associate of arts, associate of science and associate of applied science degrees, certificates and other courses as needed by employers and citizens of the area served. The college provides a liberal arts transfer curriculum at the freshman and sophomore levels, selected occupational programs, and a variety of continuing education courses.

History

Missouri State University -West Plains was founded in 1963 as the West Plains Residence Center. In 1977, the Southwest Missouri State University Board of Regents and, subsequently, the Missouri General Assembly, designated the name West Plains Campus of Southwest Missouri State University to replace Residence Center. In 1981, the legislature enacted a permanent status bill for the campus. In 1991, the legislature passed House Bill 51 which gave the West Plains Campus the authority to offer "one-year certificates, two-year associate degrees and credit and non-credit courses." In 2005, the legislature passed Senate Bill 98 which included changing Southwest Missouri State University's name to Missouri State University.

The fall 2004 maximum headcount enrollment was 1,651 students. The majority of students come from a seven-county area of the south-central Missouri Ozarks region and from adjacent areas in north Arkansas.

Academic Programs

The college offers an associate of arts (A.A.) degree in general studies and an associate of science degree (A.S.) in nursing. Missouri State University -West Plains also offers associate of applied science degrees (A.A.S.) in business, child development, computer technology, enology, entrepreneurship, general agriculture, general technology, industrial technology, law enforcement and viticulture. Community-oriented continuing education courses also are offered at the West Plains campus, as well as selected intersession and upper-level courses offered through the university departments and the continuing education office.

Missouri State University -West Plains also offers courses at extended campuses in Houston and Mountain Grove, Missouri. The associate of arts degree in general studies can be completed at the Mountain Grove Campus. The program at Mountain Grove is housed in Shannon Hall, and the program at Houston is housed in the Houston Higher Education Center.

As part of an educational cooperation project between Liaoning Normal University and the Missouri State University System, Missouri State University -West Plains offers the associate of arts degree in general studies at the Missouri State University- Liaoning Normal University Branch Campus in Dalian, People's Republic of China.

The college is accredited by the Higher Learning Commission and is a member of the North Central Association.

The nursing program has full accreditation from the National League for Nursing. Missouri State University -West Plains is a member of the American Association of Community Colleges and the Missouri Community College Association.

MISSOURI STATE UNIVERSITY-Mountain Grove Campus

Missouri State University-Mountain Grove has a legislative mandate to generate knowledge through research and to disseminate this knowledge for the economic development of the Missouri fruit industry.

The Mountain Grove Campus is home to the State Fruit Experiment Station which was established by a legislative act in 1899 and is the oldest identifiable segment of Missouri State. Until 1974, the station was operated as a state agency under a board of trustees appointed by the governor. As a result of the Omnibus State Reorganization Act of 1974, administrative responsibility for the State Fruit Experiment Station was given to the Board of Governors of Missouri State. Following university reorganization in 1994, the station was assigned to the Department of Fruit Science in the College of Natural and Applied Sciences.

The staff includes the director and seven research faculty trained at the doctoral level, and three professional staff trained at the master's level. In addition to carrying out research and advisory

programs, the faculty teach and guide graduate students in their thesis research for the Master of Science degree and provide courses for undergraduate students interested in fruit science.

Research

Research is conducted in pomology, enology, viticulture, plant pathology, entomology, molecular genetics and plant physiology. The fruit crops under investigation include apples, grapes, blueberries, peaches, strawberries, blackberries and raspberries, as well as species of lesser economic importance. Information derived from the station's research is disseminated through advisory programs to fruit growers and processors throughout Missouri through bulletins, newsletters, a newspaper column, conferences, workshops and personal consultation.

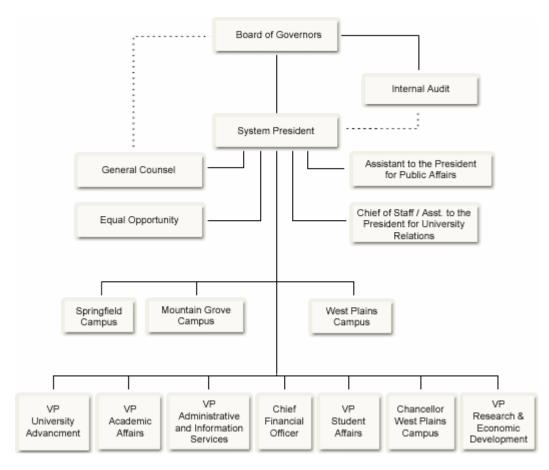
The station is the site of extensive testing of new fruit varieties and selections from throughout the world for their adaptability to Missouri soil and climate and their resistance to diseases. Research on the culture of fruit crops is conducted on nutrient and water requirements, pruning and training systems, growth regulators, and rootstocks. Plant pathogens and insect pests are studied for clues which may help in reducing their damage to fruit crops. Research on the reduction of pesticides used for control of diseases, insects and weeds is a major effort.

Located in a natural grape environment, the station has been the site of extensive grape experimentation since 1900, including some of the first experiments in the United States on grafting rootstocks on American grapes. Today, special emphasis is given to research on the hybrid grape varieties and their wines. One of only three USDA quarantine facilities for the introduction and virus testing of grapes from outside the United States is located at the station. The station's research and advisory programs have been instrumental in the revival of the state's grape and wine industry. Research and services provided at Missouri State University-Mountain Grove for mid-America is on a par with Cornell (East) and the University of California-Davis (West).

Mid-America Viticulture and Enology Center

In addition to the State Fruit Experiment Station, Missouri State University-Mountain Grove houses the Mid-America Viticulture and Enology Center, a premier provider of grape and wine research. Activities include research concerning new and more disease-resistant grape varieties and training for the workforce the expanding grape and wine industry needs. MVEC is also working to develop innovative vinification techniques and value-added products such as fruit brandies and specialty wines.

Missouri State University System Chart B



| Institution: Missouri State University-Syst Name: Dr. Michael T. Nietzel Title: President Phone #: 417-836-8500 | tem | | |
|--|------------|--------------|--------------|
| MISSION STATEMENT | | | |
| See pages 21-2 | 27 | | |
| DESCRIPTION | | | |
| See pages 21-2 | 27 | | |
| Performance & Activity Measures | | | |
| Total On-Campus FTE Enrollment | FY 2005 | FY 2006 | FY 2007 PROJ |
| a. Percentage Out-of-State Enrollment | 9.00% | 9.87% | 9.87% |
| Numerical Out-of-State Enrollment | 1276.7 | 1491 | 1491 |
| b. Percentage Out-of-District Enrollment (Two-years only) | n/a | n/a | n/a |
| Numerical Out-of-District Enrollment (Two-years only) | n/a | n/a | n/a |
| NUMERICAL TOTAL | 1279.7 | 1491 | 1491 |
| Total Off-campus FTE Enrollment | FY 2005 | EV 2006 | FY 2007 PROJ |
| Numerical Enrollment at Off-campus Sites | 980.2 | 898 | 898 |
| | EV 0005 | EV 0000 | |
| Number of Degrees/Certificates | FY 2005 | | FY 2007 PROJ |
| One-year Certificates | n/a | n/a | n/a n/a |
| Two-year Certificates | n/a | n/a | |
| Associate Bachelor | 255 | 260 2.593 | |
| | , , | 1 | 2,593 |
| Graduate | 849 | | |
| TOTAL | 3,641 | 3,611 | 3,611 |
| Total Credit Hour Production | FY 2005 | FY 2006 | FY 2007 PROJ |
| | 452,917 | 481,780 | 481,780 |
| Institutional Scholarships/Fellowships: | FY 2005 | FY 2006 | FY 2007 PROJ |
| a. Number of Merit-based Scholarships awarded | 3,690 | 3,690 | 3,875 |
| Dollar amount awarded | 12,598,760 | 13,228,698 | 13,890,133 |
| b. Number of Need-based Scholarships awarded | 9,513 | 9,513 | 9,989 |
| Dollar amount awarded | 18,832,431 | 19,774,053 | 20,762,755 |
| c. Number of Athletic Scholarships awarded | 360 | 360 | 378 |
| Dollar amount awarded | 3,718,362 | 3,904,280 | 4,099,494 |
| Total Number of Scholarships Awarded | 13.563 | 13,563 | 14.241 |
| | | | |

| Institution: | Missouri State University-System |
|--------------|----------------------------------|
| Name: | Dr. Michael T. Nietzel |
| Title: | President |
| Phone #: | 417-836-8500 |
| | |

IV. GROSS SQUARE FOOTAGE (Physical Plant)

Indicate the total nonauxiliary gross square footage to be maintained by your institutuion during FY 2005.

| Square feet | |
|-------------|--|
| Square reer | |

2,761,973

List all new construction or razing of buildings that is to be completed in FY 2006 that will change the gross square footage data provided above. Indicate whether the change is an increase or decrease in square footage, the type of space modifications, the resulting change in nonauxiliary gross square feet, and the number of months the square footage will be in effect during FY 2006. If no changes occur, indicate "No change."

| | Gross Sq ft | Number of Months in | Gross sq. ft. |
|-----------------------------|------------------|------------------------|---------------|
| Type of Project or | Increase or | Effect in | Increase or |
| Space Modification | Decrease | FY 2006 | Decrease |
| 1 Intermodal Transfer Facil | ity 370,480.00 | 6 | 185,240.00 |
| 2 Jordan Valley Innovation | Center 92,233.00 | 12 | 92,233.00 |
| 3 | | | |
| 4 | 400 740 00 | | 077 470 00 |
| TOTAL | 462,713.00 | | 277,473.00 |

V. SALARY INCREASE COMPARISONS

List the approximate percentage salary increases provided or anticipated for staff as indicated below.

| Occupational | FY 2005 over | FY 2006 over |
|-------------------------------------|--------------|--------------|
| Category | FY 2004 (%) | FY 2005 (%) |
| Professors | 2.0% | 2.0% |
| Associate Professors | 2.0% | 2.0% |
| Assistant Professors | 2.0% | 2.0% |
| Instructors | 2.0% | 2.0% |
| Lecturers | 2.0% | 2.0% |
| Other Faculty | 2.0% | 2.0% |
| Executive/Administrative/Managerial | 2.0% | 2.0% |
| Other Professional | 2.0% | 2.0% |
| Technical and paraprofessionals | 2.0% | 2.0% |
| Clerical and secretarial | 2.0% | 2.0% |
| Skilled Crafts | 2.0% | 2.0% |
| Service/Maintenance | 2.0% | 2.0% |
| Students and all others | 2.0% | 2.0% |

VI. DISTRICT PROPERTY TAX INFORMATION (Community Colleges Only)

| | FY 2004 | FY 2005 | FY 2006 |
|---------------------------------|---------|---------|---------|
| 1 Total assessed valuation | n/a | n/a | n/a |
| 2 Operating levee per \$100 | n/a | n/a | n/a |
| 3 Other levies/ \$100 (specify) | n/a | n/a | n/a |
| | n/a | n/a | n/a |

| Institution: Missouri State University-West P | lains Campu | IS | | |
|--|-------------|---|--|---|
| Name: Dr. Michael T. Nietzel | | | | |
| Title: President | | | | |
| Phone #: 417-836-8500 | | | | |
| MISSION STATEMENT | | | | |
| See pages 21-27 | | | | |
| | | | | |
| DESCRIPTION | | | | |
| See pages 21-27 | | | | |
| | | | | |
| Performance & Activity Measures | | | | |
| Total On-Campus FTE Enrollment | | FY 2005 | FY 2006 | FY 2007 PRO |
| a. Percentage Out-of-State Enrollment | | 4.40% | 4.50% | 4.50 |
| Numerical Out-of-State Enrollment | | 72 | 70 | 1 |
| b. Percentage Out-of-District Enrollment (Two-years only) | n/a | | n/a | |
| Numerical Out-of-District Enrollment (Two-years only) | n/a | | n/a | |
| NUMERICAL TOTAL | | 72 | 70 | - |
| | | | | |
| Total Off-campus FTE Enrollment | | FY 2005 | FY 2006 | FY 2007 PRO |
| Numerical Enrollment at Off-campus Sites | | 449 | 440 | 43 |
| | | | | |
| Number of Degrees/Certificates | | FY 2005 | FY 2006 | FY 2007 PRO |
| One-year Certificates | n/a | | n/a | |
| Two-year Certificates | | | | |
| | n/a | | n/a | |
| Associate | n/a | 255 | n/a 260 | 26 |
| | n/a n/a | 255 | ., | 20 |
| Associate | | 255 | 260 | 26 |
| Associate Bachelor | n/a | 255 255 | 260 n/a | |
| Associate Bachelor Graduate TOTAL | n/a | 255 | 260 n/a n/a 270 | 26 |
| Associate Bachelor Graduate | n/a | 255 FY 2005 | 260 n/a n/a 270 FY 2006 | 26 FY 2007 PRO |
| Associate Bachelor Graduate TOTAL | n/a | 255 | 260 n/a n/a 270 FY 2006 32,500 | 20 FY 2007 PRO 33,00 |
| Associate Bachelor Graduate TOTAL Total Credit Hour Production | n/a | 255 FY 2005 | 260 n/a n/a 270 FY 2006 32,500 | 20 FY 2007 PRO 33,00 |
| Associate Bachelor Graduate TOTAL Total Credit Hour Production | n/a | 255 FY 2005 31,784 | 260 n/a n/a 270 FY 2006 32,500 | 2007 PRO 33,00 FY 2007 PRO |
| Associate Bachelor Graduate TOTAL Total Credit Hour Production Institutional Scholarships/Fellowships: a. Number of Merit-based Scholarships awarded Dollar amount awarded | n/a | 255 FY 2005 31,784 FY 2005 | 260 n/a n/a 270 FY 2006 32,500 FY 2006 | EY 2007 PRO 33,00 FY 2007 PRO 3(|
| Associate Bachelor Graduate TOTAL Total Credit Hour Production Institutional Scholarships/Fellowships: a. Number of Merit-based Scholarships awarded | n/a | 255 FY 2005 31,784 FY 2005 254 | 260 n/a n/a 270 FY 2006 32,500 FY 2006 291 | FY 2007 PRC 33,00 FY 2007 PRC 34 220,00 |
| Associate Bachelor Graduate TOTAL Total Credit Hour Production Institutional Scholarships/Fellowships: a. Number of Merit-based Scholarships awarded Dollar amount awarded | n/a n/a | 255 FY 2005 31,784 FY 2005 254 255,451 | 260 n/a n/a 270 FY 2006 32,500 FY 2006 291 217,370 | FY 2007 PRC 33,00 FY 2007 PRC 33 220,0 93 |
| Associate Bachelor Graduate TOTAL Total Credit Hour Production Institutional Scholarships/Fellowships: a. Number of Merit-based Scholarships awarded Dollar amount awarded b. Number of Need-based Scholarships awarded | n/a n/a | 255 FY 2005 31,784 FY 2005 254 255,451 933 | 260 n/a n/a 270 FY 2006 32,500 FY 2006 291 217,370 920 | FY 2007 PRC 33,00 FY 2007 PRC 34 220,00 93 2,400,00 |
| Associate Bachelor Graduate TOTAL Total Credit Hour Production Institutional Scholarships/Fellowships: a. Number of Merit-based Scholarships awarded Dollar amount awarded b. Number of Need-based Scholarships awarded Dollar amount awarded | n/a n/a | 255 FY 2005 31,784 FY 2005 254 255,451 933 2,654,110 | 260 n/a n/a 270 FY 2006 32,500 FY 2006 291 217,370 920 2,365,000 | FY 2007 PRO 33,00 FY 2007 PRO 30 220,00 90 2,400,00 |
| Associate Bachelor Graduate TOTAL Total Credit Hour Production Institutional Scholarships/Fellowships: a. Number of Merit-based Scholarships awarded Dollar amount awarded b. Number of Need-based Scholarships awarded Dollar amount awarded c. Number of Athletic Scholarships awarded | n/a n/a | 255 FY 2005 31,784 FY 2005 254 255,451 933 2,654,110 30 | 260 n/a n/a 270 FY 2006 32,500 FY 2006 291 217,370 920 2,365,000 35 | FY 2007 PRO 33,00 FY 2007 PRO 33,00 FY 2007 PRO 30,00 220,00 220,00 220,00 2,400,00 240,00 1,26 |

| Institution: | Missouri State University-West Plains Campus |
|--------------|--|
| Name: | Dr. Michael T. Nietzel |
| Title: | President |
| Phone #: | 417-836-8500 |
| | |

IV. GROSS SQUARE FOOTAGE (Physical Plant)

Indicate the total nonauxiliary gross square footage to be maintained by your institutuion during FY 2005.

169,315

List all new construction or razing of buildings that is to be completed in FY 2006 that will change the gross square footage data provided above. Indicate whether the change is an increase or decrease in square footage, the type of space modifications, the resulting change in nonauxiliary gross square feet, and the number of months the square footage will be in effect during FY 2006. If no changes occur, indicate "No change."

| | | | Number of | Annualized |
|---|--------------------|-------------|-----------|---------------|
| | | Gross Sq ft | Months in | Gross sq. ft. |
| | Type of Project or | Increase or | Effect in | Increase or |
| | Space Modification | Decrease | FY 2006 | Decrease |
| | No change. | | | |
| 2 | | | | |
| 3 | | | | |
| 4 | | | | |
| | TOTAL | 0 | | 0 |

V. SALARY INCREASE COMPARISONS

List the approximate percentage salary increases provided or anticipated for staff as indicated below.

| Occupational | FY 2005 over | FY 2006 over |
|-------------------------------------|--------------|--------------|
| Category | FY 2004 (%) | FY 2005 (%) |
| Professors | 2.0% | 2.0% |
| Associate Professors | 2.0% | 2.0% |
| Assistant Professors | 2.0% | 2.0% |
| Instructors | 2.0% | 2.0% |
| Lecturers | 2.0% | 2.0% |
| Other Faculty | 2.0% | 2.0% |
| Executive/Administrative/Managerial | 2.0% | 2.0% |
| Other Professional | 2.0% | 2.0% |
| Technical and paraprofessionals | 2.0% | 2.0% |
| Clerical and secretarial | 2.0% | 2.0% |
| Skilled Crafts | 2.0% | 2.0% |
| Service/Maintenance | 2.0% | 2.0% |
| Students and all others | 2.0% | 2.0% |

VI. DISTRICT PROPERTY TAX INFORMATION (Community Colleges Only)

| | FY 20 | 004 F | Y 2005 | FY 2006 |
|---------------------------------|-------|-------|--------|---------|
| 1 Total assessed valuation | n/a | n/a | n/a | |
| 2 Operating levee per \$100 | n/a | n/a | n/a | |
| 3 Other levies/ \$100 (specify) | n/a | n/a | n/a | |
| | n/a | n/a | n/a | |

UNRESTRICTED EDUCATION AND GENERAL NEW DECISION ITEM AND REQUEST FORM 5

Department: Level 2: Level 3: Decision Item Name: Decision Item Rank:

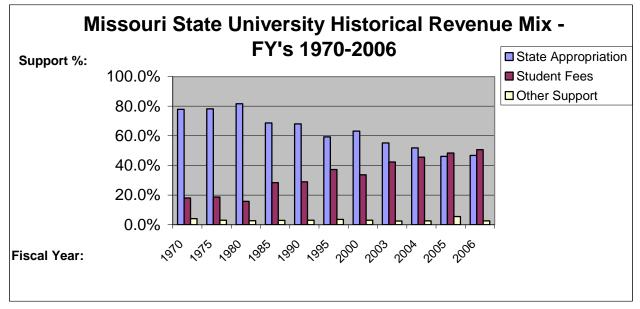
Higher Education Missouri State University System Springfield, West Plains, and Mountain Grove Campuses, Equitable Per Student Funding 01

I. Purpose and Criteria

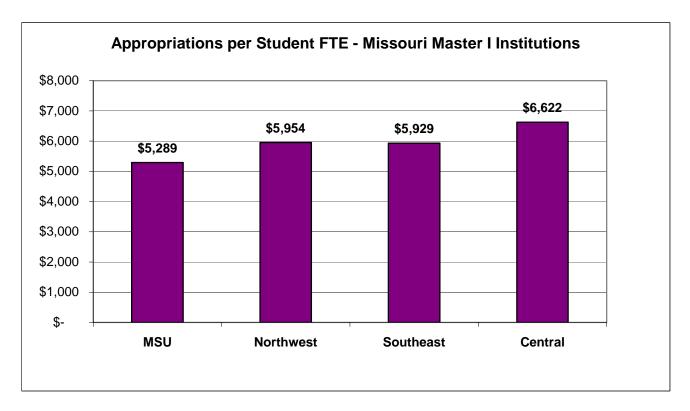
We request progress toward equal distribution of state investment in higher education in the form of equitable per student (FTE) funding among comparable four-year higher education institutions.

State investment in Missouri State University's students' education has consistently declined over the last three decades. In 1970, appropriations funded 78% of the cost of our students' education; in 2006 that support has dropped to only 46%.

When costs such as health care and technology continue to rise while state funding drops, our students are forced to shoulder more and more of the growing burden. For Fiscal Year 2006, we developed a budget that identified the unavoidable increases in our costs such as retirement contributions and healthcare fringe benefits, determined programmatic needs and funded a 2% across-the-board salary increase. With level state funding, an increase in student fees was necessary to address the needs and concerns of our stakeholders (students, faculty, staff, citizens, bondholders, vendors and so forth). If fees are forced higher to make up for losses in state support, increasing numbers of students will lose access to their education. The following graph illustrates the continued decline in State support and growing burden to our students.



Missouri State University's students are not only picking up more of the cost of their education compared to their predecessors, they are also picking up more of that cost than their fellow Missouri students, as demonstrated in the following chart.

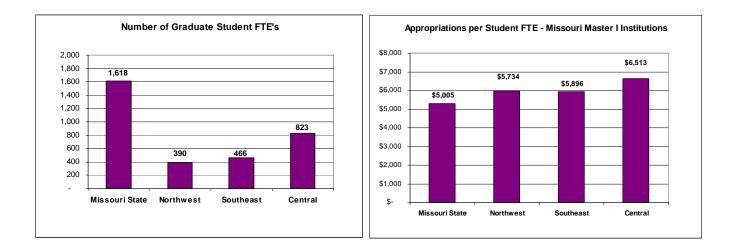


How did Missouri State arrive at a funding level so much less than our Missouri peers? The *Report of the House Sub-Committee on Appropriations-Higher Education Equity Funding* of February, 2002 (Fraser Report) attributes the problem as follows: "Changes made in the early 1980's to the formula used to distribute state funds to Missouri's four-year colleges and universities have created funding inequities that deny students, current and potential, equal affordable access to quality higher education." In short, Missouri State's record enrollment and the disconnection of funding to student enrollment have come together to penalize our students.

Missouri State set a new enrollment record in fall 2004 with a total of 20,792 students, up 0.7 percent (147 students) over fall 2003 total of 20,645. This was the seventh consecutive year the Missouri State System has experienced growth in enrollment.

Our student enrollment continues to grow, and Missouri State continues to strive towards the performance measures and statewide mission approved by our governing Board and our State. Our selective admissions strategy has been successful, resulting in the average ACT score for entering freshman increasing from 21.7 in fall 1995 to 23.6 in fall 2004. We have increased access via a multi-campus system whereby four-year completion programs are now offered at Missouri State West Plains, as well as through the use of distance learning technologies.

Our graduate program has added 19 new master's degree programs, one stand-alone and one cooperative doctorate since 1995. These programs are in high impact areas and contribute to important work force needs in healthcare. FTE Graduate enrollment has increased from 529 in fall 1989 to 1,618 in fall 2004; this is a 206% increase in students whose programs are typically more expensive than undergraduate programs. Below is a comparison of Missouri State's graduate enrollment to this same set of Missouri institutions.



The two comparisons, appropriations per student FTE and graduate student percentages by institution, illustrate not only the inequity in funding but also Missouri State's greater than average number of students enrolled in higher cost graduate programs.

II. Description

To fully describe the problem, we must evaluate the appropriation per student FTE at Missouri's comparable four-year higher education institutions, and compare Missouri State to the average. The analysis is as follows:

| Master's I: | Fall 2004 Undergrad Enrollment | Fall 2004 Grad Enrollment | Fall 2004 Grad Percent | Fall 2004 Total Enrollment | FY2006 Appropriation | | propriation per FTE |
|---|--------------------------------------|---------------------------------|------------------------------|----------------------------------|-------------------------|----|-----------------------------------|
| Missouri State | 13,564 | 1,618 | 12% | , | 80,295,971 | \$ | 5,289 |
| Northwest | 4,626 | 390 | 8% | 5,016 | 29,866,436 | \$ | 5,954 |
| Southeast | 6,927 | 466 | 7% | 7,393 | 43,832,008 | \$ | 5,929 |
| Central | 7,305 | 823 | 11% | 8,128 | 53,827,478 | \$ | 6,622 |
| Totals/Average | 32,422 | 3,297 | 10% | 35,719 | 207,821,893 | \$ | 5,818 |
| Average appropriation per student FTE Missouri State University appropriation per student FTE Difference (shortage appropriation per student FTE) | | | | | | | 5,818 5,289 529 |
| Missouri State U Total appropria *Student FTE m | Jniversity Fall : | 2004 Enrollme e necessary to | ent o bring Miss | | average * | \$ | 529 15,182 8,031,278 |
| | | | | | | | |

Statistics:

III. Cost Explanation

The previous information illustrates the existing funding inequity. In this cost explanation section, we will explain the use of the equity payment.

Missouri State University intends to achieve five goals:

- <u>Democratize society</u> higher education will be increasingly crucial to individuals being successful
 participants in 21st century society, and Missouri State will accomplish this goal by ensuring access to
 high-quality public education for students from diverse backgrounds.
- <u>Incubate new ideas</u> universities will continue to be the source of most new scientific discoveries and technological innovations, and toward that end, Missouri State will expand its research investments and initiatives.
- <u>Imagine Missouri's future</u> our campus will be an institution where we educate one another about choices concerning priorities and values through open and informed dialogue and scholarly engagement.
- <u>Help make that future</u> our graduates should be well-informed, confident and conscientious leaders, the result of both a breadth of opportunities and a depth of learning that comes from rigorous standards in the classroom, in research, and in extracurricular activities.
- <u>Model ethical behavior</u> to be true to our statewide mission in public affairs, we must be an institution known not just for the quality of its outcomes, but also the constant integrity of how it does its work, especially when it comes to inclusiveness and social progress.

In order to accomplish these five goals, Missouri State will focus on eight priorities:

| Faculty and Staff Salaries | \$3,000,000 |
|---|-------------|
| Attracting and retaining outstanding faculty and staff is key | |
| to the University's success now and in the future. Past inequity | |
| in funding has not allowed salaries to keep pace with competition. | |
| Implementing the Statewide Mission in Public Affairs The University will continue to fund initiatives that help the statewide mission in public affairs mature and expand, both on campus and off. | \$ 550,000 |
| Instructional and Research Equipment Annual expenditures for laboratory apparatus maintenance, repair and replacement are necessary to provide relevant educational experiences and enhance research success. | \$2,500,000 |
| Current Operating Expense Over time, the inequity in funding has eroded the operating budgets for all academic units. An infusion of funding will begin to rectify that situation. | \$1,200,000 |
| Distance Learning and Instructional Technology Missourians benefit from the availability of high-quality affordable distance learning opportunities. To be successful with distance learning, the University must have the necessary technology infrastructure. | \$1,000,000 |

| West Plains Campus The two-year campus in West Plains serves the educational needs of seven counties in south central Missouri. To continue providing these opportunities, salaries for faculty and staff must be enhanced. | \$ 750,000 |
|--|--------------------|
| Library An outstanding library is the foundation for excellence by both faculty and students. The library also supports the expanding research enterprise. | \$1,000,000 |
| Strengthening the Graduate Program The University provides quality graduate programs for southwest Missouri and the entire state. In order to support the expanding program, additional funds are needed for the recruitment and support of graduate assistants and the research activities that are a cornerstone of premier graduate programs. | \$2,500,000 |
| TOTAL | \$12,500,000 |
| Less equity payments already received:Fiscal year 2002 appropriation1,944,835Fiscal year 2004 appropriation1,944,835 | |
| Estimated equity needs still unfunded | <u>\$8,610,330</u> |

To date, we have received two equity payments, which are listed in the chart. The remaining unmet need is comparable with our calculation of equity funding shortage outlined in section *II. Description*.

Our request is for **\$2,677,093** (our calculated equity funding shortfall divided over three years.) We plan to request two additional payments of this same amount in our next two appropriations requests.

IV. Evaluation

We will continue to compare our per student FTE funding to comparable Missouri institutions and modify our future requests if necessary. Barring future cuts to appropriations, these requests will fund the numerous projects and needs encompassed in the chart above. Bringing funding to an equal level for the four comparable Master's I institutions in Missouri will also serve to distribute citizens' tax dollars to all Missouri students at these institutions more equitably.

UNRESTRICTED EDUCATION AND GENERAL NEW DECISION ITEM AND REQUEST FORM 5

Department: Level 2: Level 3: Decision Item Name: Higher Education Missouri State University Springfield, West Plains, and Mountain Grove Campuses, **Restoration of Excess Cuts to Higher Education - Fiscal Year 2003 & Fiscal Year 2004 Appropriations** 02

Decision Item Rank:

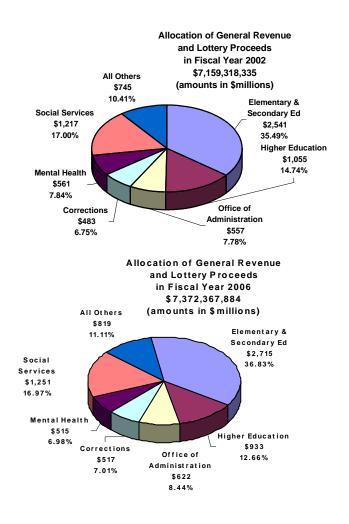
I. Purpose and Criteria

In Fiscal Year 2006, the Missouri General Assembly appropriated the same amount as in Fiscal Year 2005. While we acknowledge the necessity of this decision, the lack of increase in state support of post-secondary education creates difficulty in funding the costs of education without increasing the amount we charge students.

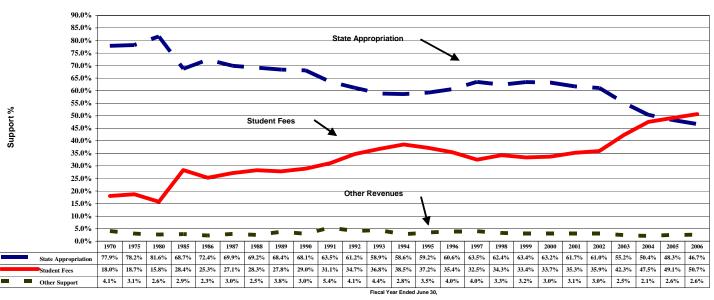
When Missouri's economy experienced declining revenues needed to fund various programs, the Missouri General Assembly took a disproportionate share of funding from public higher education to balance the Fiscal Year 2003 and Fiscal Year 2004 budgets. We understood the need to reduce spending as revenues decline. However, higher education is a recognized investment in our citizens and their well-being, and this investment must be restored if Missouri is to remain competitive with other states.

Even considering Missouri State University's (Missouri State's) share of additional revenue in FY05, our state appropriation is still more than \$700,000 less than the amount appropriated in Fiscal Year 1999. Missouri State has still not recovered its lost educational investments previous legislatures carefully considered and deliberately funded.

Missouri's state support of public higher education *declined* as a percentage of the overall **general revenue and lottery proceeds** from **14.74%** in Fiscal Year 2002 to **12.66%** in Fiscal Year 2006. Consequently, Missouri State's student fees now represent a greater



share of its general operating budget at 50.7% compared to the state's contribution of 46.7% of the budget. The following graph illustrates this decline, as well as the increasing burden of Missouri's students:



Missouri State University Historical Revenue Mix

While history, and these figures, support the need to restore funding lost through excessive higher education cuts, there is also the argument that these dollars should be a priority to restore out of the following logic. The cuts sustained by higher education in Fiscal Year 2003 and Fiscal Year 2004 were not carefully evaluated and based on programatic or even service evaluations. These were not the result of careful deliberation, but rather an act necessary to balance a state budget. While we understand that need, and accept our state's decision, we know it was a short-term solution. Short-term solutions are not strategic, nor do they usually reflect effective public policy. There is no question that Missouri's economy and the eventual quality of life for all of Missouri's citizens will suffer from excess appropriation cuts to higher education if it is not restored.

II. Description

Normally, within the description in a funding request we would describe the particular program and how it would provide for the need we have justified. But this request is to restore funding for years of programs and services already carefully evaluated and previously supported.

Once prior funding levels are attained, it will be used to restore maintenance and repair cuts which, without proper funding, will otherwise cause the slow but sure decline in our buildings and grounds. It will be used to fund equipment and operating expenses necessary to support previously approved programs. Not only have we had to reduce such budgets, but paper and postage and other supply costs continue to increase. Equipment, from microscopes to computers, eventually wears out and/or becomes obsolete and must be replaced. Qualified faculty and staff need pay increases from year-to-year.

III. Cost Explanation

In the Fiscal Year 2002 Missouri State Budget, Missouri State was appropriated \$89,216,251. This was \$11,459,058 more that Missouri State received in Fiscal Year 2004. In Fiscal Year 2005 we asked for a restoration of \$3,390,086 and received \$2,462,615 (for which we are grateful). Consistent with our Fiscal Year 2006 request, we are requesting the balance of FY05's request (\$927,471) and the second third of the reduction (\$3,819,686) for a total of **\$4,747,157**.

We understand our economy is continuing to recover. To the extent possible in FY 2007, we ask that as the economy recovers and additional funds are available, that the restoration of cuts in the higher education appropriation be your priority.

IV. Evaluation

We will continue to evaluate programs and services to make the most effective use of our remaining funding as well as the funding we seek to be restored. We will continue to use funds prudently, as stewards of dollars meant to bring the highest quality education possible within our approved mission.

UNRESTRICTED EDUCATION AND GENERAL NEW DECISION ITEM REQUEST FORM 5

Department:Higher EducationLevel 2:Missouri State University SystemLevel 3:Springfield, West Plains and Mountain Grove CampusesDecision Item Name:Maintenance of Current Programs – Cost to ContinueDecision Item Rank:03

I. Purpose and Criteria for Inclusion in Request

This request is made to ensure the same level of service in FY07 as is being provided in FY06. During these periods of restricted State appropriations, an inflationary increase is more important than ever.

For FY07, we are requesting only a 3% increase to our budgets (with the single exception of scholarships, which we are requesting at 6%). While many costs have increased more than 3%, we recognize the limited amount of funding available. In order to continue to be competitive for excellent faculty and students and to maintain the quality of our programs, the University must obtain additional funds to offset price increases of educational materials and services and to provide a reasonable salary increase to faculty and staff.

The following chart summarizes several significant cost increases associated with University essential expenditures, and the recent historical rates of increase for each:

| Growth in Es | Total % | Average Annual | | | | | | |
|--------------|-----------|-------------------|-----------|-----------|-----------|-----------|----------|----------|
| Fiscal Year: | 2000 | 2001 | 2002 | 2003 | 2004 | 2005 | Increase | Increase |
| Health Care | 3,633,179 | 4,789,905 | 5,284,227 | 5,422,633 | 5,869,226 | 7,073,897 | 94.70% | 14.71% |
| Technology | 8,846,001 | 8,635,706 | 7,408,374 | 8,129,557 | 6,588,683 | 6,692,675 | -24.34% | -4.85% |
| Utilities | 2,717,390 | 3,124,397 | 3,228,357 | 3,589,251 | 3,589,718 | 4,039,745 | 48.66% | 8.41% |

Each of these is an uncontrollable cost which is known to have increased at comparable rates during this time all across the country.

Missouri State University has not received an inflationary adjustment since Fiscal Year 2001. The Consumer Price Index, as published by the Bureau of Labor Statistics, reflects an increase in the education sector for the one year period ending June 2002 of 1.1%. For the one year periods ending June 2003, 2004 and 2005, respectively, the increase was 2.1%, 3.3% and 2.5% (www.bls.gov). Since this request pertains to Fiscal Year 2007, another year of inflationary increase must be covered. Assuming a constant level for FY06, this rate would also be 2.5%. Adding these figures together results in an 11.5% cost increase since our last

inflationary adjustment; as a result, we feel a 3% request is conservative.

II. Description

The increases requested for inflation are 3 percent for salaries and other expense, library materials, and equipment. A 6 percent increase is requested for scholarships.

Instruction

The FY07 request for instruction is derived from planned FY06 expenditures for on- and off-campus instruction. All of planned expenditures are increased by 3 percent.

Research & Public Service

The FY07 request for the Fruit Experiment Station at Mountain Grove is based on FY06 planned expenditures increased by 3 percent for all expenditures.

Library

The FY07 request for the library is based on FY06 planned expenditures increased by 3 percent for personnel, equipment, and operations.

Academic Support/Student Services

The FY07 request for academic support/student services is derived from planned FY06 expenditures in these areas. All planned expenditures are increased by 3 percent.

Institutional Support

The FY07 request for institutional support was calculated by increasing all expenditures by 3 percent.

Physical Plant

The FY07 request for physical plant is based on FY06 planned expenditures increased by 3 percent for personnel, equipment, and operations.

Fuel and Utilities

The FY07 request for fuel and utilities is based on FY06 planned expenditures increased by 3 percent for personnel, equipment, and operations.

Scholarships

The FY07 request for scholarships includes an adjustment for the FY06 planned tuition increase of 6 percent.

Equipment Replacement

For FY07 the University requests funds equal to 3 percent of our FY06 replacement value.

III. Cost Explanation

The increases in this decision item reflect prior year cost increases and the University's forecast of price increases in FY07. The increases requested will support a constant level of quality educational materials and services, as well as a reasonable salary increase for all existing personnel. See table for detail.

| | | FY06 Estimated | | | FY07 Increase Requested | | | FY07 Planned | | | | |
|--------------------------------------|-------|----------------|----|-------------|-------------------------|-----------|----|--------------|----|------------|----|-------------|
| Instruction | | | | | | | | | | | | |
| Personnel | \$ | 68,888,803 | | | \$ | 2,066,664 | | | \$ | 70,955,467 | | |
| Expenses | | 10,645,685 | | | \$ | 319,371 | | | | 10,965,056 | | |
| Total | | -,, | \$ | 79,534,487 | · | ,- | \$ | 2,386,035 | | -,, | \$ | 81,920,522 |
| Research/Public Service Personnel | | | | | | | | | | | | |
| Springfield | \$ | 2,811,150 | | | | 84,335 | | | | 2,895,485 | | |
| Mtn: Grove | | 977,376 | | | | 29,321 | | | | 1,006,697 | | |
| Expenses | | 2,374,999 | | | | 71,250 | | | | 2,446,249 | | |
| Total | | ,- , | \$ | 6,163,524 | | , | \$ | 184,906 | | , -, - | \$ | 6,348,430 |
| _ibrary | | | | | | | | | | | | |
| Personnel | \$ | 3,944,329 | | | \$ | 118,330 | | | \$ | 4,062,659 | | |
| Expenses | + | 313,485 | | | \$ | 9,405 | | | • | 322,890 | | |
| Acquisitions | | 1,873,025 | | | \$ | 56,191 | | | | 1,929,216 | | |
| Total | | .,010,020 | \$ | 6,130,839 | Ŷ | 00,.01 | \$ | 183,926 | | .,020,210 | \$ | 6,314,765 |
| Academic Support/Student S | ervic | es | | | | | | | | | | |
| Personnel | | 24,661,885 | | | \$ | 739,857 | | | \$ | 25,401,742 | | |
| Expenses | Ŷ | 9,308,794 | | | ŝ | 279,264 | | | Ŷ | 9,588,058 | | |
| Total | | 0,000,701 | \$ | 33,970,679 | Ψ | 210,201 | \$ | 1,019,121 | | 0,000,000 | \$ | 34,989,800 |
| Institutional Support | | | | | | | | | | | | |
| Personnel | \$ | 14,192,408 | | | \$ | 425.772 | | | \$ | 14,618,180 | | |
| Expenses | Ψ | 5,259,789 | | | \$ | 157,794 | | | Ψ | 5,417,583 | | |
| Total | | 0,200,100 | \$ | 19,452,197 | Ψ | 107,701 | \$ | 583,566 | | 0,117,000 | \$ | 20,035,763 |
| Physical Plant | | | | | | | | | | | | |
| Personnel | \$ | 6,757,562 | | | \$ | 202.727 | | | \$ | 6,960,289 | | |
| Expenses | Ŷ | 4,497,508 | | | \$ | 134,925 | | | Ŷ | 4,632,433 | | |
| Total | | 1,101,000 | \$ | 11,255,069 | Ψ | 101,020 | \$ | 337,652 | | 1,002,100 | \$ | 11,592,721 |
| Fuel & Utilities | | | | | | | | | | | | |
| Personnel | \$ | 42,462 | | | \$ | 1,274 | | | \$ | 43,736 | | |
| Expenses | • | 5,362,863 | | | \$ | 160,886 | | | | 5,523,749 | | |
| Total | | -,, | \$ | 5,405,325 | • | , | \$ | 162,160 | | -,, | \$ | 5,567,485 |
| Scholarships | | | | | | | | | | | | |
| Expenses | \$ | 17,779,786 | | | | 1,066,787 | | | \$ | 18,846,573 | | |
| Total | | , , | \$ | 17,779,786 | | | \$ | 1,066,787 | | | \$ | 18,846,573 |
| Equipment | | | | | | | | | | | | |
| Replacement | \$ | 44,650,886 | | | | 1,339,527 | | | \$ | 45,990,413 | | |
| Total Cum. Value | | , , | \$ | - | | | \$ | 1,339,527 | | | \$ | 1,339,527 |
| GRAND TOTAL | | | \$ | 179,691,907 | | | \$ | 7,263,680 | | | \$ | 186,955,587 |

IV. Evaluation of Outcomes

The desired outcome is to help to offset the inflation rate to which all our University costs are subject.