FA13 Transfer Survey_4yr

Description: I will be uploaded the previous outline with needed adjustments. We will upload the email message and emails on 8/16/13. We will need a survey similar to the one done in FA12.

Date Created: 8/11/2013 11:48:42 AM

Date Range: 8/19/2013 8:00:00 AM - 8/30/2013 5:00:00 PM

Total Respondents: 114

Q1. From whi	Q1. From which college did you transfer?					
Count	Percent					
1	0.88%		Avila University			
3	2.63%		Central Methodist University			
3	2.63%		College of the Ozarks			
1	0.88%		Columbia College			
7	6.14%		Drury University			
3	2.63%		Evangel University			
0	0.00%		Fontbonne University			
0	0.00%		Hannibal-LaGrange College			
1	0.88%		Harris-Stowe State University			
1	0.88%		Lindenwood University			
2	1.75%		Lincoln University			
1	0.88%		Maryville University			
0	0.00%		Missouri Baptist University			
7	6.14%		Missouri Southern State University			
5	4.39%		Missouri University of Science & Technology			
2	1.75%		Missouri Valley College			
1	0.88%		Missouri Western State University			
1	0.88%		Northwest Missouri State University			
1	0.88%		Park University			
0	0.00%		Rockhurst University			
0	0.00%		Saint Louis University			
6	5.26%		Southeast Missouri State University			
9	7.89%		Southwest Baptist University			
3	2.63%		Truman State University			
1	0.88%		University of Central Missouri			
10	8.77%		University of Missouri-Columbia			
1	0.88%		University of Missouri-Kansas City			
0	0.00%		University of Missouri-St. Louis			
0	0.00%		Washington University			
0	0.00%		Webster University			
0	0.00%		Westminster College			
0	0.00%		William Jewell College			
0	0.00%		William Woods University			
44	38.60%		Other (please specify)			
	Count	Percent				
	1	2.27%	American Military University			
	1	2.27%	Arkansas State University			
	1	2.27%	asu			

_			
	1	2.27%	Baptist Bible College
	1	2.27%	Benedictine College
	1	2.27%	Coastal Carolina University
	1	2.27%	Coastal Carolina UNiversity
	1	2.27%	Colorado State University
	1	2.27%	Concordia University Wisconsin
	1	2.27%	Cox College
	1	2.27%	Cox College of Nursing
	1	2.27%	Fudan University
	1	2.27%	Humboldt State University
	1	2.27%	John Brown University
	1	2.27%	Kansas State University
	1	2.27%	LA Pierce College
	2	4.55%	Lincoln Christian University
	1	2.27%	Louisiana State University
	1	2.27%	Missouri State University
	1	2.27%	National University
	1	2.27%	New Mexico State University
	1	2.27%	New York University
	1	2.27%	otc-SBU nursing
	1	2.27%	Pittsburgh state
	1	2.27%	Saint Charles Community College
	1	2.27%	Samford University
	1	2.27%	Southern Illinois University at Edwardsville
	1	2.27%	university of alaska anchorage
	1	2.27%	university of anchorage alaska
	4	9.09%	University of Arkansas
	1	2.27%	University of Arkansas at Little Rock
	1	2.27%	University of Central Arkansas
	1	2.27%	University of Colorado at Boulder
	1	2.27%	University of Idaho
	1	2.27%	University of Iowa
	1	2.27%	University of Kansas
	1	2.27%	University of North Carolina at Greensboro
	1	2.27%	University of Phoenix
	1	2.27%	Weber State, Arizona State
	1	2.27%	West Virginia University
	14 Respondents		

Q2. What is your maj	or? (If you are un	decided or	choosing	between two or more majors, please choose "Undecided")
Count	Percent			
4	3.51%			Accounting
0	0.00%			Agriculture/Agriculture Communication
0	0.00%			Agricultural Business/Agricultural Marketing and Sales
0	0.00%			Agricultural Business/Enterprise Management
1	0.88%			Agriculture Business/Agriculture Finance and Management
0	0.00%			Agriculture Education
2	1.75%			Animal Science
1	0.88%			Anthropology
0	0.00%			Art and Design
0	0.00%			Art and Design- Education
0	0.00%			Art History
0	0.00%			Art/Ceramics
0	0.00%			Art/Computer Animation
0	0.00%			Art/Digital Arts
1	0.88%			Art/Drawing
0	0.00%			Art/Metals- Jewelry
0	0.00%			Art/Painting
0	0.00%			Art/Photography
0	0.00%			Art/Printmaking
0	0.00%			Art/Sculpture
3	2.63%			Athletic Training
0	0.00%			Biology - Education/Categorical Science
0	0.00%			Biology - Education/Unified Science
1	0.88%			Biology/Ecology, Evolution and Systematics
0	0.00%			Biology/Microbiology & Biotechnology
0	0.00%			Biology/Organismal Biology
1	0.88%			Biology/Wildlife Biology
2	1.75%			Biology
1	0.88%			Business Education
1	0.88%			Cell and Molecular Biology
0	0.00%			Chemistry- Education/Categorical Science
0	0.00%			Chemistry- Education/Unified Science
0	0.00%			Chemistry/Biochemistry
0	0.00%			Chemistry/Industrial
1	0.88%			Chemistry
0	0.00%			Child and Family Development
0	0.00%			Civil Engineering
0	0.00%			Clinical Laboratory Sciences-Medical Technology
0	0.00%			Clothing, Textiles and Merchandising/Fashion Design and Product Development
0	0.00%			Clothing, Textiles and Merchandising/Fashion Merchandising and Management
1	0.88%			Communication Sciences and Disorders/Audiology
0	0.00%			Communication Sciences and Disorders/Education of the Deaf

2	1.75%	Communication/Comm Studies- BA
0	0.00%	Communication/Ethical Leadership
0	0.00%	Communication/Health Comm
0	0.00%	Communication/Intercultural Com and Diversity
0	0.00%	Communication/Intercultural
0	0.00%	Communication/Interpersonal
0	0.00%	Communication/Organizational
0	0.00%	Communication/Rhetoric
0	0.00%	Communication Science and Disorders/Speech Language Path
3	2.63%	Computer Information Systems
3	2.63%	Computer Science
2	1.75%	Construction Management
3	2.63%	Criminology
0	0.00%	Design/Graphic Design and Illustration
0	0.00%	Design/Graphic Design
0	0.00%	Design/Illustration
1	0.88%	Dietetics
3	2.63%	Early Childhood Education
0	0.00%	Earth Science Education/Unified Science
0	0.00%	Economics
1	0.88%	Electrical Engineering
0	0.00%	Electronic Arts/Audio Studies
0	0.00%	Electronic Arts/Comp Animation Studies
0	0.00%	Electronic Arts/Video Studies
2	1.75%	Elementary Education
0	0.00%	Emerging Technologies Management
1	0.88%	English/Creative Writing
0	0.00%	English/Literature
1	0.88%	English- Education
1	0.88%	Entertainment Management
0	0.00%	Entrepreneurship
0	0.00%	Environmental Plant Science/Crop Science
0	0.00%	Environmental Plant Science/Horticulture
4	3.51%	Exercise and Movement Science/Health Studies
0	0.00%	Facility Management
0	0.00%	Family and Consumer Sciences - Education
4	3.51%	Finance
0	0.00%	Finance/Financial Planning
0	0.00%	Finance/Real Estate
0	0.00%	French
0	0.00%	French- Education
3	2.63%	General Business
0	0.00%	Geography/Environmental-Natural Resources
0	0.00%	Geography/Geotourism

0	0.00%	Geography/Travel Geography
0	0.00%	Geography
2	1.75%	Geology
0	0.00%	Geospatial Sciences
0	0.00%	German
0	0.00%	German- Education
0	0.00%	Gerontology
0	0.00%	Global Studies
0	0.00%	Health Services - Clinical Services
0	0.00%	Health Services - Health Services
0	0.00%	History
1	0.88%	History - Education
0	0.00%	Hospitality and Restaurant Administration/Club Management
1	0.88%	Hospitality and Restaurant Administration/Food and Beverage
0	0.00%	Hospitality and Restaurant Administration/General Options
0	0.00%	Hospitality and Restaurant Administration/Lodging
0	0.00%	Hospitality and Restaurant Administration/Senior Living Management
0	0.00%	Information Technology Service Management
0	0.00%	Interactive New Media Studies
0	0.00%	Interior Design
1	0.88%	Journalism/Broadcast Journalism
0	0.00%	Journalism/Print Journalism
1	0.88%	Logistics and Supply Chain Management
0	0.00%	Management/Administrative Management
2	1.75%	Management/Human Resources Management
2	1.75%	Management/International Business Administration
0	0.00%	Management/Operations Management
1	0.88%	Marketing/Advertising and Promotion
2	1.75%	Marketing/Marketing Management
0	0.00%	Marketing/Marketing Research
0	0.00%	Marketing/Sales/Sales Management
3	2.63%	Mass Media/Digital Film Production
0	0.00%	Mass Media/Film Studies
0	0.00%	Mass Media/Media Operations
1	0.88%	Mass Media/Media Production
0	0.00%	Mass Media/Media Studies
1	0.88%	Mathematics/Actuarial Mathematics
0	0.00%	Mathematics/Applied Mathematics
0	0.00%	Mathematics/Statistics
0	0.00%	Mathematics
1	0.88%	Mathematics- Education
1	0.88%	Middle School Education
0	0.00%	Music/Composition
0	0.00%	Music/Instrumental Performance

0	0.00%	Music/Instrumental
0	0.00%	Music/Jazz Performance
0	0.00%	Music/Keyboard Performance
0	0.00%	Music/Vocal Choral
0	0.00%	Music/Vocal Performance
	0.00%	
0	0.00%	Musical Theatre
0		Music
0	0.00%	Natural Resources
11	9.65%	Nursing
0	0.00%	Philosophy
1	0.88%	Physical Education
0	0.00%	Physics- Education
1	0.88%	Physics
0	0.00%	Planning/Community Regional Planning
0	0.00%	Planning/Tourism Planning and Development
0	0.00%	Political Science
0	0.00%	Pre-Chiropractic Pre-Chiropractic
0	0.00%	Pre-Dental Hygiene
0	0.00%	Pre-Dentistry Pre-Dentistry
0	0.00%	Pre-Engineering
0	0.00%	Pre-Health Profession
0	0.00%	Pre-Law
0	0.00%	Pre-Medicine
0	0.00%	Pre-Occupational Therapy
0	0.00%	Pre-Optometry
0	0.00%	Pre-Pharmacy
3	2.63%	Pre-Physical Therapy
1	0.88%	Pre-Physician Assistant
1	0.88%	Pre-Veterinary Medicine
0	0.00%	Professional Writing
4	3.51%	Psychology
0	0.00%	Public Administration
1	0.88%	Public Relations
0	0.00%	Radiography/Education
0	0.00%	Radiography/Management
0	0.00%	Radiography/Science
0	0.00%	Recreation, Sport and Park Administration
0	0.00%	Religious Studies
0	0.00%	Respiratory Therapy/Education
0	0.00%	Respiratory Therapy/Management
0	0.00%	Respiratory Therapy/Science
0	0.00%	Risk Management and Insurance
3	2.63%	Social Work
0	0.00%	Sociology

0	0.00%	Socio-Political Communication
1	0.88%	Spanish
0	0.00%	Spanish- Education
0	0.00%	Special Education/Cross Categorical
0	0.00%	Speech and Theatre Education/Communication
0	0.00%	Speech and Theatre Education/Theatre
0	0.00%	Technology Education
1	0.88%	Technology Management
0	0.00%	Theatre Studies
0	0.00%	Theatre/Acting
0	0.00%	Theatre/Dance
0	0.00%	Theatre/Design/Technology/Stage Mgt
1	0.88%	Wildlife Conservation and Management
11	9.65%	Undecided
114	Respondents	

Q3. Did you consider attending colleges other than Missouri State?					
Count	Percent				
72	63.16%		Yes		
42	36.84%		No		
114	Respondents				

Count	Percent		
69	100.00%		
	Count	Percent	
	1	1.45%	Alabama
	1	1.45%	Arkansas State University
	1	1.45%	Belmont University
	1	1.45%	Boise State University
	1	1.45%	Chamberlain
	2	2.90%	College of the Ozarks
	1	1.45%	Colorado Film School
	2	2.90%	drury
	2	2.90%	Drury
	2	2.90%	Drury University
	1	1.45%	Drury University & Ozark Community College
	1	1.45%	Evangel University
	1	1.45%	Evangel, Benidictine, Ssouthwest Baptist University
	1	1.45%	Evangel, Vatterott
	1	1.45%	Florida
	1	1.45%	harding university
	1	1.45%	KU, Texas A&M
	1	1.45%	Lincoln u
	1	1.45%	Middle Tennessee State University

1	1.45%	Milligan College
1	1.45%	Milligan College, Bradley University, Illinois State University
1	1.45%	Missouri S&T
1	1.45%	Missouri State- West Plains
1	1.45%	Missouri University
1	1.45%	Missouri University, Colorado State
1	1.45%	mizzou
2	2.90%	Mizzou
1	1.45%	MU, KU, K-state etc.
1	1.45%	Ohio State
4	5.80%	отс
1	1.45%	otc, msu west plains
1	1.45%	Pittsburg State University
1	1.45%	Rockhurst and Arkansas
1	1.45%	Saint Louis University
1	1.45%	Savannah State University
1	1.45%	SBU and Cox College
1	1.45%	SLU
1	1.45%	Southeast Missouri State
1	1.45%	southeast missouri state university
1	1.45%	Southwest Baptist University
1	1.45%	St. Ambrose University
1	1.45%	Truman State, Northwest MO State
2	2.90%	U of A
1	1.45%	UMKC
1	1.45%	UMKC and MWSU
1	1.45%	UMKC, or a community college
1	1.45%	Umsl
1	1.45%	UNC Wilmington, UNC Charolette, and Midwestern State University
1	1.45%	Univ of Chicago
1	1.45%	University of Arkansas
2	2.90%	University of Missouri
1	1.45%	University of missouri
1	1.45%	University Of Missouri at St. Louis
1	1.45%	University of Missouri, UMSL, WIU, Missouri S&T, Truman State
1	1.45%	University of North Carolina-Chapel Hill, Duke University
1	1.45%	University of South FI
1	1.45%	University of Washington, Colorado State University
1	1.45%	WESTERN NEW MEXICO UNIVERSITY
1	1.45%	WVU, FIU, Towson University and more
69 Respondents		

Q5. Please rate how important the following issues were in choosing which four-year college to attend: - Location				
Count	Percent			
35	30.97%		Extremely important	
36	31.86%		Very important	
33	29.20%		Moderately important	
7	6.19%		Slightly important	
2	1.77%		Not at all important	
113	Respondents			


Q6. Please rate how important the following issues were in choosing which four-year college to attend: - Cost				
Count	Percent			
67	59.29%	Extremely important		
28	24.78%	Very important		
14	12.39%	Moderately important		
3	2.65%	Slightly important		
1	0.88%	Not at all important		
113	Respondents			

Q7. Please rate how important the following issues were in choosing which four-year college to attend: - Academic quality				
Count	Percent			
59	52.21%	Extremely important		
44	38.94%	Very important		
10	8.85%	Moderately important		
0	0.00%	Slightly important		
0	0.00%	Not at all important		
113	Respondents			

Q8. How did Missouri State University compare to the institution you considered in the following areas? - Location			
Count	Percent		
35	49.30%	Better	
28	39.44%	The same	
8	11.27%	Worse	
71	Respondents		

Q9. How did Missouri State University compare to the institution you considered in the following areas? - Cost			
Count	Percent		
43	60.56%		Better
18	25.35%		The same
10	14.08%		Worse
71	Respondents		

Q10. How did Miss	souri State University compa	re to the institution you cons	sidered in the following areas? - Academic quality
Count	Percent		
30	42.25%	Better	
32	45.07%	The same	
9	12.68%	Worse	
71	Respondents		



Q12. How helpful v	Q12. How helpful was the Missouri State website in answering your transfer questions?			
Count	Percent			
26	23.64%		Extremely helpful	
52	47.27%		Very helpful	
30	27.27%		Moderately helpful	
2	1.82%		Slightly helpful	
0	0.00%		Not at all helpful	
110	Respondents			

Q13. For which	Q13. For which of the following did you utilize the Missouri State website? (Check all that apply)			
Count	Respondent %	Response %		
108	98.18%	15.77%	Admission/application information	
93	84.55%	13.58%	Class scheduling/registration	
71	64.55%	10.36%	Contact/directory information	
86	78.18%	12.55%	Cost information	
73	66.36%	10.66%	Financial Aid information	
39	35.45%	5.69%	Housing information/contract	
49	44.55%	7.15%	Information about academic programs	
80	72.73%	11.68%	Transfer equivalency information (how my classes will transfer)	
86	78.18%	12.55%	Transfer "To-Do" checklist	
0	0.00%	0.00%	Other (please specify)	
	Count Percent			
110	Respondents			
685	685 Responses			

Q14. Was	s there	anything you	needed on the Missouri State website that we did not provide?
Co	unt	Percent	
	10	9.09%	Yes (please explain)
		Count	Percent
		1	10.00% Advising
		1	10.00% Be clearer on how to pay for tuition and other costs
		1	10.00% how to know if i was eligible for work study or not
		1	10.00% I felt like sometimes it was hard to find stuff and it took awhile to get it contact with someone

	1	10.00%	It was a little confusing, but I made some phone calls and between the web and speaking to someone I understood enough to get through.
	1	10.00%	Job placement rate for graduates
	1	10.00%	More detailed information about transfer credits and academics
	1	10.00%	more information on financial aid
	1	10.00%	price per credit hour. I am in the national guard and one of the forms i have to fill out needs that.
	1	10.00%	Some information was hard to find. The google search function on webpage gives several irrelevant links of information. I couldn't find how to reserve books online and have the for textbook pick up.
100	90.91%	N	
110) Respondents		

Q15. Within how m	Q15. Within how many months before attending Missouri State did you make your first contact with us to begin the transfer process?			
Count	Percent			
46	40.71%		1 - 3 months	
51	45.13%		4 - 6 months	
15	13.27%		6 - 12 months	
1	0.88%		More than 12 months	
113	Respondents			

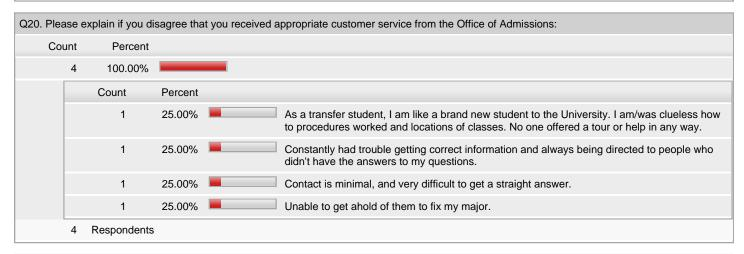
Q16. How many cr	Q16. How many credit hours did you transfer to Missouri State?				
Count	Percent				
13	11.50%		Less than 24 credit hours		
37	32.74%		24 - 40 credit hours		
16	14.16%		41 - 50 credit hours		
10	8.85%		51 - 60 credit hours		
37	32.74%		60 credit hours or more		
113	Respondents				

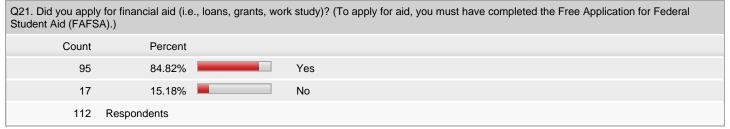
Q17. Did your college credit transfer to Missouri State the way you expected?				
Count	t Percent			
76	67.26% Yes			
37	7 32.74% No			
113	B Respondents			

Q18. Wh	Q18. Why did your college credits not transfer to Missouri State the way you expected?				
Co	ount	Percent			
	35	100.00%			
		Count	Percent		
		1	2.86%	A lot of them that where high level classes at Arkansas were considered electives here. Or my nutrition for health professionals at AR did not transfer here as a nutrition course.	
		1	2.86%	After having a few credits re-evaluated, I was able to retain more subject-specific credit than I had anticipated.	
		1	2.86%	Al most all of my credits were not accepted because MSU had "no equivalent" for them; as such I am being forced to retake pretty much all freshman level classes as a sophomore; it has also pushed my graduation date back a year.	
		1	2.86%	Anatomy , Writing II, and Athletic Training Courses	
		1	2.86%	Because alot of them transferred as electives and didn't count towards my major.	

	1	2.86%	Classes that were the same transferred as lower electives.
	2	5.71%	Electives
	1	2.86%	I am still trying to have five classes evaluated an I feel that there should be a bit more assistance with the transfer evaluation.
	1	2.86%	I didn't anticipate them accepting all of my credits and nearly all transferred equally or in a way that benefitted me and my major.
	1	2.86%	I have to take gen. Ed's I've already taken at MU.
	1	2.86%	I have to take several similar gen ed courses again.
	1	2.86%	I really thought the process of transferring would be a painless one, however, it has been a headache. I attended my first classes this week only to discover I'm in a GEN ED class and the instructor informed me it was for FRESHMAN and my courses from before probably didn't transfer correctly.
	1	2.86%	I thought more of my business classes would transfer as business classes, but I had to use them as other credits.
	1	2.86%	I thought more of my credits would transfer in as requirements and not electives.
	1	2.86%	Many of the classes that I had taken at Evangel University did not transfer as credited classes.
	1	2.86%	missouri state did not accept some of the classes i took the way i had hoped
	1	2.86%	More than what I thought would transfer did which I was very happy with.
	1	2.86%	MSU did not receive all the classes I expected.
	1	2.86%	My intermediate algebra class did not transfer though I got a passing grade.
	1	2.86%	my religion class, that i took in west plains, didnt count for the same credits. it would have saved me time, money, and sanity.
	1	2.86%	Not sure Still trying to get that question answered.
	1	2.86%	Not the same classes
	1	2.86%	Not to sure I got some but expected more for military training
	1	2.86%	One of my classes came through wrong and I haven't found anyone who can fix it. Both sides say it's someone elses job.
	1	2.86%	Some classes are still pending reevaluation
	1	2.86%	Some classes I took at CSU don't have a recognized equivalent here, and others were just not transferred as they should have been, like Accounting)
	1	2.86%	Some of my general education classes did not fully transfer.
	1	2.86%	There are some classes I took at my old school that I have to retake, and I'm not really sure why.
	1	2.86%	There was a bit of a hassle trying to get some classes to transfer as the prerequisites that they should have been.
	1	2.86%	there was one class in particular that I have been trying to change from a general elective to a science class and i is very similar in the course description geography and environmental science, but the teacher i had has neglected to respond to any of the attempts I've made to contact him. Moreover, I cant get his syllabus because that was one thing he was very anal about. ONE SYLLABUS PER STUDENT!
	1	2.86%	There were several credits that appear to be the same courses that transferred as general Ed and now I have to retake them.
	1	2.86%	There were some that I felt should have transferred for a core credit instead of an elective.
	1	2.86%	Two classes were labelled differently than I thought.
	1	2.86%	Was given credit for lower level chemistry and lower level biology, EVEN THOUGH the classes I took at MU were higher level courses, and I was in specifically pre-med sections.
35	Respondents		

Q19. Please indica	te your level of agreement wit	the following statement: I feel I received appropriate customer service from the Office of Admissions.
Count	Percent	
52	46.43%	Strongly agree
47	41.96%	Moderately agree
7	6.25%	Neither agree nor disagree
4	3.57%	Moderately disagree
2	1.79%	Strongly disagree
0	0.00%	Not applicable
112	Respondents	





Q22. How satisfied were you with the service you received from the Missouri State Financial Aid Office?						
Count	Percent					
31	32.63%	Very satisfied				
39	41.05%	Moderately satisfied				
13	13.68%	Neither satisfied nor dissatisfied				
12	12.63%	Moderately dissatisfied				
0	0.00%	Very dissatisfied				
95	Respondents					

Q23. Are you living	Q23. Are you living in a residence hall on campus?						
Count	Percent						
27	24.11%		Yes				
85	75.89%		No				
112	Respondents						

Q24. How satisfied were you with the service you received from the Missouri State Residence Life, Housing and Dining Services in setting up your on-campus living arrangements?						
Count	Percent					
15	55.56%		Very satisfied			
8	29.63%		Moderately satisfied			
2	7.41%		Neither satisfied nor dissatisfied			
1	3.70%		Moderately dissatisfied			
1	3.70%		Very dissatisfied			
27	Respondents					

Q25. Please indicate your level of agreement with the following statement: I found the online transfer orientation to be helpful.						
Count	Percent					
20	20.20%		Strongly agree			
48	48.48%		Moderately agree			
25	25.25%		Neither agree nor disagree			
6	6.06%		Moderately disagree			
0	0.00%		Strongly disagree			
99	Respondents					

Q26. Wha	Q26. What would have improved the online orientation experience?					
Cou	int Percent					
	4 100.00%					
	Count	Percent				
	1	I wish someone would have told me about parking passes, Bear Passes, a tour of campus, where to go on campus for any kind if thing. I felt the orientation was a joke. I got to campus and still knew nothing.				
	1	It was a lot of information I knew already. more direction to the places on campus that were talked about				
	1	25.00% Less of a time consumption, rather have done in person.				
	1	25.00% Less repetitive				
·	4 Respondents					

Q27. Did you attend TRANSFERmation?					
Count	Percent				
22	19.64%		Yes		
90	80.36%		No		
112	Respondents				

Q28. Please indica	Q28. Please indicate your level of agreement with the following statement:I found TRANSFERmation to be helpful.						
Count	Percent						
7	33.33%	Strongly agree					
8	38.10%	Moderately agree					
3	14.29%	Neither agree nor disagree					
3	14.29%	Moderately disagree					
0	0.00%	Strongly disagree					
21	Respondents						

Cou	unt	Percent	
	2	100.00%	
		Count	Percent
		1	I'm not sure. I had already been told most of the information that was presented at TRANSFERmation.
		1	It seemed to be more for freshman, I think it would have been better if we could have had time to meet each other.
,	2	Respondents	

Q30. By wha	Q30. By what means did you learn how to enroll (i.e., be advised and register) for your classes? (Check all that apply)				
Count	Respor	ndent %	Response %		
62	56.88%		26.16%	Received the "Checklist for Admitted Transfer Students" that arrived in the mail	
47		43.12%	19.83%	Read the instructions on the Missouri State website	
66		60.55%	27.85%	Called my Missouri State academic department/talked with my advisor	
17		15.60%	7.17%	Called Missouri State Office of Admissions	
29		26.61%	12.24%	Viewing the online transfer orientation	
16		14.68%	6.75%	Other (please specify)	
	Count	Percent			
	1	6.25%		advisor	
	1	6.25%		Advisor	
	1	6.25%		Asked a friend who attends MSU	
	1	6.25%		Did it myself	
	1	6.25%		friend	
	1	6.25%		Friend on campus	
	1	6.25%		Helped by a Friend	
	1	6.25%		I have transferred before so I used the same process.	
	1	6.25%		Met with my advisor and had her physically show me	
	1	6.25%		my advisor had her secretary help me register	
	1	6.25%		myself	
	2	12.50%		SOAR	
	1	6.25%		students already enrolled	
	1	6.25%		Talked to coaches	
	1	6.25%		this aint my first rodeo.	
109	Responde	nts			
237	Responses	s			

Q31. By what de	Q31. By what department were you advised when enrolling? (Check all that apply)						
Count	Respondent %	Response %					
76	69.72%	61.29%	Department of your major				
8	7.34%	6.45%	Academic Advisement Center-University Hall 109				
5	4.59%	4.03%	Education Advisement Center-Hill Hall 202				
19	17.43%	15.32%	Business Advisement Center-Glass Hall 106				
6	5.50%	4.84%	Adult Student Services-Carrington Hall 314				
5	4.59%	4.03%	Other (please specify)				
	Count Percent						

	1	20.00%		Advisor	
	1	20.00%		Earth Science(previous major)	
	1	20.00%		Human services professional building	
	1	20.00%		Karls Hall	
	1	20.00%		Met only via phone and email. Was out o state at the time.	
5	4	1.59%	4.03%	I did not meet with an advisor.	
109	Respondents	S			
124	Responses				

	Q32. Please indicate your level of satisfaction with the following: - Advice you received from your MSU advisor regarding what courses to take for your first semester at Missouri State						
Count	Percent						
60	57.69%	Very satisfied					
32	30.77%	Moderately satisfied					
2	1.92%	Neither satisfied nor dissatisfied					
6	5.77%	Moderately dissatisfied					
3	2.88%	Very dissatisfied					
1	0.96%	Not applicable					
104	Respondents						

Q33. Please indica	Q33. Please indicate your level of satisfaction with the following: - Ease of scheduling appointment with your MSU advisor						
Count	Percent						
68	65.38%		Very satisfied				
23	22.12%		Moderately satisfied				
5	4.81%		Neither satisfied nor dissatisfied				
3	2.88%		Moderately dissatisfied				
3	2.88%		Very dissatisfied				
2	1.92%		Not applicable				
104	Respondents						

Q34. Please indica	Q34. Please indicate your level of satisfaction with the following: - The amount of time you spent with your MSU advisor						
Count	Percent						
63	60.58%		Very satisfied				
27	25.96%		Moderately satisfied				
10	9.62%		Neither satisfied nor dissatisfied				
1	0.96%		Moderately dissatisfied				
2	1.92%		Very dissatisfied				
1	0.96%		Not applicable				
104	Respondents						

Q35. Please indica	Q35. Please indicate your level of satisfaction with the following: - Explanation of your degree requirements by your MSU advisor						
Count	Percent						
63	60.58%		Very satisfied				
28	26.92%		Moderately satisfied				
6	5.77%		Neither satisfied nor dissatisfied				
5	4.81%		Moderately dissatisfied				
1	0.96%		Very dissatisfied				
1	0.96%		Not applicable				
104	Respondents						

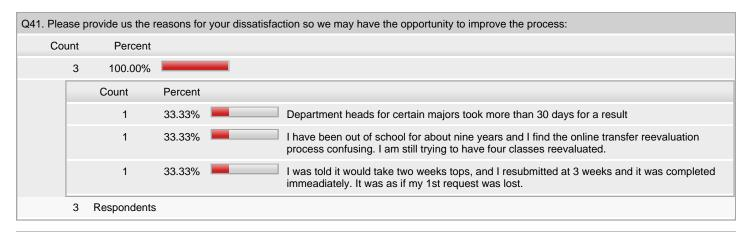
Q36. Please indica	236. Please indicate your level of satisfaction with the following: - Your understanding of your Transfer Credit Evaluation						
Count	Percent						
59	56.73%		Very satisfied				
25	24.04%		Moderately satisfied				
8	7.69%		Neither satisfied nor dissatisfied				
7	6.73%		Moderately dissatisfied				
5	4.81%		Very dissatisfied				
0	0.00%		Not applicable				
104	Respondents						

Q37. Did you talk v	237. Did you talk with your MSU academic advisor about having any of your transfer credits reevaluated?							
Count	Percent							
55	52.88%		Yes					
49	47.12%		No					
104	Respondents							

Q38. Was your MS	Q38. Was your MSU advisor knowledgeable about the online reevaluation process?							
Count	Percent							
50	90.91%		Yes					
5	9.09%		No					
55	Respondents							

Q39. Have you util	Q39. Have you utilized the online reevaluation process?								
Count	Percent								
31	56.36%		Yes						
24	43.64%		No						
55	Respondents								

Q40. How satisfied	Q40. How satisfied were you with the functionality of the online tool?						
Count	Percent						
13	41.94%		Very satisfied				
8	25.81%		Moderately satisfied				
6	19.35%		Neither satisfied nor dissatisfied				
1	3.23%		Moderately dissatisfied				
3	9.68%		Very dissatisfied				
31	Respondents						



	Q42. The following services and opportunities were explored in the online transfer orientation and SOAR sessions. Which of these, if any, would you have liked to have received more information about? (Check all that apply)							
Count	Respondent %	Response %						
22	20.37%	11.34%		Bear CLAW (Center for Learning And Writing)				
35	32.41%	18.04%		Career Services				
21	19.44%	10.82%		Taylor Health Center				
35	32.41%	18.04%		Student Organizations				
24	22.22%	12.37%		Intramurals				
18	16.67%	9.28%		Athletic Events				
39	36.11%	20.10%		None of the above				
108	Respondents							
194	Responses							

Q43. Which of the	243. Which of the following are you most interested using or participating in as a student? (Check all that apply)							
Count	Respondent %	Response %						
36	33.33%	15.19%		Bear CLAW (Center for Learning And Writing)				
38	35.19%	16.03%		Career Services				
25	23.15%	10.55%		Taylor Health Center				
55	50.93%	23.21%		Student Organizations				
27	25.00%	11.39%		Intramurals				
40	37.04%	16.88%		Athletic Events				
16	14.81%	6.75%		None of the above				
108	Respondents							
237	Responses							

Q44. Was Missour	Q44. Was Missouri State's state-wide mission in Public Affairs a factor in your choice to attend Missouri State?						
Count	Percent						
4	3.70%		Absolutely, it was one of the main reasons I chose MSU.				
27	25.00%		While not one of the main reasons, it was important to me.				
77	71.30%		Not really, I was coming to Missouri State anyway.				
108	Respondents						

Q45. How satisfied	Q45. How satisfied are you with your decision to transfer to Missouri State University?						
Count	Percent						
63	58.33%	Very satisfied					
33	30.56%	Moderately satisfied					
10	9.26%	Neither satisfied nor dissatisfied					
2	1.85%	Moderately dissatisfied					
0	0.00%	Very dissatisfied					
108	Respondents						

Q46. Please indicate your level of agreement with the following statement: I feel connected at Missouri State University.						
Count	Percent					
25	23.15%		Strongly agree			
38	35.19%		Moderately agree			
28	25.93%		Neither agree nor disagree			
15	13.89%		Moderately disagree			
2	1.85%		Strongly disagree			
108	Respondents					

Count	Percent		
75	70.09%		Nothing, I feel they have done a good job
14	13.08%		Nothing, I'm not interested in developing a stronger connection to MSU
18	16.82%		Other (please specify)
	Count	Percent	
	1	5.56%	advisors being accessible the over use of online tools d
	1	5.56%	Get people of different race and culture to interact with eachother
	1	5.56%	Give more direction as to what to do and how to do it. Where classes are located, procedures that are used, time lines, etc.
	1	5.56%	i am off campus so i dont hear events from a dorm or what not. so maybe like an announcement board that is kept up to date. more mixers and events
	1	5.56%	improve the drom quality of woods hall
	1	5.56%	Make it where it's not hard to meet others
	1	5.56%	Make more programs for transfer students.
	1	5.56%	Making It easier for new students to find what they need on my.missouristate.edu where there could be a new student tab with things like housing and financial aid information
	1	5.56%	Maybe send more information out on contacts and on things you can use at the universi and services offerred
	1	5.56%	More direction on how to use site for attending classes. Better follow-up.
	1	5.56%	More events and opportunities
	1	5.56%	More information on how to reach an advisor as a transfer student
	1	5.56%	More transfer events than just Transfermation
	1	5.56%	Offer info on groups that are related to my major
	1	5.56%	Reevaluate advising for COB majors
	1	5.56%	Tell me what organizations I can join
	1	5.56%	The people I talked to when trying to contact my advisor were not helpful, tired to blow moff, and really discouraged me from going here making me feel unwelcomed
	1	5.56%	Tour and more info on cafeterias

Count	Percent		
52	100.00%		
	Count	Percent	
	1	1.92%	Advisor was very helpful!
	1	1.92%	Advisors much more helpful than previous university. Financial Aid process much easie
	1	1.92%	Awesome transfer advisors and staff
	1	1.92%	Britni in Business advising was extremely helpful. I felt like I was a priority and not just a number. She even called me to let me know what we were trying to do went through.
	1	1.92%	Chi Alphas willingness to work with me, the professors humor, positivity of everyone on campus.
	1	1.92%	Easier than I expected
	1	1.92%	easy admission process, great advisor
	1	1.92%	Easy navigation and guidance throughout the whole process
	1	1.92%	Every experience has been a positive one. I've been ecstatic throughout the whole proc
	1	1.92%	Everyone in admissions was very nice and helpful, especially Dixie.
	1	1.92%	Everyone is nice and welcoming even when they don't know you they make u feel like y have known them
	1	1.92%	Everyone was pretty nice
	1	1.92%	Everything was incredibly easy
	1	1.92%	Everything was MUCH easier than I anticipated and everyone was so helpful.
	1	1.92%	Everything went smoothly
	1	1.92%	for me as a first transfer student it was really easy . I thought it was going to be this long draw out proses that was going to take me at least 4 mouths if not more, I got every thin done in less that 2 mouths
	1	1.92%	Great people and instructors so far.
	1	1.92%	Have an excellent advisor
	1	1.92%	I felt very informed about the proccess and was helped in every way that I needed.
	1	1.92%	I get along great with one of my suitemates
	1	1.92%	I had many positive experiences. Every one I've encountered at MSU has been genuine helpful, which is not a common experience for students at large universities. Every one my degree program, my advisor, the admissions office, financial aid, etc. has made transferring to MSU an enjoyable experience.
	1	1.92%	I had many questions and every single person/department I contacted was very easy to to and super friendly. It made for a much smoother and stress free transfer!
	1	1.92%	I like the professionals in my department and the academics are good
	1	1.92%	I loved Transfermation, Bear Bash, and the tour of the campus.
	1	1.92%	I've met people that I have really liked and they seem interesting as well.
	1	1.92%	It was all very straight forward and easy to follow, which made registering a breeze.
	1	1.92%	It was rather frustrating having to wait weeks between meetings. At one point a meeting was set to work out a plan. Had to wait a week or more for meeting, then advisor was not prepared. It took two more weeks before the plan was completed.
	1	1.92%	it was very easy
	1	1.92%	It was very easy to get a meeting with my advisor and register for classes
	1	1.92%	James Bellis really helped me with the registration process and he was very patient in making sure I understood my major requirements for the semester.
	1	1.92%	Me and my roommate know no one here in Springfield after our move and we had a flat on Grand. A Communications professor, Dr. John Bourhos, helped us change our flat w

			hospitality and the help that has been offered to us on multiple occasions.
	1	1.92%	Most people were good about answering emails quickly.
	1	1.92%	My academic adviser was great, kim stagner was very helpful. also ive gotten around the MSU website easily making any questions I have easy to answer.
	1	1.92%	My adviser was extremely helpful in helping my plan out my remaining classes until graduation.
	1	1.92%	My advisor was a great help in making me feel welcomed to MSU and was awesome about helping me pick classes for fall 2013.
	1	1.92%	My advisor was excellent at explaining everything.
	1	1.92%	My advisor when out of her way to contact a head of a department to get approval for a credit reevaluation.
	2	3.85%	N/A
	1	1.92%	No, not really.
	1	1.92%	none
	1	1.92%	None
	1	1.92%	Nursing department advisiors and staff very helpful
	1	1.92%	Talking with my admissions advisor and academic advisor were both very helpful.
	1	1.92%	The classroom sizes are nice. We all are a name and not a number. The professors care.
	1	1.92%	The environment here is so much better than any other college i visited, its big, but not to big that its a pain to get across campus.
	1	1.92%	The transfer process was easy.
	1	1.92%	They worked with me very well worth the reevaluation of credits
	1	1.92%	Very friendly and helpful.
	1	1.92%	Yes! My adviser has been so nice and knowledgeable. Everyone I have interacted with at MSU has been very very nice. A professor even helped to change our spare flat tire, how nice!
	1	1.92%	Yes, the process was very simple and it only took about 10 minutes.
	1	1.92%	You have a great team working in the adult learning services.
52	Respondents		

Q49. Plea	Q49. Please explain if you had any frustrating or disappointing experiences with Missouri State:								
Cou	unt Perc	ent							
	55 100.00	0%							
	Count	Percent							
	1	1.82%		1. I was advised by the head of my major department. Then, a couple months later, when I had a question, they tried to give me a new advisor, who never answered my question. 2. TransferMation was scheduled too late in the day. Especially without the Bear Line Shuttle running, I was scared for my safety getting home. 3. Some of the buildings smell funny. This may sound silly, but if I had had a chance to tour before making my decision, this definitely would have been a factor in my decision.					
	1	1.82%		After stating that a particular class wouldn't work for me because it conflicted with my employment schedule, the advising coordinator said to me, "Oh! You shouldn't work while attending school." this, to me shows a lack of connection to the demands of being a student that needs to pay bills and eat. I had a life before, during, and will have one after my time here at MSU, and the thought that this is not acknowledged not only annoyed me, but gave me serious pause as to my future at an institution that has no idea what life is like outside of academia.					
	1	1.82%		Commuters parking is always full and it has made us late on a few of our classes already.					
	1	1.82%		Contacting my advisor and her not responding or helping whatsoever!					
	1	1.82%		Definitely the way my credits transferred; I am very upset over having to retake freshman level courses that I already took either in high school through the dual credit/AP program or in my first year of college.					
	1	1.82%		Everything has been good for the most part, however I was very frustrated one the first day when i couldn't get into blackboard.					

1 1.	.82%	Financial Aid is still pending and has taken a long time to process through. In addition I ordered my parking permit online and am still waiting on it to arrive in the mail and we are already three days in to the semester.
1 1.	.82%	Financial aid was rude and not helpful.
1 1.	.82%	Gary Stafford (faculty) was rude via email and didn't answer my question. I had it answered by someone else.
1 1.	.82%	Getting my transfer credits straight. And most faculty members don't have an interest in helping
1 1.	.82%	Getting to school and realizing you need passes to park, a bear pass to get your books, and not being told anything about either of them.
1 1.	.82%	Had to make a special trip to meet advisor.
1 1.	.82%	Having to take gen. Ed's previously exempt from at previous university
1 1.	.82%	I changed my major upon getting accepted and the whole process was frustrating because I was having to call between a few different people.
1 1.	.82%	I do not match very well with my roommate
1 1.	.82%	i had a hard time dealing with the people at the vetrans affairs office. they really have no idea what is going on for the reserve and guard members.
1 1.	.82%	I had to figure out who to contact for advising on my own. I did not receive any materials to assist in that process.
1 1.	.82%	I just feel I was thrown out to sea and had to help and discover things all on my own. I was hoping for more help during the process.
1 1.	.82%	I still haven't found anyone who can fix my transcript or help me figure out where to go.
1 1.	.82%	I turned in my verification forms for financial aid three times. The first two times the Financial Aid office said they had not received the forms. The time it takes for the Verification Forms to be processed.
1 1.	.82%	I was a little frustrated by having to take classes that cover the same material as classes I already took at University of Arkansas.
1 1.	82%	I was unable to get accepted into Missouri State until my summer class was on my transcript. Then I was unable to get enrolled in many classes I needed to take so I had to take some at Drury. While talking with my advisor she was very rude many times to me about how my case was very unusual to her and I should not have been doing this. She used the word unusual around 10 times during our conversation. Also I find that having to drive to Springfield from my home town for an advising session to enroll in classes is very inconvenient. A session that lasts 20 minutes to learn nothing and find how unusual your case is is not how I would like to spend 50 dollars in gas to come to Springfield. This advisement session left a bad taste in my mouth and I was actually dreading moving to Springfield because I was afraid of encountering more people like my advisor.
1 1.	.82%	I would have liked to have seen more involvement with transfer students. For example, more programs and activities for us transfer students to feel more a part of the campus.
1 1.	.82%	It took awhile to have the housing hold lifted for class registration
1 1.	.82%	Just depressed from not being with my old friends at JRLC.
1 1.	.82%	Lack of communication regarding financial aid status.
1 1.	.82%	Miscommunication from the financial aid office as to what documents were needed; set back my ability to enroll in classes by a few days.
1 1.	.82%	My 1st advisor quit and no one told me. The day I meet with the second advisor the computers were down. And the day I called to talk to someone else they were rude and discouraged me.
1 1.	.82%	My AA wasn't read right the first time so that has caused for some confusion this first week of class and my adviser is a very busy person so that has been kind of frustrating, but it is getting taken care of. I am not that frustrated about it.
1 1.	.82%	My anatomy class and athletic training classes not be equivalent was frustrating, it made me lose a year of school
1 1.	.82%	my.missouristate.edu is kind of confusing to navigate and find what information I needed.
1 1.	.82%	N/a
2 3.	.64%	na
1 1.	.82%	No
4 7.	.27%	none

1	1.82%	None
1	1.82%	None!
1	1.82%	Nopes
1	1.82%	Not being able to get work study or additional financial aid
1	1.82%	Not really getting to meet other transfer students, I wanted to get to know others who had transferred.
1	1.82%	Not yet!
1	1.82%	Parking is absolutely terrible. Missed 1 class already, yet I have to pay for parking. Very frustrating.
1	1.82%	Parking is horrible! If you accept more students you need to have the parking to satisfy the amount of people
1	1.82%	Parking.
1	1.82%	See above plus "go to the website" does not develop any connection with MSU.
1	1.82%	Slow hearing back
1	1.82%	The only thing that I think should be considered is more scholarships for transfer students. I am an IB diploma recipient and if I had come last year I would have received a substantial scholarship. Transfer students do not qualify for this scholarship. If I earned this diploma I think the scholarship should still be available.
1	1.82%	the shuttle transportation a bit confusing and not real reliable at first
1	1.82%	Transfer evaluation was disappointing
1	1.82%	When I moved in Saturday there was no one there to help with moving which I was counting on because I moved to MSU alone.
1	1.82%	Would be nice to have information, if there is any groups for the adult students.
55 Respondents		

Q50. Do you have any suggestions for how we could have served you better? In responding, please consider whether you received services or information from other colleges that you would have liked to receive from Missouri State but did not.

Cou	unt	Percent			
	18	16.82%		Yes (plea	se explain)
		Count	Percent		
		1	5.56%		Accessibility to people not just web sites. I understand the business need for utilizing the web so much. However, working on a web site on my computer does nothing to build community with MSU.
		1	5.56%		Another college I was considering seemed to offer better information about living off-campus: They had a list of apartment complexes with info on their amenitities, whether they allowed smoking and pets, etc.
		1	5.56%		Ask transfer students what they want and how Missouri State could help achieve that.
		1	5.56%		At AR, they told me every detail about how to sign up for classes, who to contact, and made signing up an easier and less stressful thing.
		1	5.56%		better credit evaluation and more financial aid
		1	5.56%		Easier ways to contact and get ahold of advisors. Better transfer equivalency
		1	5.56%		Help on knowing what classes I need to take to graduate on time.
		1	5.56%		Hire more people so the wait times are not so long, and so you can provide more courteous service to students. Feels like we are just another number sometimes.
		1	5.56%		I would have at least liked to be given a chance to take a test of some sort to prove my competency in the courses rather than being told "Sorry, you have to take these courses whether you like it or not."
		1	5.56%		I would have liked an optional class on how to work your computer system. It would be nice to ask someone questions when I don't understand how part of it works.
		1	5.56%		Just more information regarding everything on campus and how it works.
		1	5.56%		Make the online orientation a whole lot more in depth.
		1	5.56%		More parking would be great. Possibly classifying parking lots even more so. (seniority) also, charging for parking that is not guaranteed sounds crazy to me.

	1	5.56%	Parking is horrible!
	1	5.56%	PARKING. I am a commuter and I am afraid the parking situation is so bad that I might have to miss a class because I can't find a place to park my car.
	1	5.56%	Respond back time should be a little faster
	1	5.56%	The job service on campus is confusing and seems very limited. it would be great for me to work and learn in the same place, not to mention save me money and time.
	1	5.56%	When registering for an online class it needs to specifically state whether or not proctored exams are required and whether outside of online requirements exist. Having a class listed as online that then requires you to fax quizzes and take proctored exams (Math 135 Section 899) is misleading. It needed to state those requirements in the online course schedule.
89	83.18%	No	
107	Respondents		

Q51. In which age	Q51. In which age range do you fall?						
Count	Percent						
0	0.00%		17 or under				
29	27.10%		18 - 19				
45	42.06%		20 - 21				
12	11.21%		22 - 24				
5	4.67%		25 - 29				
16	14.95%		30 or over				
107	Respondents						

Q52. With which race or ethnicity do you identify? (Check all that apply)			
Count	Respondent %	Response %	
2	1.87%	1.72%	American Indian or Alaskan Native
3	2.80%	2.59%	Asian
5	4.67%	4.31%	Black or African American
3	2.80%	2.59%	Hispanic or Latino
2	1.87%	1.72%	Native Hawaiian or Other Pacific Islander
99	92.52%	85.34%	White or Caucasian
2	1.87%	1.72%	Other (please specify)
	Count Percent		
	1 50.00%	human	
107	Respondents		
116	Responses		

