FA13 Transfer Survey_2yr

Description: I will be uploading previous outline with needed adjustments. We will upload email message and list on 8/16/13. We will need to do a survey as we did with the FA12 version.

Date Created: 8/11/2013 11:46:11 AM

Date Created: 8/10/2013 10:46:11 AM

Date Range: 8/19/2013 8:00:00 AM - 8/30/2013 5:00:00 PM Total Respondents: 147

Court	Darcast	college did you ti	
Count	Percent		
1	0.68%		Cottey College
19	12.93%		Crowder College
11	7.48%		East Central College
9	6.12%		Jefferson College
2	1.36%		Linn State Technical College
15	10.20%		Metropolitan Community Colleges
3	2.04%		Mineral Area College
13	8.84%		Missouri State University-West Plains
1	0.68%		Moberly Area College
0	0.00%		North Central Missouri College
12	8.16%		Saint Charles County Community College
19	12.93%		Saint Louis Community Colleges
2	1.36%		State Fair Community College
2	1.36%		Three Rivers Community College
38	25.85%		Other (please specify)
	Count	Percent	
	1	2.63%	allen county community college
	1	2.63%	ASU
	1	2.63%	Central Texas College
	1	2.63%	Coffeyville Community College
	1	2.63%	Cowley College
	1	2.63%	Fort scott community college
	1	2.63%	Fort Scott Community college
	1	2.63%	Fort Scott community college
	1	2.63%	Fox Valley Technical College
	1	2.63%	Genesee Community College
	1	2.63%	Germanna Community College (Virginia)
	2	5.26%	Grossmont College
	1	2.63%	Henry Ford Community College
	1	2.63%	Itasca CC
	1	2.63%	jackson state university
	1	2.63%	Jefferson Community College, Watertown, NY
	2	5.26%	John Wood Community College
	2	5.26%	Johnson County Community College
	1	2.63%	labette
	1	2.63%	Labette Community College
	1	2.63%	Lincoln Trail College
	1	2.63%	MCCKC- Longview

1 2.63% Metro Community College in Omaha Nebraska 1 2.63% Metropoltian community college 1 2.63% Neosho County Community College 1 2.63% Northern Virginia Community College 1 2.63% Northwest Arkansas Community College 1 2.63% OTC 1 2.63% Pitt State University 1 2.63% Prince George's Community College, MD 1 2.63% Sandhills Community College 1 2.63% Sierra College 2 5.26% Southwestern Illinois College 1 2.63% Western Wyoming Community College				
1 2.63% Neosho County Community College 1 2.63% Northern Virginia Community College 1 2.63% Northwest Arkansas Community College 1 2.63% OTC 1 2.63% Pitt State University 1 2.63% Prince George's Community College, MD 1 2.63% Sandhills Community College 1 2.63% Sierra College 2 5.26% Southwestern Illinois College 1 2.63% Western Wyoming Community College		1	2.63%	Metro Community College in Omaha Nebraska
1 2.63% Northern Virginia Community College 1 2.63% Northwest Arkansas Community College 1 2.63% OTC 1 2.63% Pritt State University 1 2.63% Prince George's Community College, MD 1 2.63% Sandhills Community College 1 2.63% Sierra College 2 5.26% Southwestern Illinois College 1 2.63% Western Wyoming Community College		1	2.63%	Metropoltian community college
1 2.63% OTC 1 2.63% Pitt State University 1 2.63% Prince George's Community College, MD 1 2.63% Sandhills Community College 1 2.63% Sierra College 2 5.26% Southwestern Illinois College 1 2.63% Western Wyoming Community College		1	2.63%	Neosho County Community College
1 2.63% OTC 1 2.63% Pitt State University 1 2.63% Prince George's Community College, MD 1 2.63% Sandhills Community College 1 2.63% Sierra College 2 5.26% Southwestern Illinois College 1 2.63% Western Wyoming Community College		1	2.63%	Northern Virginia Community College
1 2.63% Pitt State University 1 2.63% Prince George's Community College, MD 1 2.63% Sandhills Community College 1 2.63% Sierra College 2 5.26% Southwestern Illinois College 1 2.63% Western Wyoming Community College		1	2.63%	Northwest Arkansas Community College
1 2.63% Prince George's Community College, MD 1 2.63% Sandhills Community College 1 2.63% Sierra College 2 5.26% Southwestern Illinois College 1 2.63% Western Wyoming Community College		1	2.63%	отс
1 2.63% Sandhills Community College 1 2.63% Sierra College 2 5.26% Southwestern Illinois College 1 2.63% Western Wyoming Community College		1	2.63%	Pitt State University
1 2.63% Sierra College 2 5.26% Southwestern Illinois College 1 2.63% Western Wyoming Community College		1	2.63%	Prince George's Community College, MD
2 5.26% Southwestern Illinois College 1 2.63% Western Wyoming Community College		1	2.63%	Sandhills Community College
1 2.63% Western Wyoming Community College		1	2.63%	Sierra College
, , , ,		2	5.26%	Southwestern Illinois College
147 Respondents		1	2.63%	Western Wyoming Community College
	147	Respondents		

Q2. What is your major	or? (If you are undec	ided or choosin	ng between two or more majors, please choose "Undecided")
Count	Percent		
8	5.44%		Accounting
2	1.36%		Agriculture/Agriculture Communication
0	0.00%		Agricultural Business/Agricultural Marketing and Sales
1	0.68%		Agricultural Business/Enterprise Management
0	0.00%		Agriculture Business/Agriculture Finance and Management
2	1.36%		Agriculture Education
0	0.00%		Animal Science
1	0.68%		Anthropology
0	0.00%		Art and Design
1	0.68%		Art and Design- Education
0	0.00%		Art History
0	0.00%		Art/Ceramics
0	0.00%		Art/Computer Animation
0	0.00%		Art/Digital Arts
0	0.00%		Art/Drawing
0	0.00%		Art/Metals- Jewelry
0	0.00%		Art/Painting Art/Painting
0	0.00%		Art/Photography
0	0.00%		Art/Printmaking
0	0.00%		Art/Sculpture
1	0.68%		Athletic Training
0	0.00%		Biology - Education/Categorical Science
1	0.68%		Biology - Education/Unified Science
0	0.00%		Biology/Ecology, Evolution and Systematics
0	0.00%		Biology/Microbiology & Biotechnology
0	0.00%		Biology/Organismal Biology
5	3.40%		Biology/Wildlife Biology
3	2.04%		Biology
6	4.08%		Business Education
2	1.36%		Cell and Molecular Biology
0	0.00%		Chemistry- Education/Categorical Science
0	0.00%		Chemistry- Education/Unified Science
1	0.68%		Chemistry/Biochemistry
0	0.00%		Chemistry/Industrial
1	0.68%		Chemistry
2	1.36%		Child and Family Development
0	0.00%		Civil Engineering
1	0.68%		Clinical Laboratory Sciences-Medical Technology
1	0.68%		Clothing, Textiles and Merchandising/Fashion Design and Product Development
2	1.36%		Clothing, Textiles and Merchandising/Fashion Merchandising and Management
0	0.00%		Communication Sciences and Disorders/Audiology
2	1.36%		Communication Sciences and Disorders/Education of the Deaf

1	0.68%	Communication/Comm Studies- BA
0	0.00%	
1	0.68%	Communication/Ethical Leadership Communication/Health Comm
0	0.00%	Communication/Intercultural Com and Diversity
0	0.00%	Communication/Intercultural
0	0.00%	Communication/Interpersonal
0	0.00%	Communication/Organizational
0	0.00%	Communication/Rhetoric
5	3.40%	Communication Science and Disorders/Speech Language Path
2	1.36%	Computer Information Systems
3	2.04%	Computer Science
0	0.00%	Construction Management
1	0.68%	Criminology
0	0.00%	Design/Graphic Design and Illustration
1	0.68%	Design/Graphic Design
0	0.00%	Design/Illustration
1	0.68%	Dietetics
0	0.00%	Early Childhood Education
0	0.00%	Earth Science Education/Unified Science
1	0.68%	Economics
0	0.00%	Electrical Engineering
1	0.68%	Electronic Arts/Audio Studies
0	0.00%	Electronic Arts/Comp Animation Studies
0	0.00%	Electronic Arts/Video Studies
17	11.56%	Elementary Education
0	0.00%	Emerging Technologies Management
0	0.00%	English/Creative Writing
0	0.00%	English/Literature
2	1.36%	English- Education
1	0.68%	Entertainment Management
1	0.68%	Entrepreneurship
0	0.00%	Environmental Plant Science/Crop Science
0	0.00%	Environmental Plant Science/Horticulture
5	3.40%	Exercise and Movement Science/Health Studies
1	0.68%	Facility Management
0	0.00%	Family and Consumer Sciences - Education
3	2.04%	Finance
0	0.00%	Finance/Financial Planning
0	0.00%	Finance/Real Estate
0	0.00%	French
0	0.00%	French- Education
5	3.40%	General Business
0	0.00%	Geography/Environmental-Natural Resources
0	0.00%	Geography/Geotourism

0	0.00%	Geography/Travel Geography
1	0.68%	Geography
2	1.36%	Geology
0	0.00%	Geospatial Sciences
0	0.00%	German
0	0.00%	German- Education
0	0.00%	Gerontology
0	0.00%	Global Studies
0	0.00%	Health Services - Clinical Services
0	0.00%	Health Services - Health Services
0	0.00%	History
1	0.68%	History - Education
0	0.00%	Hospitality and Restaurant Administration/Club Management
0	0.00%	Hospitality and Restaurant Administration/Food and Beverage
0	0.00%	Hospitality and Restaurant Administration/General Options
0	0.00%	Hospitality and Restaurant Administration/Lodging
0	0.00%	Hospitality and Restaurant Administration/Senior Living Management
0	0.00%	Information Technology Service Management
0	0.00%	Interactive New Media Studies
2	1.36%	Interior Design
0	0.00%	Journalism/Broadcast Journalism
1	0.68%	Journalism/Print Journalism
0	0.00%	Logistics and Supply Chain Management
1	0.68%	Management/Administrative Management
0	0.00%	Management/Human Resources Management
0	0.00%	Management/International Business Administration
0	0.00%	Management/Operations Management
3	2.04%	Marketing/Advertising and Promotion
0	0.00%	Marketing/Marketing Management
0	0.00%	Marketing/Marketing Research
1	0.68%	Marketing/Sales/Sales Management
0	0.00%	Mass Media/Digital Film Production
0	0.00%	Mass Media/Film Studies
0	0.00%	Mass Media/Media Operations
0	0.00%	Mass Media/Media Production
0	0.00%	Mass Media/Media Studies
0	0.00%	Mathematics/Actuarial Mathematics
0	0.00%	Mathematics/Applied Mathematics
0	0.00%	Mathematics/Statistics
0	0.00%	Mathematics
1	0.68%	Mathematics- Education
0	0.00%	Middle School Education
0	0.00%	Music/Composition
0	0.00%	Music/Instrumental Performance

0	0.00%	Music/Instrumental
0	0.00%	Music/Instrumental Music/Jazz Performance
0	0.00%	Music/Jazz Performance Music/Keyboard Performance
0	0.00%	Music/Vocal Choral
0	0.00%	Music/Vocal Performance
0	0.00%	Musical Theatre
	0.00%	
0		Music
0	0.00%	Natural Resources
9	6.12%	Nursing
0	0.00%	Philosophy Dhysical Education
0	0.00%	Physical Education
0	0.00%	Physics- Education
0	0.00%	Physics
0	0.00%	Planning/Community Regional Planning
0	0.00%	Planning/Tourism Planning and Development
0	0.00%	Political Science
0	0.00%	Pre-Chiropractic
0	0.00%	Pre-Dental Hygiene
0	0.00%	Pre-Dentistry
0	0.00%	Pre-Engineering
0	0.00%	Pre-Health Profession
0	0.00%	Pre-Law
0	0.00%	Pre-Medicine
0	0.00%	Pre-Occupational Therapy
0	0.00%	Pre-Optometry
1	0.68%	Pre-Pharmacy
0	0.00%	Pre-Physical Therapy
0	0.00%	Pre-Physician Assistant
0	0.00%	Pre-Veterinary Medicine
0	0.00%	Professional Writing
4	2.72%	Psychology
0	0.00%	Public Administration
1	0.68%	Public Relations
0	0.00%	Radiography/Education
0	0.00%	Radiography/Management
1	0.68%	Radiography/Science
2	1.36%	Recreation, Sport and Park Administration
0	0.00%	Religious Studies
0	0.00%	Respiratory Therapy/Education
0	0.00%	Respiratory Therapy/Management
0	0.00%	Respiratory Therapy/Science
0	0.00%	Risk Management and Insurance
2	1.36%	Social Work
0	0.00%	Sociology

147	Respondents	
10	6.80%	Undecided
4	2.72%	Wildlife Conservation and Management
2	1.36%	Theatre/Design/Technology/Stage Mgt
0	0.00%	Theatre/Dance
0	0.00%	Theatre/Acting
0	0.00%	Theatre Studies
2	1.36%	Technology Management
0	0.00%	Technology Education
0	0.00%	Speech and Theatre Education/Theatre
0	0.00%	Speech and Theatre Education/Communication
1	0.68%	Special Education/Cross Categorical
0	0.00%	Spanish- Education
0	0.00%	Spanish
0	0.00%	Socio-Political Communication

Q3. Which of the following best describes your decision to attend Missouri State?				
Count	Percent			
36	24.49%	I knew when I started at my community college that I would transfer to MSU.		
91	61.90%	I decided to transfer while a student at my community college.		
20	13.61%	I didn't decide to transfer until after I graduated.		
147	Respondents			

Q4. Did you consid	Q4. Did you consider attending colleges other than Missouri State?				
Count	Percent				
91	61.90%	Yes			
56	38.10%	No			
147	Respondents				

Q5. W	Q5. Which institutions did you consider?					
(Count	Percent				
	86	100.00%				
		Count	Percent			
		1	1.16%	Bowling Green State University, University of Nebraska		
		1	1.16%	Central Methodist College		
		1	1.16%	College of the Ozarks		
		1	1.16%	Collins College		
		1	1.16%	Drury		
		1	1.16%	Drury University		
		1	1.16%	Eastern Connecticut University and SUNY IT		
		1	1.16%	Fort Hayes State University		
		1	1.16%	Harding University, Mizzou		
		2	2.33%	Kansas State University		
		1	1.16%	KU Mizzou		
		1	1.16%	Lindenwood		

1 1.16	%	maryville university, st louis university
1 1.16	%	Maryville University, UMSL, and SEMO
1 1.16	%	missouri aouthern state university
1 1.16	%	Missouri Southern
1 1.16	%	missouri southern state university
1 1.16	%	Missouri university
5 5.81	%	Mizzou
1 1.16	%	Mizzou and Lindenwood
1 1.16	%	Mizzou, Saint Louis University, Southern Illinois University - Edwardsville, University of Central Missouri
1 1.16	%	MIZZOU, University of Arkansas
1 1.16	%	mssu
1 1.16	%	MSSU
1 1.16	%	MSU or MSSU
1 1.16	%	Murray State University; Kansas State University
1 1.16	%	North West
1 1.16	%	Northwest
1 1.16	%	northwest missouri state
1 1.16	%	Northwest Oklahoma State University
1 1.16	%	отс
1 1.16	%	OTC, Drury
1 1.16	%	Pitt state
2 2.33	%	Pittsburg State University
2 2.33	%	SEMO
1 1.16	%	SEMO, NWMS
1 1.16	%	Slu, UMC, UMKC, UCM
1 1.16	%	South East Missouri State
1 1.16	%	Southeast Missouri state
1 1.16	%	Southeast Missouri State
1 1.16	%	Southeast Missouri state university
1 1.16	%	Southeast Missouri State, Mizzou, UMSL
1 1.16	%	southeast mo state
1 1.16	%	St. Louis University & University of Missouri St. Louis
1 1.16	%	Stephens College
2 2.33	%	Truman State University
1 1.16	%	Truman State University and University of Missouri- St. Louis
1 1.16	%	Turman State University
1 1.16	%	UA
1 1.16	%	ucm, washburn, emporia, midland
2 2.33	%	UMKC
1 1.16	%	umkc, mu
2 2.33	%	UMSL
1 1.16	%	UMSL and SEMO
1 1.16	%	University of Arkansas
4 4.65	%	University of Central Missouri


1 1.16% University of Central Missouri, Pittsburg State University and University of Arkansas 1 1.16% University of Illinois 1 1.16% University Of Maine, Wichita State University, University Of Missouri, Kansas State University of Maryland 1 1.16% University of Missouri 1 1.16% University of Missouri St. Louis 1 1.16% University of Missouri St. Louis, Mizzou 1 1.16% University of Missouri; ASU 1 1.16% University of Missouri-Columbia 1 1.16% University of North Carolina, University of Kansas, Kansas State University 1 1.16% Vanderbilt University 1 1.16% Virgina Tech, Kentucky, Illinois State, Kansas 1 1.16% Virginia universities				
1 1.16% University Of Maine, Wichita State University, University Of Missouri, Kansas State University of Maryland 5 5.81% University of Missouri 1 1.16% University of Missouri St. Louis 1 1.16% University of Missouri St. Louis, Mizzou 1 1.16% University of Missouri; ASU 1 1.16% University of Missouri-Columbia 1 1.16% University of Missouri-Columbia 1 1.16% University of North Carolina, University of Kansas, Kansas State University 1 1.16% Vanderbilt University 1 1.16% Virgina Tech, Kentucky, Illinois State, Kansas 1 Virginia universities		1	1.16%	University of Central Missouri, Pittsburg State University and University of Arkansas
University 1 1.16% University of Maryland 5 5.81% University of Missouri 1 1.16% University of Missouri St. Louis 1 1.16% University of Missouri St. Louis, Mizzou 1 1.16% University of Missouri; ASU 1 1.16% University of Missouri-Columbia 1 1.16% University of North Carolina, University of Kansas, Kansas State University 1 1.16% Vanderbilt University 1 1.16% Virgina Tech, Kentucky, Illinois State, Kansas 1 Virginia universities		1	1.16%	University of Illinois
5 5.81% University of Missouri 1 1.16% University of Missouri St. Louis 1 1.16% University of Missouri St. Louis, Mizzou 1 1.16% University of Missouri; ASU 1 1.16% University of Missouri-Columbia 1 1.16% University of North Carolina, University of Kansas, Kansas State University 1 1.16% Vanderbilt University 1 1.16% Virgina Tech, Kentucky, Illinois State, Kansas 1 1.16% Virginia universities		1	1.16%	
1 1.16% University of Missouri St. Louis 1 1.16% University of Missouri St. Louis, Mizzou 1 1.16% University of Missouri; ASU 1 1.16% University of Missouri-Columbia 1 1.16% University of North Carolina, University of Kansas, Kansas State University 1 1.16% Vanderbilt University 1 1.16% Virgina Tech, Kentucky, Illinois State, Kansas 1 1.16% Virginia universities		1	1.16%	University of Maryland
1 1.16% University of Missouri St. Louis, Mizzou 1 1.16% University of Missouri; ASU 1 1.16% University of Missouri-Columbia 1 1.16% University of North Carolina, University of Kansas, Kansas State University 1 1.16% Vanderbilt University 1 1.16% Virgina Tech, Kentucky, Illinois State, Kansas 1 1.16% Virginia universities		5	5.81%	University of Missouri
1 1.16% University of Missouri; ASU 1 1.16% University of Missouri-Columbia 1 1.16% University of North Carolina, University of Kansas, Kansas State University 1 1.16% Vanderbilt University 1 1.16% Virgina Tech, Kentucky, Illinois State, Kansas 1 1.16% Virginia universities		1	1.16%	University of Missouri St. Louis
1 1.16% University of Missouri-Columbia 1 1.16% University of North Carolina, University of Kansas, Kansas State University 1 1.16% Vanderbilt University 1 1.16% Virgina Tech, Kentucky, Illinois State, Kansas 1 1.16% Virginia universities		1	1.16%	University of Missouri St. Louis, Mizzou
1 1.16% University of North Carolina, University of Kansas, Kansas State University 1 1.16% Vanderbilt University 1 1.16% Virgina Tech, Kentucky, Illinois State, Kansas 1 1.16% Virginia universities		1	1.16%	University of Missouri; ASU
1 1.16% Vanderbilt University 1 1.16% Virgina Tech, Kentucky, Illinois State, Kansas 1 1.16% Virginia universities		1	1.16%	University of Missouri-Columbia
1 1.16% Virgina Tech, Kentucky, Illinois State, Kansas 1 1.16% Virginia universities		1	1.16%	University of North Carolina, University of Kansas, Kansas State University
1 1.16% Virginia universities		1	1.16%	Vanderbilt University
, and the state of		1	1.16%	Virgina Tech, Kentucky, Illinois State, Kansas
86 Respondents		1	1.16%	Virginia universities
	86	Respondents		


Q6. Please rate how important the following issues were in choosing which four-year college to attend: - Location						
Count	Percent					
50	34.97%		Extremely important			
34	23.78%		Very important			
41	28.67%		Moderately important			
14	9.79%		Slightly important			
4	2.80%		Not at all important			
143	Respondents					

Q7. Please rate ho	Q7. Please rate how important the following issues were in choosing which four-year college to attend: - Cost						
Count	Percent						
93	65.03%	Extremely important					
40	27.97%	Very important					
9	6.29%	Moderately important					
1	0.70%	Slightly important					
0	0.00%	Not at all important					
143	Respondents						

Q8. Please rate ho	Q8. Please rate how important the following issues were in choosing which four-year college to attend: - Academic quality							
Count	Percent							
86	60.14%		Extremely important					
41	28.67%		Very important					
13	9.09%		Moderately important					
2	1.40%		Slightly important					
1	0.70%		Not at all important					
143	Respondents							

Q9. How well did N	Q9. How well did Missouri State University compare to other institutions you considered in the following areas? - Location							
Count	Percent							
40	44.44%		Better					
33	36.67%		The same					
17	18.89%		Worse					
90	Respondents							






Q12. Did you utilize	Q12. Did you utilize the Missouri State website?								
Count	Percent								
142	99.30%	Yes							
1	0.70%	No							
143	Respondents								

Q13. How helpful is	Q13. How helpful is the Missouri State website in answering your transfer questions?							
Count	Percent							
29	20.71%		Extremely helpful					
69	49.29%		Very helpful					
36	25.71%		Moderately helpful					
6	4.29%		Slightly helpful					
0	0.00%		Not at all helpful					
140	Respondents							

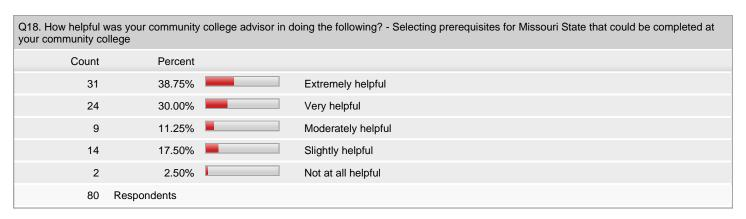
Q14. For which	Q14. For which of the following did you utilize the Missouri State website? (Check all that apply)							
Count	Respondent %	Response %						
134	95.71%	14.81%	Admission/application information					
115	82.14%	12.71%	Class scheduling/registration					
89	63.57%	9.83%	Contact/directory information					
110	78.57%	12.15%	Cost information					
104	74.29%	11.49%	Financial Aid information					
56	40.00%	6.19%	Housing information/contract					
81	57.86%	8.95%	Information about academic programs					
99	70.71%	10.94%	Transfer equivalency information (how my classes will transfer)					

114	81.4	43%	12.60%	Transfer "To-Do" checklist
3	2.	14%	0.33%	Other (please specify)
	Count	Percent		
	1	33.33%		Adult Student Services
	1	33.33%		setting up a campus visit
	1	33.33%		Vetrans Services
140	Respondents			
905	Responses			



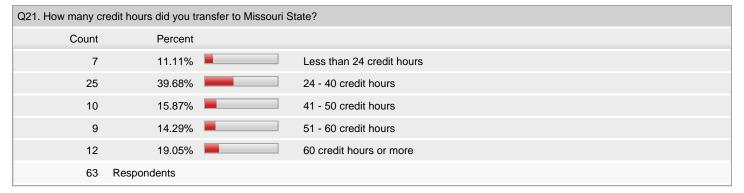


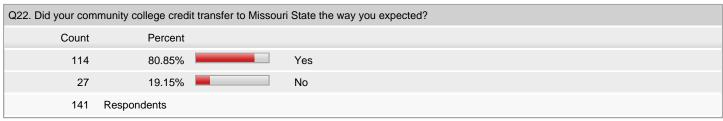
Q17. How helpful was your community college advisor in doing the following? - Providing information needed to assist you in transferring to Missouri State							
Count	Percent						
38	47.50%		Extremely helpful				
24	30.00%		Very helpful				
7	8.75%		Moderately helpful				
7	8.75%		Slightly helpful				
4	5.00%		Not at all helpful				
80	Respondents						

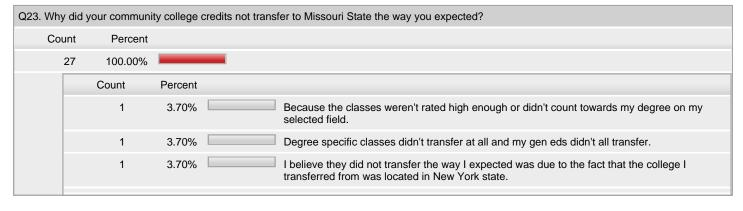




Q20. Did you complete an Associate degree before transferring to Missouri State?								
Count	Percent							
78	55.32%		Yes					
63	44.68%		No					
141	Respondents							



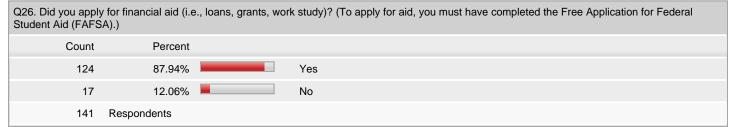


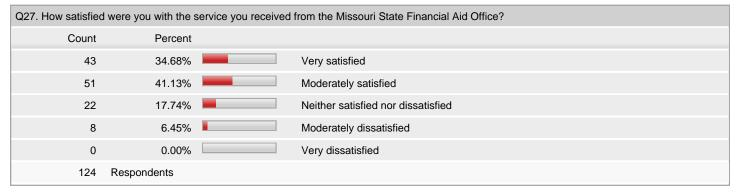


1	3.70%	I expected all of my hours to transfer because I had gotten my AA degree from Crowder.
1	3.70%	I had several classes that were transferred in as a "000" level course as well as some military training that should have been evaluated at a higher level.
1	3.70%	I have been out of school for a long time. I have to repeat a biology course because it did not have a lab attached. I feel it is a waste of everyone's time, energy, planning and money to make me repeat a class that has no bearing on my degree.
1	3.70%	I have taken college math, and was surprised that it did not transfer. Although the refreshment of math will be beneficial.
1	3.70%	I thought I would have had more credits transferred that I did.
1	3.70%	I was under the impression that all of my credits would transfer.
1	3.70%	Math did not transfer to math classes
1	3.70%	Most transferred as general electives and not the general Ed course they are.
1	3.70%	My math class was not approved and was expecting a credit.
1	3.70%	My PE class, Excel 2010 class, and Technical Writing class did not count as what I took them as. I am currently working on getting them reevaluated.
1	3.70%	n/a
1	3.70%	Not all were accepted by Mo State
1	3.70%	Not sureI'm still working to find out why.
1	3.70%	Some courses I took at my community college didn't count as equivalents to some of the classes here. Despite finishing my AA with 68 credit hours, I still have a sophomore status in my third year as a college student. It really bothers me because some of the classes I took had similar titles or dealt with similar material. For instance, I took a management course at my community college that dealt with business leadership and communication. However, that doesn't count as the MGT 286 course, Business Communications, here at MSU. This was one of the classes required to enter the college of business. Since I don't have this course's credits from MSU I have to take MGT 286 as a 3 hour evening class during my first year here at MSU. This is less than ideal and I wish someone at MSU or my community college would've explained to me the COB admission requirements for MSU a lot sooner than heading into my last semester at community college. Luckily, I was informed that I should take some more classes during the summer to avoid being too far behind in my admissions requirements. This meant I had to take 17 credit hours during the summer. The easiest solution to avoid this problem would be MSU and my community college organizing what course requirements students must take if they are considering MSU's college of business.
1	3.70%	some of my physical education classes did not transfer
1	3.70%	Some science classes didn't transfer.
1	3.70%	The Degree program I was initially in got cut. So those hours transferred as electives
1	3.70%	the linn state advisor said everything would transfer but my math didn't so I have to pay for math classes all over again
1	3.70%	there were some classes that are the exact same that I did at my community college that MSU offers but my credits didn't met the requirements
1	3.70%	There were some credits that didnt transfer into any category.
1	3.70%	They did not transfer as the classes they actually were. Instead, they almost all transferred as just electives.
1	3.70%	They wouldnt transfer as the classes they were considered. Ex. My communications class / speech class. I hate giving speeches and now I have to do it twice because it isnt transferable.
1	3.70%	Thought more would be transferred.
1	3.70%	Unsure
27 Respondents		

Q24. Please indicate your level of agreement with the following statement:I feel I received appropriate customer service from the Office of Admissions.						
Count	Percent					
70	49.65%		Strongly agree			
55	39.01%		Moderately agree			
13	9.22%		Neither agree nor disagree			
1	0.71%		Moderately disagree			
1	0.71%		Strongly disagree			
1	0.71%		Not applicable			
141	Respondents					

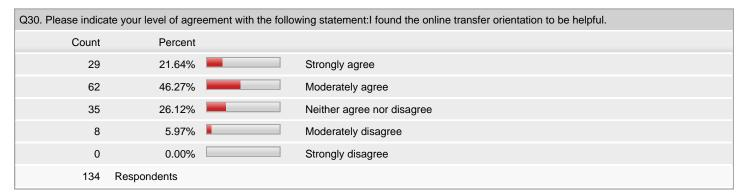








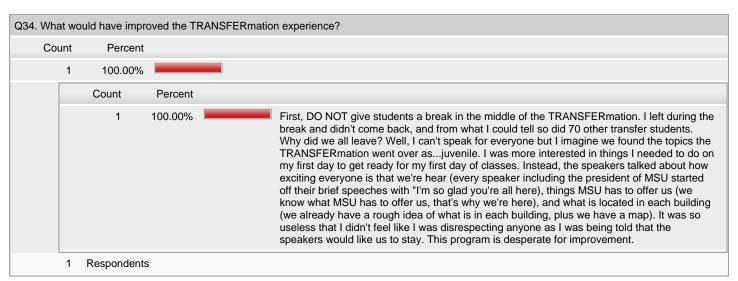
Q29. How satisfied were you with the service you received from the Missouri State Residence Life, Housing and Dining Services in setting up your on-campus living arrangements?						
Count	Percent					
28	56.00%		Very satisfied			
17	34.00%		Moderately satisfied			
3	6.00%		Neither satisfied nor dissatisfied			
2	4.00%		Moderately dissatisfied			
0	0.00%		Very dissatisfied			
50	Respondents					



Q31. Wh	at would have improved the online orientation experience?					
Co	unt	Percent				
	5	100.00%				
		Count	Percent			
		1	20.00%	Anything online doesn't work very well, I prefer interacting with a person		
		1	20.00%	as a student not living on campus, and doing ITV classes it didn't seem really relevant to me.		
		1	20.00%	It should cover more material regarding what needs to be done your first day here. Things like, where to park, where to get your Bear Pass card, where you need to get books, and other things. Maybe just a one day schedule of things to do for new students. I had to figure out a lot of this stuff on my own.		
		1	20.00%	Make things easier for me to find. Im new to this school. I need things simple.		
		1	20.00%	nothing		
	5	Respondents				

Q32. Did you atten	Q32. Did you attend TRANSFERmation?					
Count	Percent					
33	23.40%		Yes			
108	76.60%		No			
141	Respondents					

Count Percent 12 36.36% Strongly agree 13 39.39% Moderately agree 3 9.09% Neither agree nor disagree 4 12.12% Moderately disagree
13 39.39% Moderately agree 3 9.09% Neither agree nor disagree
3 9.09% Neither agree nor disagree
4 12 12% Moderately disagree
TELLETO MICAGINATION AND AND AND AND AND AND AND AND AND AN
1 3.03% Strongly disagree
33 Respondents



Q35. By what	means did you	learn how	to enroll (i.e., be	e advised and re	gister) for your classes? (Check all that apply)
Count	Responder	nt %	Response %		
80	56.	74%	25.40%		Received the "Checklist for Admitted Transfer Students" that arrived in the mail
69	48.9	94%	21.90%		Read the instructions on the Missouri State website
73	51.	77%	23.17%		Called my Missouri State academic department and talked with my advisor
35	24.8	82%	11.11%		Called Missouri State Office of Admissions
48	34.0	04%	15.24%		Viewing the online transfer orientation
10	7.0	09%	3.17%		Other (please specify)
	Count	Percent			
	1	10.00%		Adult Student S	Servives
	1	10.00%		advisor at Crow	<i>r</i> der
	1	10.00%		asked my wife v	who used to work at MSU
	1	10.00%		Friends who alr	eady go here helped me out.
	1	10.00%		met with my ad	visor
	1	10.00%		met with my ad	visor while visiting campus
	1	10.00%		Patsy Garner, a	academic advisor at Crowder
	1	10.00%		Spoke with my	advisor in person.
	1	10.00%		Talked with a fr	iend.
	1	10.00%		Visited with my through e-mail a	MSU advisor. Then switched my major, and consulted with my advisor about what classes to take.
141	Respondents				,
315	Responses				

Q36. By what de	Q36. By what department were you advised when enrolling? (Check all that apply)						
Count	Respondent %	Response %					
98	69.50%	64.05%	Department of your major				
9	6.38%	5.88%	Academic Advisement Center-University Hall 109				
6	4.26%	3.92%	Education Advisement Center-Hill Hall 202				
24	17.02%	15.69%	Business Advisement Center-Glass Hall 106				
5	3.55%	3.27%	Adult Student Services-Carrington Hall 314				
6	4.26%	3.92%	Other (please specify)				
	Count Percent						

	1 16.67	%	Athletics
	1 16.67	%	Brittany Lescano is so helpful
	1 16.67	%	Crowder College/ MSU advisor Patsy Garner
	1 16.67	%	Darr College of Agriculture Karls 201
	1 16.67	%	MSU Weat Plains Advisor
	1 16.67	%	Nursing
5	3.55%	3.27%	I did not meet with an advisor.
141	Respondents		
153	Responses		

Q37. Please indicate your level of satisfaction with the following: - Advice you received from your MSU advisor regarding what courses to take for your first semester at Missouri State Count Percent 102 75.00% Very satisfied 16.91% Moderately satisfied 23 6 4.41% Neither satisfied nor dissatisfied 2 1.47% Moderately dissatisfied 2 1.47% Very dissatisfied 0.74% Not applicable 136 Respondents

Q38. Please indica	ate your level of satis	sfaction with the follo	wing: - Ease of scheduling appointment with your MSU advisor
Count	Percent		
87	63.97%		Very satisfied
34	25.00%		Moderately satisfied
9	6.62%		Neither satisfied nor dissatisfied
2	1.47%		Moderately dissatisfied
2	1.47%		Very dissatisfied
2	1.47%		Not applicable
136	Respondents		

136	Respondents					
2	1.47%	Not applicable				
2	1.47%	Very dissatisfied				
0	0.00%	Moderately dissatisfied				
12	8.82%	Neither satisfied nor dissatisfied				
32	23.53%	Moderately satisfied				
88	64.71%	Very satisfied				
Count	Percent					
Q39. Please indica	239. Please indicate your level of satisfaction with the following: - The amount of time you spent with your MSU advisor					

Q40. Please indica	ate your level of satis	sfaction with the follo	wing: - Explanation of your degree requirements by your MSU advisor
Count	Percent		
84	61.76%		Very satisfied
36	26.47%		Moderately satisfied
9	6.62%		Neither satisfied nor dissatisfied
4	2.94%		Moderately dissatisfied
2	1.47%		Very dissatisfied
1	0.74%		Not applicable
136	Respondents		

Q41. Please indica	Q41. Please indicate your level of satisfaction with the following: - Your understanding of your Transfer Credit Evaluation						
Count	Percent						
79	58.09%		Very satisfied				
37	27.21%		Moderately satisfied				
14	10.29%		Neither satisfied nor dissatisfied				
4	2.94%		Moderately dissatisfied				
2	1.47%		Very dissatisfied				
0	0.00%		Not applicable				
136	Respondents						

Q42. Did you talk v	with your MSU acade	emic advisor about h	aving any of your transfer credits reevaluated?
Count	Percent		
50	36.76%		Yes
86	63.24%		No
136	Respondents		

Q43. Was your MS	SU advisor knowledg	eable about the onli	ne reevaluation process?
Count	Percent		
47	94.00%		Yes
3	6.00%		No
50	Respondents		

Q44. Have you util	ized the online reevalua	ation process?				
Count	Percent					
30	60.00%		Yes			
20	40.00%		No			
50	Respondents					

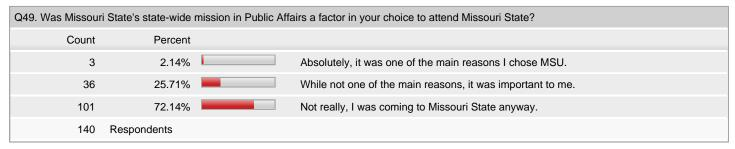
Q45. How satisfied	I were you with the f	unctionality of the or	nline tool?
Count	Percent		
16	53.33%		Very satisfied
13	43.33%		Moderately satisfied
1	3.33%		Neither satisfied nor dissatisfied
0	0.00%		Moderately dissatisfied
0	0.00%		Very dissatisfied
30	Respondents		

Q46. Pleas	e prov	vide us with	the reason(s) for your dissatisfaction so we may have the opportunity to improve the process:
Coun	nt	Percent	
	0	0.00%	
	(Count	Percent
	0 R	espondents	

Q47. The following services and opportunities were explored in the online transfer orientation and SOAR sessions. Which of these, if any, would you have liked to have received more information about? (Check all that apply)

Count	Respondent %	Response %	
39	27.86%	15.73%	Bear CLAW (Center for Learning And Writing)
28	20.00%	11.29%	Career Services
21	15.00%	8.47%	Taylor Health Center
48	34.29%	19.35%	Student Organizations
27	19.29%	10.89%	Intramurals
30	21.43%	12.10%	Athletic Events
55	39.29%	22.18%	None of the above
140	Respondents		
248	Responses		

Q48. Which of the	e following are you most into	erested using or particip	pating in as a stude	nt? (Check all that apply)
Count	Respondent %	Response %		
42	30.00%	16.41%		Bear CLAW (Center for Learning And Writing)
23	16.43%	8.98%		Career Services
19	13.57%	7.42%		Taylor Health Center
62	44.29%	24.22%		Student Organizations
33	23.57%	12.89%		Intramurals
47	33.57%	18.36%		Athletic Events
30	21.43%	11.72%		None of the above
140	Respondents			
256	Responses			



Q50. How satisfied	I are you with your dec	cision to transfer to	Missouri State University?
Count	Percent		
93	66.43%		Very satisfied
33	23.57%		Moderately satisfied
12	8.57%		Neither satisfied nor dissatisfied
1	0.71%		Moderately dissatisfied
1	0.71%		Very dissatisfied
140	Respondents		

Q51. Please indica	te your level of agre	ement with the follow	wing statement: I feel connected at Missouri State University.
Count	Percent		
41	29.29%		Strongly agree
57	40.71%		Moderately agree
33	23.57%		Neither agree nor disagree
4	2.86%		Moderately disagree
5	3.57%		Strongly disagree
140	Respondents		

Q52. What ar	re things Missou	i State could have done to strengthen or further strengthen your connection to Missouri State?	
Count	Percent		
102	72.86%	Nothing, I feel they have done a good job	
23	16.43%	Nothing, I'm not interested in developing a stronger connection to MSU	
15	10.71%	Other (please specify)	
	Count	Percent	
	1	As a non traditional student I would have appreciated more information about online material for courses. I am not a "techie" and after attending my first clause overwhelmed by the amount of online requirements.	
	1	6.67% better advisor	
	1	6.67% Done some sort of event that helps transfer students meet people.	
	1	6.67% Emails as to how get involved with organizations	
	1	6.67% Finacial aid on the Springfield and WestPlains Campuses should comunicate paperwork. I had to do two of everything.	and share
	1	gaved me an advisor that didnt act like he dint have time for me.however i er week before school.	rolled only a
	1	6.67% Have a better program than Blackboard, it's hard to keep up with classes who the University chose doesn't satisfy in their performance.	en the program
	1	6.67% I hace just started	
	1	6.67% I think there should be more connection programs for students with kids and	a family.
	1	6.67% I'm going to try to get more connected throughout the student organizations.	
	1	6.67% I'm still learning how to connect with organizations and peers	
	1	6.67% Nothing on your end. I am just adjusting to school after 10 years	
	1	6.67% Organize more chances to meet people in your area of studies	
	1	some of the communication and science disorders people, higher than the fir very helpful when i wanted to find a class on my first day.	st floor, weren't
	1	6.67% tried to find a way so i dont have to re take my math for the second time	
140	Respondents		

. i ieas	e explain il y	ou nau any pos	sitive expendince	s with Missouri State while going through the transfer process:
Cour	nt Perc	ent		
6	3 100.0	0%		
	Count	Percent		
	1	1.59%		i was treated by the admissions office wonderfully, they went above and beyond what I expected.
	1	1.59%		A big reason I came here was because of my meeting with the nursing program.
	1	1.59%		All of the faculty are very friendly and well-trained.
	1	1.59%		All of the staff and faculty that I spoke with throughout the process were wonderful, polite and helpful!

1 1.59%	,)	Bear Bash was fun.
1 1.59%		Biology Department just did a great job in helping me with my transferring of credits and schedule ideas.
1 1.59%		Everyone (students and faculty) have all been very helpful. Whether it be registering for classes or getting involved with organizations there is always someone there to help.
1 1.59%		Everyone has been very helpful and friendly.
1 1.59%		Everyone is helpful in aiding new students
1 1.59%		Everyone was friendly and helpful.
1 1.59%		Everyone was just very helpful and nice.
1 1.59%		Everyone was very friendly and helpful. They were more than willing to sit down and explain anything I didn't understand.
1 1.59%		Everything went smoothly and I felt very informed for the whole process.
1 1.59%		Great people!
1 1.59%		I did everything myself. The ladies that I talked to in Financial Aid about parent plus loans were really kind.
1 1.59%		I did have positive experiences. My advisor was the one that made things so helpful.
1 1.59%		I had a great deal of help from admissions advisor Emily Trammell. She helped me for about a year, and I really could not have done it without her! She is one of the reasons I came to MSU. Also my department advisor Marcia Ratcliff really helped me out with specific courses. I look forward to working with her in the future more.
1 1.59%		I learned that my College Algebra credits Transferred and I don't have to take College Algebra at MSU! WHOO!!
1 1.59%		I received all the help needed to transfer with ease.
1 1.59%		I take ITV classes and so I have a cohort through MSU who advised me. I was not getting anything from this person so, I contacted the Education department at MSU at was very pleased with their knowledge, support, and concern for me as a student. I think they provided me with much more information and services than my cohort was willing to give. This confirmed for me that MSU was the right fit for me.
1 1.59%		I think the best experience I had going through the transfer process was when my advisor explained how my credits transferred and why some did not.
1 1.59%		I thought Transfermation was a very positive experience. I was able to meet new friends and lean a lot about the campus!
1 1.59%		I was very informed during the entire transfer process, which was greatly helpful
1 1.59%		I was very pleased with the enrolling process with my advisor. He was very clear, thorough and helpful in creating my school schedule.
1 1.59%		It is hard to feel connected when attending MSU from a campus other than Springfield
1 1.59%		It was a speedy process.
1 1.59%		It was an easy transfer process.
1 1.59%		It was very impressive having so much help when entering the campus housing. Everyone was very friendly and helpful in moving into the dorm.
1 1.59%		Jonathan Talley at Adult Student Services did a great job helping me through the transfer process. He was informative and thorough and very friendly and easy to work with.
1 1.59%		Josh, in the Fashion department, my adviser is nice and easy to talk to. And he was willing to do anything to get me the classes I need.
1 1.59%		Just learning how it works
1 1.59%		Meeting people
1 1.59%		My academic advisor was absolutely amazing and extremely helpful!
1 1.59%		my adviser was helpful
1 1.59%		My advisers were very patient and helpful.
1 1.59%		My advisor didn't treat me like I was just another kid that she had to deal with, it felt like she actually cared what I did.
1 1.59%		My Advisor in the Nursing department went above and beyond to help me get down here and feel wanted and a part of the MSU family!

1	1.59%	My advisor was a great help through the process.
1	1.59%	My advisor was actually through west plains. Her name is Susan Johnsonshe is amazing She helps and explains things to me.
1	1.59%	My advisor was extremely helpful, and so was Dixie Williams.
1	1.59%	My advisor was really helpful.
1	1.59%	My advisor was very helpful in helping me pick classes to take for my major requirements
1	1.59%	My advisor, (Dr.?) Judith Meyer, has been more than helpful and flexible in trying to set up couple appointments despite her busy summer schedule.
1	1.59%	My advisor, Dr. Kelly Wood was awesome & she still is amazing! She took her time to schedule Skype appointments with me in order to advise me on different aspects from admission requirements to reviewing my unofficial transcripts prior to applying, to showing me how to complete the orientation & register for my classes once admitted, & more!
1	1.59%	n/a
2	3.17%	N/A
1	1.59%	None
1	1.59%	Not necessarily positive experiences, but definitely not negative experiences!
1	1.59%	Recy Moore deserves a big, fat raise! She is positively positive, encouraging and patient! am also deeply grateful to Mr. Talley for granting me the Return to Learn Scholarship. All the staff I have encountered so far have been friendly and helpful. I have utilized the RA i my dorm, resnet services, the post office, dining halls, bear line, book store, and many others. I have yet to meet a grouch. Thank you for working to make MSU the welcoming place it is.
1	1.59%	So far my entire experience with MSU has been positive. Every department I have been that been very helpful and pointed me in the right direction.
1	1.59%	The academic advice from Dr. Kathlyn Hope was very helpful.
1	1.59%	The communication and Science Disorders building has many great people in it such as: Marcia Radcliff and Stephanie Upton. They are both very considerate and caring.
1	1.59%	The Psychology advisor helped me out a lot for setting my classes.
1	1.59%	The speed of being accepted as a student!
1	1.59%	The staff that I talked to were very friendly for the most part and I appreciate that.
1	1.59%	The transfer process went smoothly
1	1.59%	The whole process has been positive. I found that each office I have dealt with has been helpful and speedy.
1	1.59%	The workers are very helpful in admissions.
1	1.59%	They allowed me to sign up for classes later without any problems and have thoroughly explained any questions I have had.
1	1.59%	Very helpful and encouraging advisors.
1	1.59%	When I needed help I could call and they gave me step by step info on how to get things done.
1	1.59%	Yes, I was able to meet a lot of students and the faculty was very helpful.

Q54. Ple	ase ex	plain if you ha	ad any frus	trating or disapp	pointing experiences with Missouri State:
Co	unt	Percent			
	63	100.00%			
		Count	Percent		
		1	1.59%		, i wish i could say the same about my advisory experience.still dont have a graduation schedule or transfer equivalency,or any idea what classes are required for my degree.
		1	1.59%		A class I enrolled in was changed from lecture to and I-course. I was not made aware of that prior to the class. I probably would have taken a different course. Rec,y however, walked me through the process and I now feel confident I can succeed. She really needs a big, fat raise!
		1	1.59%		A few of my teachers that I have are not very interested in the subjects they are teaching.

		Also, the parking lots are not monitored very well.
1	1.59%	Again the only frustrating or disappointment I have had was the cohort for my education program.
1	1.59%	At first I was trying to find ways to make friends but that was before I became aware of all the student events.
1	1.59%	Blackboard is being difficult with me, but I haven't contacted them for help yet.
1	1.59%	Everyone is in a sorority of frat so it's harder to make friends
1	1.59%	Finacial aid would have to be my only frusteation. The tax information should have been shared between campuses.
1	1.59%	Financial Aid has taken longer to process my FASFA than expected and I have been told it will be at least another 6 weeks before it is processed.
1	1.59%	Financial aid office. I do not understand half the things they are telling me.
1	1.59%	I am using the ITV pathway program, and would have liked to have someone in the room for the first time to make sure everything was running smoothy, because I did not know what to do. I would also like a computer to acess because the teacher could email me the quiz and syllabus right then
1	1.59%	I can't think of any.
1	1.59%	I did not have any frustrating or disappointing experiences
1	1.59%	I didn't receive any financial aid or scholarships when I could have used them, but that's really it. No complaints elsewhere.
1	1.59%	I feel like the bear line routes could have been explained a little better. One of the drivers told me that I needed to go to a different bus and I later discovered that that was the line I needed to go to. The timing between classes is a little frustrating also. It is hard to make it from Brick City to a different class that is on campus when they are scheduled so close together. It makes it harder to get into classes that you need to take that are only offered at certain times.
1	1.59%	I hadn't planned on attending Missouri State so that very well could be why I wasn't informed of the general ed. courses I still need to take here.
1	1.59%	I showed 45 min early for class to get some supplies but ended up trying to find a parking space for 35 min and ended up paying at a metered parking even though I have a park pass.
1	1.59%	I thought I was coming in as a Sophomore, but online it still shows me as a Freshman.
1	1.59%	I was disappointed with the amount of time it took for a book I ordered to get to me.
1	1.59%	I was sent information in the mail about attending a SOAR session so I signed up and paid for one only to be told I did not have to attend because of the amount of credit hours I had transferred.
1	1.59%	I wish all of my hours would have transferred.
1	1.59%	I would have liked to have had my first meeting with an advisor be someone from my actual major and not just someone from the biology department. While she was very friendly and helpful I have had a few issues crop up, mostly with which classes I need for my major that probably could have been avoided by someone that understood the major better.
1	1.59%	it is a lot harder to make friends than if i had come here as a freshman.
1	1.59%	It is just hard to feel connected when not on the Springfield campus
1	1.59%	It was a rather long and complicated process to transfer. It was a pain.
1	1.59%	It's been difficult to meet people.
1	1.59%	my adviser is retiring and this is my first semeser
1	1.59%	my advisor didn't help me
1	1.59%	My financial aid has been held up at every turn which has been really frustrating. Especially since I'm taking classes off campus I can't go in and see the financial aid office in person. However, the financial aid office has been very friendly in helping me get everything worked out. It's just been frustrating all the steps and processes that I didn't know about to begin with.
1	1.59%	My music class from my old school didn't count as a credit here.
2	3.17%	n/a
3	4.76%	N/A

	1	1.59%	na/
	6	9.52%	None
	1	1.59%	None that I can remember.
	2	3.17%	None.
	1	1.59%	Not having available classes. Caused me to change my major to the easiest one for me to complete.
	1	1.59%	Not living on campus has been a little difficult because I haven't met as many people as I probably would have in the dorms.
	1	1.59%	nothing so far, except I'm still trying to implement online access in my dorm room. And I would have liked more "connection" with my hall residents. Most other halls did things together.
	1	1.59%	One of my credits didn't transfer, because they don't provide the equivalent of that class here.
	1	1.59%	Parking after paying 76.00 a semester to park and driving 80 miles one way the last thing I need is thirty minutes to find a parking space. Also the air conditioning in siceluff are not working well.
	1	1.59%	Parking is a bitch. Would have liked tips on how early to arrive to get a spot. Wish someone had advised me to do afternoon classes. Parking doesnt seem so hard after lunch. Drove around for 20 min looking for parking tday. 4 lots full including big garage. Missed first class. Was late for second class even tho i gave myself 30 min to look for parking. Had to make loops till space opened up. Was 10 min late for class. Guess im gonna have to get there bfore school opens n get a spot even tho my classes dont start till 930 r 940. Super sucks.
	1	1.59%	Registering for classes was a little difficult.
	1	1.59%	Some credits didn't transfer.
	1	1.59%	still trying to understand the process for my credits to transfer
	1	1.59%	The Financial aid office and I have had many misunderstandings and I think there should be a better process
	1	1.59%	The meal plans are extremely overpriced.
	1	1.59%	There was none frustrating experiences.
	1	1.59%	TRANSFERmation
	1	1.59%	Waiting to get my reserved books took a long time.
	1	1.59%	When adding a minor the staff member that helped me was discouraging when I told that person about wanting to add a minor. I believe staff should not discourage students who want more from their experience at a University.
	1	1.59%	When I found out all my credits didnt transfer.
	1	1.59%	when I found out my math credits wouldn't transfer from anywhere
	1	1.59%	While searching for my CSD 201 class
63	Respondents		

Q55. Do you have any suggestions for how we could have served you better? In responding, please consider whether you received services or information from other colleges that you would have liked to receive from Missouri State but did not.

Cou	nt Perce	ent	
1	10 7.14	% Yes (please e	xplain)
	Count	Percent	
	1		omputer, someone their for first time using ITV, A better scheduling system, and possibly no the Pathway program from your own computer at home, more online classes to take.
	1		more helpful about transfer credits other than saying,"Ohhh only abot half of these will sfer."Well which half you dumb a**!
	1	10.00% Bet	ter explanation of online classes.
	1		not discourage students who are trying to plan their futures or please refrain from ring negative thoughts.
	1	10.00% Hav	e a day got people who live off campus to get together to meet each other
	1	10.00% If w	e have anything left undone in the transfer process or enrollment process like accepting

				loans or getting classes ready, let us know by maybe a phone call or something other than JUST student email. Other than that Missouri state has done an excellent job and I am very happy with my experience here so far.
	1	10.00%		More parking for commuters. Im not the only one who could not find parking today.
	1	10.00%		Share information between West Plains and Springfield.
	1	10.00%		Something I think that the professors could utilize a little more is the concept that each student does not learn in the same manner. At Jefferson Community College a lot of professors had each student take an online quiz to determine their learning style. This was so the students were aware of how they learned best and so the professors could maximize the information students learned.
	1	10.00%		To help initiate the sense of belonging to MSU, I think MSU's sorm life programs should do a better job getting students involved with each other. I'm used to this whole "Ah! We're knew and shy!" thing so it doesn't bother me and I know it's just a phase. But I live in a dorm with 3 other freshmen on a floor with at least 50 other freshmen in a building with at least 400 students. Why is it that nearly all of these people are struggling to socialize or interact with people they're going to live with for the next 4 years? Our Residence Life program got everyone to go to Bear Bash and I think we had an icecream social, but aside from those two experiences I still see a bunch of shy freshmen. Maybe more socializing activities from Residence Life would be helpful.
130	92.86%		No No	
140	Respondents			

Q56. In which age	Q56. In which age range do you fall?					
Count	Percent					
0	0.00%		17 or under			
22	15.71%		18 - 19			
78	55.71%		20 - 21			
12	8.57%		22 - 24			
12	8.57%		25 - 29			
16	11.43%		30 or over			
140	Respondents					

Q57. With whi	Q57. With which race or ethnicity do you identify? (Check all that apply)							
Count	Respondent %	Response %						
2	1.43%	1.39%	American Indian or Alaskan Native					
1	0.71%	0.69%	Asian					
4	2.86%	2.78%	Black or African American					
3	2.14%	2.08%	Hispanic or Latino					
0	0.00%	0.00%	Native Hawaiian or Other Pacific Islander					
132	94.29%	91.67%	White or Caucasian					
2	1.43%	1.39%	Other (please specify)					
	Count Percent							
	1 50.00%							
	1 50.00%		I can identify ALL of them.					
140	Respondents							
144	Responses							

Q58. With which gender do you identify?						
Count	Percent					
51	36.43%	Male				
89	63.57%	Female				
140	Respondents					