FA12 Transfer Survey-OTC

Description: I will upload the FA11 version's outline with changes. I would like to see a preview by 7/26/12 I would like to do a drawing.

Date Created: 7/14/2012 4:13:35 PM

Date Range: 8/20/2012 8:00:00 AM - 9/7/2012 11:59:00 PM

Total Respondents: 98

Q1. What is your m	najor? (If you are un	decided or choosing	between two or more majors, please choose "Undecided")
Count	Percent		
4	4.08%		Accounting
1	1.02%		Agriculture/Agriculture Communication
0	0.00%		Agricultural Business/Agricultural Marketing and Sales
1	1.02%		Agricultural Business/Enterprise Management
0	0.00%		Agriculture Business/Agriculture Finance and Management
0	0.00%		Agriculture Education
1	1.02%		Animal Science
1	1.02%		Anthropology
1	1.02%		Art and Design
1	1.02%		Art and Design- Education
0	0.00%		Art History
0	0.00%		Art/Ceramics
0	0.00%		Art/Computer Animation
0	0.00%		Art/Digital Arts
0	0.00%		Art/Drawing
0	0.00%		Art/Metals- Jewelry
1	1.02%		Art/Painting
1	1.02%		Art/Photography
0	0.00%		Art/Printmaking
0	0.00%		Art/Sculpture
2	2.04%		Athletic Training
0	0.00%		Biology - Education/Categorical Science
2	2.04%		Biology - Education/Unified Science
0	0.00%		Biology/Ecology, Evolution and Systematics
0	0.00%		Biology/Microbiology & Biotechnology
0	0.00%		Biology/Organismal Biology
0	0.00%		Biology/Wildlife Biology
2	2.04%		Biology
4	4.08%		Business Education
2	2.04%		Cell and Molecular Biology
0	0.00%		Chemistry- Education/Categorical Science
0	0.00%		Chemistry- Education/Unified Science
1	1.02%		Chemistry/Biochemistry
0	0.00%		Chemistry/Industrial
1	1.02%		Chemistry
1	1.02%		Child and Family Development
0	0.00%		Civil Engineering
0	0.00%		Clinical Laboratory Sciences-Medical Technology
0	0.00%		Clothing, Textiles and Merchandising/Fashion Design and Product Development
1	1.02%		Clothing, Textiles and Merchandising/Fashion Merchandising and Management
0	0.00%		Communication Sciences and Disorders/Audiology
1	1.02%		Communication Sciences and Disorders/Education of the Deaf

eı	ated by TailPDF.NET Evaluation	<u> </u>	
	0 0.00%		Communication/Comm Studies- BA
	0 0.00%		Communication/Ethical Leadership
	0 0.00%		Communication/Health Comm
	0 0.00%		Communication/Intercultural Com and Diversity
	0 0.00%		Communication/Intercultural
	0 0.00%		Communication/Interpersonal
	0 0.00%		Communication/Organizational
	0 0.00%		Communication/Rhetoric
	1 1.02%		Communication Science and Disorders/Speech Language Path
	1 1.02%		Computer Information Systems
	3 3.06%		Computer Science
	0 0.00%		Construction Management
	3 3.06%		Criminology
	0 0.00%		Design/Graphic Design and Illustration
	0 0.00%		Design/Graphic Design
	0 0.00%		Design/Illustration
	1 1.02%		Dietetics
	3 3.06%		Early Childhood Education
	0 0.00%		Earth Science Education/Unified Science
	0 0.00%		Economics
	0 0.00%		Electrical Engineering
	1 1.02%		Electronic Arts/Audio Studies
	0 0.00%		Electronic Arts/Comp Animation Studies
	0 0.00%		Electronic Arts/Multimedia
	0 0.00%		Electronic Arts/Video Studies
	6 6.12%		Elementary Education
	0 0.00%		Emerging Technologies Management
	0 0.00%		English/Creative Writing
	0 0.00%		English/Literature
	0 0.00%		English- Education
	1 1.02%		Entertainment Management
	0 0.00%		Entrepreneurship
	0 0.00%		Environmental Plant Science/Crop Science
	0 0.00%		Environmental Plant Science/Horticulture
	3 3.06%		Exercise and Movement Science/Health Studies
	0 0.00%		Facility Management
	0 0.00%		Family and Consumer Sciences - Education
	1 1.02%		Finance
	0 0.00%		Finance/Financial Planning
	1 1.02%		Finance/Real Estate
	0 0.00%		French
	0 0.00%		French- Education
	3 3.06%		General Business
	0 0.00%		Geography/Environmental-Natural Resources

erated by TaliPDF.NET Evaluation	
1 1.02%	Geography/Geotourism
0 0.00%	Geography/Travel Geography
0 0.00%	Geography
0 0.00%	Geology
0 0.00%	Geospatial Sciences
0 0.00%	German
0 0.00%	German- Education
0 0.00%	Gerontology
0 0.00%	Global Studies
3 3.06%	History
1 1.02%	History - Education
0 0.00%	Hospitality and Restaurant Administration/Club Management
1 1.02%	Hospitality and Restaurant Administration/Food and Beverage
0 0.00%	Hospitality and Restaurant Administration/General Options
0 0.00%	Hospitality and Restaurant Administration/Lodging
0 0.00%	Hospitality and Restaurant Administration/Senior Living Management
0 0.00%	Information Technology Service Management
1 1.02%	Interior Design
0 0.00%	Journalism/Broadcast Journalism
0 0.00%	Journalism/Print Journalism
2 2.04%	Logistics and Supply Chain Management
2 2.04%	Management/Administrative Management
0 0.00%	Management/Human Resources Management
0 0.00%	Management/International Business Administration
0 0.00%	Management/Operations Management
0 0.00%	Marketing/Advertising and Promotion
0 0.00%	Marketing/Marketing Management
0 0.00%	Marketing/Marketing Research
0 0.00%	Marketing/Sales/Sales Management
0 0.00%	Mass Media/Digital Film Production
0 0.00%	Mass Media/Film Studies
0 0.00%	Mass Media/Media Operations
0 0.00%	Mass Media/Media Production
0 0.00%	Mass Media/Media Studies
0 0.00%	Mathematics/Actuarial Mathematics
0 0.00%	Mathematics/Applied Mathematics
0 0.00%	Mathematics/Statistics
0 0.00%	Mathematics
1 1.02%	Mathematics- Education
1 1.02%	Middle School Education
0 0.00%	Music/Composition
0 0.00%	Music/Instrumental Performance
0 0.00%	Music/Instrumental
0 0.00%	Music/Jazz Performance

CI	ated by TallPDF.NET	Lvaluation	
	0	0.00%	Music/Keyboard Performance
	1	1.02%	Music/Vocal Choral
	0	0.00%	Music/Vocal Performance
	0	0.00%	Musical Theatre
	1	1.02%	Music
	0	0.00%	Natural Resources
	2	2.04%	Nursing
	0	0.00%	Philosophy
	1	1.02%	Physical Education
	0	0.00%	Physics- Education
	1	1.02%	Physics
	0	0.00%	Planning/Community Regional Planning
	0	0.00%	Planning/Tourism Planning and Development
	1	1.02%	Political Science
	0	0.00%	Pre-Chiropractic Pre-Chiropractic
	0	0.00%	Pre-Dental Hygiene
	0	0.00%	Pre-Dentistry
	0	0.00%	Pre-Engineering
	0	0.00%	Pre-Health Profession
	0	0.00%	Pre-Law
	0	0.00%	Pre-Medicine
	1	1.02%	Pre-Occupational Therapy
	0	0.00%	Pre-Optometry
	1	1.02%	Pre-Pharmacy
	1	1.02%	Pre-Physical Therapy
	0	0.00%	Pre-Physician Assistant
	0	0.00%	Pre-Veterinary Medicine
	0	0.00%	Professional Writing
	4	4.08%	Psychology
	0	0.00%	Public Administration
	0	0.00%	Public Relations
	0	0.00%	Radiography/Education
	1	1.02%	Radiography/Management
	0	0.00%	Radiography/Science
	0	0.00%	Recreation, Sport and Park Administration
	0	0.00%	Religious Studies
	0	0.00%	Respiratory Therapy/Education
	0	0.00%	Respiratory Therapy/Management
	1	1.02%	Respiratory Therapy/Science
	0	0.00%	Risk Management and Insurance
	3	3.06%	Social Work
	1	1.02%	Sociology
	0	0.00%	Socio-Political Communication
	0	0.00%	Spanish
	Ü	0.0076	орини.

0         0.00%         Spanish- Education           2         2.04%         Special Education/Cross Categorical           0         0.00%         Speech and Theatre Education/Communication           0         0.00%         Technology Education           0         0.00%         Technology Management           0         0.00%         Theatre Studies           0         0.00%         Theatre/Acting           0         0.00%         Theatre/Dance           0         0.00%         Theatre/Design/Technology/Stage Mgt           0         0.00%         Wildlife Conservation and Management           6         6.12%         Undecided           98         Respondents			
0         0.00%         Speech and Theatre Education/Communication           0         0.00%         Speech and Theatre Education/Theatre           0         0.00%         Technology Education           0         0.00%         Technology Management           0         0.00%         Theatre Studies           0         0.00%         Theatre/Acting           0         0.00%         Theatre/Dance           0         0.00%         Theatre/Design/Technology/Stage Mgt           0         0.00%         Wildlife Conservation and Management           6         6.12%         Undecided	0	0.00%	Spanish- Education
0         0.00%         Speech and Theatre Education/Theatre           0         0.00%         Technology Education           0         0.00%         Technology Management           0         0.00%         Theatre Studies           0         0.00%         Theatre/Acting           0         0.00%         Theatre/Dance           0         0.00%         Theatre/Design/Technology/Stage Mgt           0         0.00%         Wildlife Conservation and Management           6         6.12%         Undecided	2	2.04%	Special Education/Cross Categorical
0         0.00%         Technology Education           0         0.00%         Technology Management           0         0.00%         Theatre Studies           0         0.00%         Theatre/Acting           0         0.00%         Theatre/Dance           0         0.00%         Theatre/Design/Technology/Stage Mgt           0         0.00%         Wildlife Conservation and Management           6         6.12%         Undecided	0	0.00%	Speech and Theatre Education/Communication
0         0.00%         Technology Management           0         0.00%         Theatre Studies           0         0.00%         Theatre/Acting           0         0.00%         Theatre/Dance           0         0.00%         Theatre/Design/Technology/Stage Mgt           0         0.00%         Wildlife Conservation and Management           6         6.12%         Undecided	0	0.00%	Speech and Theatre Education/Theatre
0         0.00%         Theatre Studies           0         0.00%         Theatre/Acting           0         0.00%         Theatre/Dance           0         0.00%         Theatre/Design/Technology/Stage Mgt           0         0.00%         Wildlife Conservation and Management           6         6.12%         Undecided	0	0.00%	Technology Education
0         0.00%         Theatre/Acting           0         0.00%         Theatre/Dance           0         0.00%         Theatre/Design/Technology/Stage Mgt           0         0.00%         Wildlife Conservation and Management           6         6.12%         Undecided	0	0.00%	Technology Management
0 0.00% Theatre/Dance 0 0.00% Theatre/Design/Technology/Stage Mgt 0 0.00% Wildlife Conservation and Management 6 6.12% Undecided	0	0.00%	Theatre Studies
0 0.00% Theatre/Design/Technology/Stage Mgt 0 0.00% Wildlife Conservation and Management 6 6.12% Undecided	0	0.00%	Theatre/Acting
0 0.00% Wildlife Conservation and Management 6 6.12% Undecided	0	0.00%	Theatre/Dance
6 6.12% Undecided	0	0.00%	Theatre/Design/Technology/Stage Mgt
	0	0.00%	Wildlife Conservation and Management
98 Respondents	6	6.12%	Undecided
	98	Respondents	

Q2. Which of the fo	Q2. Which of the following best describes your decision to attend Missouri State?					
Count	Percent					
62	63.27%		I knew when I started at OTC that I would transfer to MSU.			
28	28.57%		I decided to transfer while a student at OTC.			
8	8.16%		I didn't decide to transfer until after I graduated.			
98	Respondents					

Q3. Did you consid	Q3. Did you consider attending colleges other than Missouri State?								
Count	Percent								
57	58.16%		Yes						
41	41.84%		No						
98	Respondents								

Count	Percent		
48	100.00%		
	Count	Percent	
	1	2.08%	Cal State Sanbernadino
	1	2.08%	College of the Ozarks
	1	2.08%	Cox health
	2	4.17%	drury
	9	18.75%	Drury
	1	2.08%	Drury and Mizzou
	1	2.08%	Drury, Mizzou
	1	2.08%	Dury
	1	2.08%	Dury, sbu
	1	2.08%	Evangel
	1	2.08%	Evangel University
	1	2.08%	Everett college
	1	2.08%	Fashion Institute of Designa and Merchandising (LA)
	1	2.08%	Full Sail

u by		aldation	
	1	2.08%	Kansas State
	3	6.25%	Mizzou
	1	2.08%	MSU and Drury
	1	2.08%	North Carolina State University
	1	2.08%	Northwest
	1	2.08%	Oklahlom University
	1	2.08%	Saint Louis University
	1	2.08%	SBU, MSSU
	1	2.08%	SEMO, Drury
	1	2.08%	UC Berkeley
	1	2.08%	UCMO
	2	4.17%	UMKC
	1	2.08%	Union U
	1	2.08%	University of Central Florida
	1	2.08%	University of Central Missouri
	1	2.08%	University of Kansas
	1	2.08%	University of Missouri
	1	2.08%	University of Missouri, UMKC, Drury University
	1	2.08%	University of oregon, university of Hawaii, university of Montana, university of Minnesota, Dartmouth.
	1	2.08%	University of Utah
	1	2.08%	University of Washington, University of Missouri, University of Wisconsin, Columbia College
	1	2.08%	utexas- austin
	48 Respondents		

Q5. Please rate ho	Q5. Please rate how important the following issues were in choosing which four-year college to attend: - Location					
Count	Percent					
49	52.13%	Extremely important				
23	24.47%	Very important				
16	17.02%	Moderately important				
6	6.38%	Slightly important				
0	0.00%	Not at all important				
94	Respondents					

Q6. Please rate ho	Q6. Please rate how important the following issues were in choosing which four-year college to attend: - Cost					
Count	Percent					
52	55.32%		Extremely important			
20	21.28%		Very important			
14	14.89%		Moderately important			
6	6.38%		Slightly important			
2	2.13%		Not at all important			
94	Respondents					

Q7. Please rate ho	Q7. Please rate how important the following issues were in choosing which four-year college to attend: - Academic quality					
Count	Percent					
44	46.81%		Extremely important			
40	42.55%		Very important			
9	9.57%		Moderately important			
1	1.06%		Slightly important			
0	0.00%		Not at all important			
94	Respondents					

Q8. Please rate ho	Q8. Please rate how important the following issues were in choosing which four-year college to attend: - Scholarships					
Count	Percent					
21	22.34%	Extremely important				
20	21.28%	Very important				
21	22.34%	Moderately important				
19	20.21%	Slightly important				
13	13.83%	Not at all important				
94	Respondents					

Q9. How did Misso	ouri State University	compare to the instit	tution you considered in the following areas? - Location
Count	Percent		
33	62.26%		Better
16	30.19%		The same
4	7.55%		Worse
53	Respondents		

Q10. How did Miss	Q10. How did Missouri State University compare to the institution you considered in the following areas? - Cost					
Count	Percent					
41	77.36%		Better			
8	15.09%		The same			
4	7.55%		Worse			
53	Respondents					

Q11. How did Miss	souri State University	compare to the inst	titution you considered in the following areas? - Academic quality
Count	Percent		
12	22.64%		Better
38	71.70%		The same
3	5.66%		Worse
53	Respondents		

Q12. How did Miss	souri State University	compare to the ins	titution you considered in the following areas? - Scholarships
Count	Percent		
8	15.09%		Better
39	73.58%		The same
6	11.32%		Worse
53	Respondents		

-							
Q13. Which of the	Q13. Which of the following did you utilize? (Check all that apply)						
Count	Respondent %	Response %					
51	54.26%	25.37%		MSU's Transfer Degree Guides			
39	41.49%	19.40%		Missouri State Transfer Help Desk located at Ozarks Technical Community College			
82	87.23%	40.80%		Missouri State website			
24	25.53%	11.94%		Missouri State's specific website for OTC students (www.missouristate.edu/OTC)			
5	5.32%	2.49%		None of the above			
94	Respondents						
201	Responses						

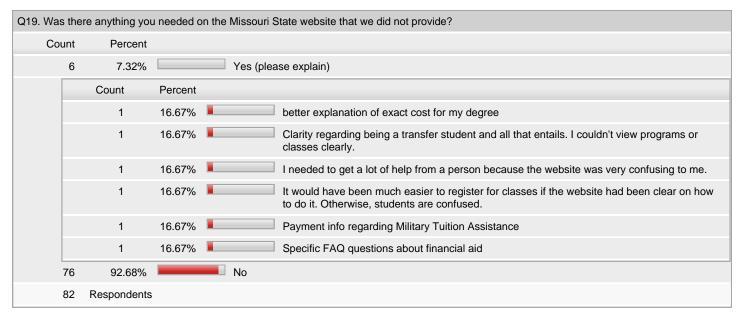
Q14. How helpful v	Q14. How helpful were the following? - MSU's Transfer Degree Guides						
Count	Percent						
26	50.98%		Extremely helpful				
16	31.37%		Very helpful				
8	15.69%		Moderately helpful				
1	1.96%		Slightly helpful				
0	0.00%		Not at all helpful				
51	Respondents						

Q15. How helpful v	Q15. How helpful were the following? - Missouri State Transfer Help Desk				
Count	Percent				
21	53.85%		Extremely helpful		
13	33.33%		Very helpful		
4	10.26%		Moderately helpful		
1	2.56%		Slightly helpful		
0	0.00%		Not at all helpful		
39	Respondents				

Q16. How helpful v	Q16. How helpful were the following? - Missouri State website						
Count	Percent						
23	28.05%		Extremely helpful				
36	43.90%		Very helpful				
20	24.39%		Moderately helpful				
1	1.22%		Slightly helpful				
2	2.44%		Not at all helpful				
82	Respondents						

Q17. How helpful v	were the following? -	Missouri State's spe	ecific website for OTC students (www.missouristate.edu/OTC)
Count	Percent		
8	33.33%		Extremely helpful
9	37.50%		Very helpful
5	20.83%		Moderately helpful
2	8.33%		Slightly helpful
0	0.00%		Not at all helpful
24	Respondents		

	. Di iive i evaluation			
Q18. What did	d you utilize the Missouri S	state website for	in the transfer p	rocess? (Check all that apply)
Count	Respondent %	Response %		
77	93.90%	16.04%		Admission/application information
69	84.15%	14.37%		Class scheduling/registration
42	51.22%	8.75%		Contact/directory information
56	68.29%	11.67%		Cost information
56	68.29%	11.67%		Financial Aid information
7	8.54%	1.46%		Housing information/contract
47	57.32%	9.79%		Information about academic programs
61	74.39%	12.71%		Transfer equivalency information (how my classes will transfer)
65	79.27%	13.54%		Transfer "To-Do" checklist
0	0.00%	0.00%		Other (please specify)
	Count Percent			
82	Respondents			
480	Responses			



Q20. Did you ask y	Q20. Did you ask your advisor at OTC how courses would transfer to Missouri State?				
Count	Percent				
48	51.06%		Yes		
46	48.94%		No		
94	Respondents				

Q21. How helpful v	vas your OTC advisor in doing the	following? - Providing information needed to assist you in transferring to Missouri State
Count	Percent	
11	22.92%	Extremely helpful
16	33.33%	Very helpful
8	16.67%	Moderately helpful
7	14.58%	Slightly helpful
6	12.50%	Not at all helpful
48	Respondents	

Q22. How helpful v	was your OTC advisor in	doing the following?	Selecting prerequisites for Missouri State that could be completed at OTC
Count	Percent		
13	27.08%	Ext	emely helpful
14	29.17%	Ver	y helpful
6	12.50%	Mod	derately helpful
9	18.75%	Slig	htly helpful
6	12.50%	Not	at all helpful
48	Respondents		

Q23. Within how m	Q23. Within how many months before attending Missouri State did you make your first contact with us to begin the transfer process?					
Count	Percent					
34	36.17%		1 - 3 months			
32	34.04%		4 - 6 months			
21	22.34%		6 - 12 months			
7	7.45%		More than 12 months			
94	Respondents					

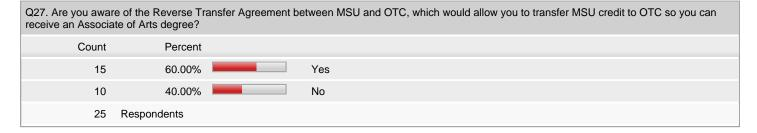
Q24. Did you comp	Q24. Did you complete an Associate degree before transferring to Missouri State?							
Count	Percent							
57	60.64%		Yes					
37	39.36%		No					
94	Respondents							


Q25. We would be interested in knowing the reason(s) you chose not to complete an Associate degree. If you are willing, please provide an	
explanation:	

Count	Percent		
30	100.00%		
	Count	Percent	
	1	3.33%	Change of major
	1	3.33%	Could not get financial aid through OTC
	1	3.33%	I almost completed the Associate Degree except for a class I would have to take over to meet the credit requirements. I found out through an advisor at MSU that the Associate degree wasn't needed for what I was going to be majoring in so I decided not to take the last class and get an Associate degree.
	1	3.33%	I am currently going to both colleges.
	1	3.33%	I am finishing up some general classes and I began at MSU before I was finished at OTC.
	1	3.33%	I am in the process of completing my Associate degree. I transfered while in the process.
	1	3.33%	I completed my general education courses, thus fulfilling the 42-hour transfer block. All I left to do at OTC was electives. MSU offers more variety in classes so I wanted to get started on my degree as well as have more selection for my elective hours.
	1	3.33%	I didn't have much guidelines or help in choosing my route if classes. I am doing a reverse transfer after the semester per my advisor
	1	3.33%	I experienced numerous problems (as do many students) with OTC. A lack of communication between the school and students lead to many long, dragged-out problems that led to my transferring to MSU. I have gotten help when asked and even when I havent asked from MSU which shows me that I made the right choice transferring to MSU.
	1	3.33%	I got the 43credit transfer degree. I didn't want to stay at OTC any longer. I didn't want to stay because I felt like I wasn't being pushed to my full abilities.
	1	3.33%	I might as well get a bachelors or masters.
	1	3.33%	I need to credit hours to complete the degree and it was easier to get those two credit hours at Missouri State.

1	3.33%	I needed to transfer so I could start my four year degree and not have to attend school more than four years.
1	3.33%	i still want to get a Associate degree if possible
1	3.33%	I struggled with School back in California so when I came to Missouri and attended OTC classes felt much easier, I had spent 4 years at 2 year institutions and had completed 82 credit hours and despite the fact I did not have my Associate degree I felt I really needed to move on.
1	3.33%	I think MSU will provide higher quality education. In addition I have many friends attending this semester.
1	3.33%	I took a summer class at OTC. I'm also in the military so I haven't had time to complete a degree.
1	3.33%	I was fed up with OTC and wanted a change. I also knew what I wanted as a major and was eager to get started
1	3.33%	I was having difficulty completing the Math required to get an Associate. As well as Otc was just a place holder until i figured out what I wanted to do for a living.
1	3.33%	I was in the Army, and unable to take lab sciences due to schedule conflicts. Had I been able to do so, I likely would have completed and Associates degree instead of just transferring general education credit hours.
1	3.33%	I was one class short and couldn't come up with money to retake it.
1	3.33%	i was tired of O.T.C. I will be finishing it though
1	3.33%	I was tired of their incompetence
1	3.33%	Needed a different atmosphere to learn.
1	3.33%	Non traditional student have 93 hours
1	3.33%	OTC didn't explain everything to me.
1	3.33%	OTC wasn't very helpful!
1	3.33%	Transferred prior to finishing
1	3.33%	Wanted to get to a university quicker. Wasn't happen with community college.
1	3.33%	Wanted to transfer to get major started sooner!

Q26. How many cr	Q26. How many credit hours did you transfer to Missouri State?						
Count	Percent						
4	10.81%	Less than 24 credit hours					
8	21.62%	24 - 40 credit hours					
7	18.92%	41 - 50 credit hours					
7	18.92%	51 - 60 credit hours					
11	29.73%	60 credit hours or more					
37	Respondents						

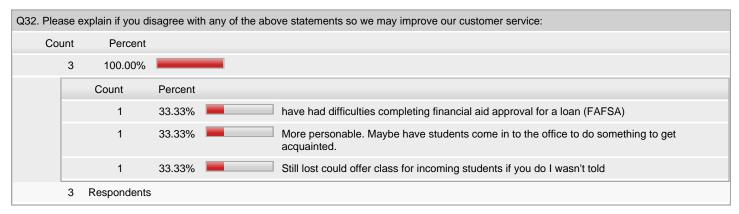




Count	Percent		
15	100.00%		
	Count	Percent	
	1	6.67%	Because I have a AAS in Accounting that didn't transfer well and when I changed majors they didn't inform me about that little fact. I later went back and did my AA Transfer which did transfer as I excepted.
	1	6.67%	credits from OTC did not transfer
	1	6.67%	I completed 64 credits at OTC and when I got to MSU I only had 50 something that transferred. I was listed as a sophmore instead of a junior, that might be because the de I am wanting will take 5 years total.
	1	6.67%	I didn't think I would need anymore gen ed
	1	6.67%	I dont know why my Anatomy class did not transfer as a science elective. And 3 of my design electives didnt count either but I am okay with that.
	1	6.67%	i kind of thought that more would transfer over.
	1	6.67%	I thought more of the design classes should transfer. I didn't get credit for as many class as I expected.
	1	6.67%	It was a computer course that I took couple years ago at. Otc and it is no longer offer at OTC. So I took the class that should have replace it. But i guess the people at Otc was wrong or didn't know what they were talking about. So it wasn't really MSU fault
	1	6.67%	MSU did not accept credit tested into by OTC.
	1	6.67%	My advisor at OTC did not inform me of this.
	1	6.67%	My science classes didn't transfer the way I expected.
	1	6.67%	My science classes transferred as credits but not as science classesso I now have to 2 science classesagain
	1	6.67%	Some of my classes from STLCC would transfer to MSU fine but not OTC. I ended up having to take public speaking again over the summer before transferring to MSU.
	1	6.67%	The class I took transfer to just undergate eletives
	1	6.67%	They all didn't transfer the way OTC said they would

Q30. Which class of	Q30. Which class option most appeals to you?						
Count	Percent						
66	70.97%	Primarily courses offered during the day					
10	10.75%	Primarily courses offered in the evening					
6	6.45%	Primarily courses offered online					
10	10.75%	Combination of courses offered in the evening and online					
1	1.08%	None of these options appeal to me.					
93	Respondents						

_						
Q31. Please indicate your level of agreement with the following statements: I feel I received appropriate customer service from the Office of Admissions.						
Count	Percent					
55	59.14%		Strongly agree			
29	31.18%		Moderately agree			
6	6.45%		Neither agree nor disagree			
3	3.23%		Moderately disagree			
0	0.00%		Strongly disagree			
93	Respondents					



Q33. Did you receive a scholarship from Missouri State?					
Count	Percent				
14	15.05%	Yes			
79	84.95%	No			
93	Respondents				

Q34. What is the li	Q34. What is the likelihood you would have attended Missouri State without the scholarship?				
Count	Percent				
8	57.14%		Very likely		
3	21.43%		Moderately likely		
0	0.00%		Neither likely nor unlikely		
0	0.00%		Moderately unlikely		
3	21.43%		Very unlikely		
14	Respondents				

Q35. Did you apply for financial aid (i.e., loans, grants, work study)? (To apply for aid, you must have completed the Free Application for Federal Student Aid (FAFSA).)				
Count	Percent			
81	87.10%		Yes	
12	12.90%		No	
93	Respondents			

Q36. How satisfied	Q36. How satisfied were you with the service you received from the Missouri State Financial Aid Office?				
Count	Percent				
31	38.27%		Very satisfied		
23	28.40%		Moderately satisfied		
20	24.69%		Neither satisfied nor dissatisfied		
4	4.94%		Moderately dissatisfied		
3	3.70%		Very dissatisfied		
81	Respondents				

Q37. Are you living	Q37. Are you living in a residence hall on campus?				
Count	Percent				
5	5.38%		Yes		
88	94.62%		No		
93	Respondents				

Q38. How satisfied were you with the service you received from the Missouri State Residence Life and Services (Housing) in setting up your on-campus living arrangements?				
Count	Percent			
3	60.00%	Very satisfied		
2	40.00%	Moderately satisfied		
0	0.00%	Neither satisfied nor dissatisfied		
0	0.00%	Moderately dissatisfied		
0	0.00%	Very dissatisfied		
5	Respondents			

Q39. Please indicate your level of agreement with the following statement: I found the online transfer orientation to be helpful.				
Count	Percent			
17	18.28%	Strongly agree		
42	45.16%	Moderately agree		
26	27.96%	Neither agree nor disagree		
7	7.53%	Moderately disagree		
1	1.08%	Strongly disagree		
93	Respondents			

Q40. What v	would have impro	oved the online orientation experience?
Count	Percent	
6	100.00%	
	Count	Percent
	1	16.67% I felt like I already knew quite a bit of that information already
	1	16.67% Just didn't prepare me.
	1	16.67% Just was boring.
	1	16.67% Liked the checklist better than watching the video
	1	16.67% Nothing. I would not make transfer students use it though because I did not find it helpful.
	1	16.67% Talk about other information that people have not read lots of times
6	Respondents	

Q41. Would you ha	Q41. Would you have been interested in attending an on-campus orientation before classes started?				
Count	Percent				
17	51.52%		Yes		
16	48.48%		No		
33	Respondents				

Count	Responder	nt %	Response %	
60	64.5	52%	30.00%	Received the "Checklist for Admitted Transfer Students" that arrived in the mail
48	51.6	61%	24.00%	Read the instructions on the Missouri State website
36	38.7	71%	18.00%	Called my Missouri State academic department and talked with my advis
18	19.3	35%	9.00%	Called Missouri State Office of Admissions
24	25.8	81%	12.00%	Viewing the Online Transfer Orientation
14	15.0	05%	7.00%	Other (please specify)
	Count	Percent		
	1	7.14%		Drove to MSU and asked
	1	7.14%		Former students helped me
	1	7.14%		friend helped me
	1	7.14%		Had help from former students
	1	7.14%		Had my sister help me
	1	7.14%		i just transfered this year and i called and questions.
	1	7.14%		I thought the enrollment process was intuitive.
	1	7.14%		Meet with a COBA School Advisor
	1	7.14%		Met with an advisor
	1	7.14%		My sister helped me
	1	7.14%		Talked to an adivsor that was not mine, but was available. There were complications with getting in touch with the Music Department.
	1	7.14%		The MSU transfer desk at OTC.
	1	7.14%		transfer advisor in person meeting
	1	7.14%		walked and asked
93	Respondents			

Count	Respo	ndent %	Response %	
62		66.67%	58.49%	Department of your major
7		7.53%	6.60%	Academic Advisement Center-University Hall 109
8		8.60%	7.55%	Education Advisement Center-Hill Hall 202
15		16.13%	14.15%	Business Advisement Center-Glass Hall 106
2		2.15%	1.89%	Adult Student Services-Carrington Hall 314
6		6.45%	5.66%	OTC Transfer Help Desk
2		2.15%	1.89%	Other (please specify)
	Count	Percent		
	1	50.00%		jim bellis
	1	50.00%		the admission office then advisor

4	4.30%	3.77% I did not me	eet with an advisor.
93	Respondents		
106	Responses		

Q44. Please indicate your level of satisfaction with the following: - Advice you received from your MSU advisor regarding what courses to take for your first semester at Missouri State				
Count	Percent			
62	69.66%	Very satisfied		
17	19.10%	Moderately satisfied		
4	4.49%	Neither satisfied nor dissatisfied		
2	2.25%	Moderately dissatisfied		
4	4.49%	Very dissatisfied		
0	0.00%	Not applicable		
89	Respondents			

Q45. Please indica	Q45. Please indicate your level of satisfaction with the following: - Ease of scheduling appointment with your MSU advisor					
Count	Percent					
57	64.04%		Very satisfied			
21	23.60%		Moderately satisfied			
2	2.25%		Neither satisfied nor dissatisfied			
6	6.74%		Moderately dissatisfied			
3	3.37%		Very dissatisfied			
0	0.00%		Not applicable			
89	Respondents					

Q46. Please indica	ate your level of satis	sfaction with the follow	wing: - The amount of time you spent with your MSU advisor
Count	Percent		
57	64.04%		Very satisfied
23	25.84%		Moderately satisfied
4	4.49%		Neither satisfied nor dissatisfied
3	3.37%		Moderately dissatisfied
2	2.25%		Very dissatisfied
0	0.00%		Not applicable
89	Respondents		

Q47. Please indica	ite your level of satis	sfaction with the follo	wing: - Explanation of your degree requirements by your MSU advisor
Count	Percent		
56	62.92%		Very satisfied
18	20.22%		Moderately satisfied
8	8.99%		Neither satisfied nor dissatisfied
4	4.49%		Moderately dissatisfied
2	2.25%		Very dissatisfied
1	1.12%		Not applicable
89	Respondents		

Q48. Please indica	Q48. Please indicate your level of satisfaction with the following: - Your understanding of your Transfer Evaluation of Credit						
Count	Percent						
54	60.67%		Very satisfied				
18	20.22%		Moderately satisfied				
10	11.24%		Neither satisfied nor dissatisfied				
6	6.74%		Moderately dissatisfied				
1	1.12%		Very dissatisfied				
0	0.00%		Not applicable				
89	Respondents						

Q49. Did you talk v	Q49. Did you talk with your MSU academic advisor about having any of your transfer credits reevaluated?					
Count	Percent					
22	23.66%		Yes			
71	76.34%		No			
93	Respondents					

Q50. Was your MS	Q50. Was your MSU advisor knowledgeable about the online reevaluation process?					
Count	Percent					
17	77.27%		Yes			
5	22.73%		No			
22	Respondents					

Q51. Have you util	Q51. Have you utilized the online reevaluation process?					
Count	Percent					
8	36.36%		Yes			
14	63.64%		No			
22	Respondents					

Q52. How satisfied	Q52. How satisfied were you with the functionality of the online tool?					
Count	Percent					
4	50.00%		Very satisfied			
2	25.00%		Moderately satisfied			
2	25.00%		Neither satisfied nor dissatisfied			
0	0.00%		Moderately dissatisfied			
0	0.00%		Very dissatisfied			
8	Respondents					

Q53.	Please p	provide us the r	easons for your dissatisfaction so we may have the opportunity to improve the process:
	Count	Percent	
	0	0.00%	
		Count	Percent
	0	Respondents	

	254. The following services and opportunities were explored in the online transfer orientation. Which of these, if any, would you have liked to have eceived more information about? (Check all that apply)						
Count	Respondent %	Response %					
18	19.35%	11.46%	Bear CLAW (Center for Learning And Writing)				
28	30.11%	17.83%	Career Services				
18	19.35%	11.46%	Taylor Health Center				
32	34.41%	20.38%	Student Organizations				
11	11.83%	7.01%	Intramurals				
17	18.28%	10.83%	Athletic Events				
33	35.48%	21.02%	None of the above				
93	Respondents						
157	Responses						

Q55. Which of the	following are you most inte	erested using or particip	pating in as a studer	nt? (Check all that apply)
Count	Respondent %	Response %		
21	22.58%	12.14%		Bear CLAW (Center for Learning And Writing)
32	34.41%	18.50%		Career Services
24	25.81%	13.87%		Taylor Health Center
40	43.01%	23.12%		Student Organizations
12	12.90%	6.94%		Intramurals
29	31.18%	16.76%		Athletic Events
15	16.13%	8.67%		None of the above
93	Respondents			
173	Responses			

Q56. Was Missour	Q56. Was Missouri State's state-wide mission in Public Affairs a factor in your choice to attend Missouri State?						
Count	Percent						
2	2.15%		Absolutely, it was one of the main reasons I chose MSU.				
21	22.58%		While not one of the main reasons, it was important to me.				
70	75.27%		Not really, I was coming to Missouri State anyway.				
93	Respondents						

Q57. How satisfied	d are you with your decision	ion to transfer to	Missouri State University?
Count	Percent		
65	69.89%		Very satisfied
24	25.81%		Moderately satisfied
3	3.23%		Neither satisfied nor dissatisfied
1	1.08%		Moderately dissatisfied
0	0.00%		Very dissatisfied
93	Respondents		

rated by Talli B	1 .INE I EVAIGATIO	111				
Q58. Please indic	Q58. Please indicate your level of agreement with the following statement: I feel connected at Missouri State University.					
Count	Percent					
21	22.58%		Strongly agree			
32	34.41%		Moderately agree			
35	37.63%		Neither agree nor disagree			
4	4.30%		Moderately disagree			
1	1.08%		Strongly disagree			
93	Respondents					

Q59. What	are things Missou	ri State could have done to strengthen or further strengthen your connection to Missouri State?
Coun	•	
61	65.59%	Nothing, I feel they have done a good job.
15	16.13%	Nothing, I'm not interested in developing a stronger connection to MSU.
17	7 18.28%	Other (please specify)
	Count	Percent
	1	5.88% as a commuter student i always feel like this at every campus
	1	5.88% figure my financial aid
	1	5.88% Help me get my financial aid figured out
	1	5.88% I just have to find my place
	1	5.88% I think I just need some time to get use to it.
	1	5.88% I would have appreciated more support for adult transfer students. MSU appears to be more oriented to younger students.
	1	5.88% I'm not sure yet, still very new
	1	5.88% Info for nontraditional students
	1	5.88% making sure that there are easy accessible scholarships that are easy to apply for
	1	5.88% More scholarship options.
	1	5.88% MSU could've promoted the Social Sciences more (Anthropology, Political Science, etc); after all, they are an integral part of "public affairs".
	1	5.88% Provide more information about clubs and other student organizations
	1	5.88% provide more information on the 'Maroon Madness' organization
	1	5.88% undecided
	1	5.88% Unsure
	1	5.88% worked with me closer not as a number
93	Respondents	

Coun	t Percent		
48	100.00%		
	Count	Percent	
	1	2.08%	Adviser was really nice, she helped me with everything I needed. MSU all around helped me with whatever I needed.
	1	2.08%	Advisors and admissions made the transition so easy.
	1	2.08%	Any time I called with a problem or a concern, my problem was adressed imediately and very friendly.
	1	2.08%	Besides my original advisor (for my specific major, not my presently assigned advisor) I've found every employee to be extremely helpful, informative and pleasant, knowing that any would go the extra mile to help me and truly answer my questions. Everyone is upbeat and friendly and a truly appreciate that and always have a good experience.

DУ	TaliPDF.NET	Evaluation	<u> </u>	
	1	2.08%		Dixie was very good about following up and making suggestions when I was unable to get my adviser to respond to my requests for a meeting so I could register.
	1	2.08%		During the process while trying to get accepted everybody I spoke too in the administration office and head of social work and education was very helpful and understood my circumstances and worked with me to get admitted.
	1	2.08%		Everyone I have talked to throughout the process was very helpful and took the time to make sure I fully understood everything.
	1	2.08%		Everyone was very helpful and friendly
	1	2.08%		Everything was great
	1	2.08%		Everything went smoothly
	1	2.08%		I enjoyed Transfermation and getting a t-shirt.
	1	2.08%		I feel that Hillary Mayes did a fantastic job explaining how my credits from OTC would transfer and her advice on registering was absolutely invaluable. I worked with her for two years before transferring and she has helped me so much with my transfer that I probably would have ended up going to Oklahoma if it weren't for her help.
	1	2.08%		I liked my advisor and my classes I have now. It was all worth it, thanks!
	1	2.08%		I met with 2 advisors from the psychology department. The 2nd one was very helpful in explaining what I needed to take for my psyc degree and pre OT requirements.
	1	2.08%		I was a participant of OTC's disability support program. During the tranfer process, even though it was not very clear who to contact to make the proper errangements, once Ifound the Learning Diagnostic Clinic, the process was smooth. I was able to receive the accomidations that I needed within minutes. IT has been an absolute pleasure working with that office.
	1	2.08%		It was all mostly easy to understand with a few hiccups that were quickly dealt with.
	1	2.08%		It was fairly easy.
	1	2.08%		It was very easy unlike OTC where I had to jump through hoops and wait for responses for weeks on end.
	1	2.08%		It was very easy. I did everything very early and recieved emails on my status as my credits were being transferred.
	1	2.08%		It went pretty well, there was some complications with the online transfer orientation, also there was a typo with one of my classes transferring over but we got it fixed. Over all it was a good experience.
	1	2.08%		Kathy Davis is awesome!
	1	2.08%		Lots of positives. My admissions advisor was awesome and helped me a lot.
	1	2.08%		Most people I have talked to were very friendly and understanding, especially the lady at the front desk in the Admissions Office (I think her name was Beth).
	1	2.08%		my adviser was really nice, and Dr. Williams cut me some slack, so that was pretty cool too.
	1	2.08%		My adviser, Joshua Porter, was very helpful and he responded to my emails and messages very quickly.
	1	2.08%		My advisor made me feel welcome and explained things really well!
	1	2.08%		My advisor was a huge help. At OTC they don't sit down and discuss what classes you should take so that was really helpful.
	1	2.08%		My advisor was extremely helpful in scheduling my classes all the way to explain things that were going on at campus. Very knowledgable
	1	2.08%		My Advisor was great. The ladies at the Financial Aid office were great. The girl that took my ID pic was great.
	1	2.08%		My advisor was the best help I have received my entire college career. The guidance and direction was amazing and OTC could learn from MSU and offer the instead of having students aimlessly take classes that are pointless.
	1	2.08%		My advisor was very helpful. I walked away from my meeting very satisfied that I knew exactly what I was doing. Not only did she set me up with my Bachelors information, she set me up on track for the accelerated Master's program.
	1	2.08%		My transfer was very easy and smooth.
	1	2.08%		N/a
	1	2.08%		N/A

1 2.08% None  1 2.08% People are very friendly and always willing to help point you in the right direction with violasses are and how to get involved.  1 2.08% quick and easy help with financial aid issues	vhere
classes are and how to get involved.	vhere
1 2.08% quick and easy help with financial aid issues	
1 2.08% Staff was very polite and helpful, I could tell that they cared.	
1 2.08% Stephanie Mernic, one of the education advisors, was really nice and helpful. She took the stress out of transfering and scheduling for fall semester. She's awesome!!!	all of
1 2.08% The advisor I spoke with at the COBA School was the most helpful person with my tra process.	nsfer
1 2.08% The advisors I talked with were awesome!	
1 2.08% The people in carrington hall and the student center was very helpful in learn about the school and what need to be done	)
1 2.08% The Veteran's Services helped me out alot and answered all my questions.	
1 2.08% They were really helpful in telling me what classes I needed to take	
When I was deciding on a major, I was able to set up an appointment with the head of department in political science. First, I was somewhat surprised how easy this was appointment was to obtain. Secondly, head of the department was a really nice guy will was straightforward with me and very informative. I felt much more confident in my knowledge of my major and future at Missouri State after having this appointment.	
1 2.08% Willingness of my adviser to assist me in understanding the registration process, and to me get into the classes that are important to get started with in my major.	o help
1 2.08% Yea it was pretty simple. Most things were pretty self explanatory.	
1 2.08% Yes, some of the people in the Financial Aid office are very nice. There is a lady there named either Ellen or Helen who was very accommodating to me on the phone.	
48 Respondents	

Count	Percent		
40	100.00%		
	Count	Percent	
	1	2.50%	A few of the people I spoke with seemed like they were in to big of a hurry to listen to wh was going on and just passed me off to someone else.
	1	2.50%	All of my experiences have been very positive to this date.
	1	2.50%	Finding financial aid and scholarships
	1	2.50%	Finding out which lot to park in was extremely difficult
	1	2.50%	Getting audited for fasfa
	1	2.50%	Getting my consortium form sent to OTC from MSU.
	1	2.50%	I am unclear on the parking pass situation and what the colors mean. All the good spots blue but I don't see how to get a blue pass. Website says commuter students are yellow.
	1	2.50%	I attempted to find out which activities might be more geared to students with a lot of commitments outside of school, but no one seemed to be able to advise me on any.
	1	2.50%	I feel like the people at Finical Aide office wasn't much help in person. I felt like I wasted drive and my time seeing them in person. It seem I got more of an answer emailing them instead. I felt the lady behind the counter wasn't much help at all.
	1	2.50%	I found the online information about how my credits with the education department to be disappointing. I do not feel it was done very well at all.
	1	2.50%	I just don't like how I paid for a parking permit but an actual parking space is not guarant
	1	2.50%	I missed my first class because I drove around for 20 minutes trying to find a parking sporand then saw that the class moved to another room that I couldn't find.
	1	2.50%	I still have a frustration with not being able to get ahold of anyone in the Financial Aid department.
	1	2.50%	I would have liked to meet my advisors and worked out a great efficient schedule. However, conflict of schedules prevented it.

Talipur.Net Evaluation	11		
1 2.50%		It is hard to get a quick response back and i would often received different answers from different representatives	
1 2.50%		It was very difficult to get in touch with the Music Department, I never got to talk to the person I needed to get an audition, but I at least got to sign up for classes with an Academic adviser.	
1 2.50%		It would be helpful if there were someone whose job it was to check in with transfer students during the process to make sure they are understanding and finding everything okay. It was a lot of work to try and figure out all the specifics of this school and was really frustrating. If I did not know people who have gone to MSU who helped me, I feel like I would be a lot more upset about my decision to transfer.	
1 2.50%		Its much bigger than the previous schools i've been to, but i think it just takes some getting used to.	
1 2.50%		Its the 3rd day of classes, I have called and also went to financial office and still no award package is offered, all my paperwork was in in time and I was told I would know how much I was going to recieve by start of classes by staff and still do not know I have never seen this before and do not know if I will attend next semister.	
1 2.50%		Lack of direction	
1 2.50%		MORE PARKING FOR THE COMMUTERS	
1 2.50%		My adivser I feel did understand me and did not explain anything about the course, he just place me in class that he feel was right and the times	
1 2.50%		My advisor didn't help me register for classes very well. I was just given a piece of paper and had to do it on my own. I would have liked if I would have had help with scheduling all of my classes until I graduate.	
1 2.50%		My advisor for my major was extremely unhelpful and at times rude. She never kept any of our appointments nor even remembered my name. I understand what it means to have a busy schedule, but she was at times simply unresponsive/ not understanding and generally unhelpful. I did all the work of registering on my own without any direction from her other then "don't take that class because you will probable fail it" which I found very insulting. I will not state her name but have recently found through fellow classmates from my major that I am not the only one who has had trouble with her "advising."	
1 2.50%		My advisor wasn't as helpful as I was hoping she would be.	
1 2.50%		My first advisor was not helpful at all. Seemed like a waste of time. I called back to get a transfer override and was lucky to talk to someone who could help figure out what I needed for pre OT.	
4 10.00%		N/A	
1 2.50%		none	
1 2.50%		Not getting enough aid to pay for school	
1 2.50%		Online reregistration could be more user friendly.	
1 2.50%		parking is horrible	
1 2.50%		Parking is terrible. There are not enough spaces. The other night I spent over an hour trying to find a parking place.	
1 2.50%		The financial aid dept. Is terrible about giving information! I've gad to search high And low on my own to get things done!	
1 2.50%		The only thing I got frustrated with was that my transfer orientation wasn't working which caused me to schedule really late.	
1 2.50%		There were a couple of issues that put blocks on my enrollment and financial aid process that I was informed of when I went to take care of smaller issues.	
1 2.50%		Unable to choose all night classes	
1 2.50%		When I spoke to the registration person about changing my major to music education she said no problem, but did not inform me of the audition process. I found out about the auditions days before I had to perform and it was very stressful. My adviser didn't respond to my requests for a meeting for several weeks so when I was finally able to register many of the classes I needed were full. Also the communication from the music department has been spotty. While I have received some communications I have been left off of others. This resulted in a lot of unnecessary confusion and frustration my first week.	
40 Respondents			

Q62. Do you have any suggestions for how we could have served you better? In responding, please consider whether you received services or information from other colleges that you would have liked to receive from Missouri State but did not.

Count	Percent			
11	11.83%		Yes (plea	ise explain)
	Count	Percent		
	1	9.09%		Build another parking garage
	1	9.09%		Get more people on staff at Financial Aid department
	1	9.09%		Have a better way to understand the class and how to schelude
	1	9.09%		I know many of the issues I experienced were because very few Music Ed undergrads transfer in. However, this is clearly happening more often so maybe making sure the registration people and advisers are aware of the circumstances of transferring in to the Music Department.
	1	9.09%		I would have lied for my advisor to hand me scholarship applications when I met with her and explain each of them to me.
	1	9.09%		I would have liked for someone to 'check up' with me at least once a month over the summer to make sure I understood the transfer process and was doing okay. A simple email would have been ideal.
	1	9.09%		MORE PARKING FOR THE COMMUTERS
	1	9.09%		more parking spaces
	1	9.09%		More parking.
	1	9.09%		More scholarship options. Would love if you had the option of a masters in occupational therapy.
	1	9.09%		Originally registering for classes was a bit difficult, I would have really liked to have done it in person with someone but I understand that would be a very high workload for the advisors. I just would have liked to recieve a little more direction for registration especially considering the sudden requirement changes to my major.
82	88.17%		No	
93	Respondents			

Q63. In which age	range do you fall?	
Count	Percent	
0	0.00%	17 or under
5	5.38%	18 - 19
41	44.09%	20 - 21
19	20.43%	22 - 24
15	16.13%	25 - 29
13	13.98%	30 or over
93	Respondents	

O64 With whi	ich race or ethnicity do y	ou identify? (Check all that	annly)
			арріу)
Count	Respondent %	Response %	
3	3.23%	3.06%	American Indian or Alaskan Native
0	0.00%	0.00%	Asian
3	3.23%	3.06%	Black or African American
1	1.08%	1.02%	Hispanic or Latino
1	1.08%	1.02%	Native Hawaiian or Other Pacific Islander
89	95.70%	90.82%	White or Caucasian
1	1.08%	1.02%	Other (please specify)
	Count Percent		
	1 100.00%	Half Cau	ucasian/half Filipino
93	Respondents		
98	Responses		

